35th ANNUAL REPORT

2014 - 2015



SHREYANS INDUSTRIES LIMITED

INSPIRING US



LATE SH. D.K. OSWAL (1940 - 2007)

We live by your values. Honesty, Generosity, Compassion and Selflessness.

BOARD OF DIRECTORS

SH. RAJNEESH OSWAL, CHAIRMAN AND MANAGING DIRECTOR (DIN 00002668) SH. VISHAL OSWAL, VICE CHAIRMAN AND MANAGING DIRECTOR (DIN 00002678) SH. KUNAL OSWAL, WHOLE TIME DIRECTOR (DIN 00004184) SH. ANIL KUMAR, EXECUTIVE DIRECTOR AND C.E.O. (DIN 00009928) SH. A.K CHAKRABORTY, INDEPENDENT DIRECTOR (DIN 00133604) SH. M.L. GUPTA, INDEPENDENT DIRECTOR (DIN 00272672) DR. N. J. RAO, INDEPENDENT DIRECTOR (DIN 01282945) DR. SHALINI GUPTA, ADDITIONAL DIRECTOR (INDEPENDENT) (DIN 07128078)

CHIEF FINANCIAL OFFICER MR. R. K. MAHAJAN COMPANY SECRETARY

MR. VIDESHWAR SHARMA

BANKERS

STATE BANK OF PATIALA STATE BANK OF HYDERABAD IDBI BANK LTD

STATUTORY AUDITORS

M/s. S.C. VASUDEVA & CO., NEW DELHI

REGISTRAR & TRANSFER AGENTS

M/s. SKYLINE FINANCIAL SERVICES (P) LIMITED D-153/A, 1ST FLOOR OKHLA INDUSTRIAL AREA PHASE - I

NEW DELHI - 110020

TEL: 011 26812682, 83, EMAIL: admin@sklinerta.com

REGISTERED & CORPORATE OFFICE

VILLAGE - BHOLAPUR, P.O. SAHABANA

CHANDIGARH ROAD, LUDHIANA- 141123. (PUNJAB)

CIN: L17115PB1979PLC003994,

TEL: +91-161-2685271, 2685272, 6574125 FAX: +91-161-2685270 EMAIL: atl@shreyansgroup.com, WEB: www.shreyansgroup.com

WORKS

1. SHREYANS PAPERS, AHMEDGARH, DISTT. SANGRUR (PB.)

TEL: +91-1675-240347, 240348, 240349, 661300 FAX: +91-1675-240512, EMAIL: spm@shreyansgroup.com

2. SHREE RISHABH PAPERS, VILLAGE BANAH, DISTT. S. B. S. NAGAR (PB.)

TEL: +91-1881-273627, 273628, 273629 FAX: +91-1881-273645, EMAIL: srp@shreyansgroup.com

BRANCHES

5 A-C, GOPALA TOWER,
 25, RAJENDRA PLACE, NEW DELHI-110008
 TEL: +91-11-25818258, 25818259, 25721042
 FAX: +91-11-2575-2271,
 EMAIL: sil.delhi@shreyansgroup.com

302, RAHEJA CHAMBERS, 3RD FLOOR, NARIMAN POINT, MUMBAI-400021

TEL: +91-22-22851025, 22851708

FAX: +91-22-2284-2825,

EMAIL: sil.mumbai@shreyansgroup.com

CONTENTS

NOTICE	7
DIRECTOR'S REPORT	11
REPORT ON CORPORATE GOVERNANCE	29
INDEPENDENT AUDITOR'S REPORT	40
BALANCE SHEET	43
STATEMENT OF PROFIT & LOSS	44
CASH FLOW STATEMENT	45
NOTES FORMING PART OF FINANCIAL	
STATEMENTS AND SIGNIFICANT ACCOUNTING	į
DOI ICIES	16



NOTICE

Notice is hereby given that the 35th Annual General Meeting of the members of the Company will be held on Wednesday the 12th August, 2015 at 11.00 A.M. at the Registered Office of the Company at Village Bholapur, P.O. Sahabana, Chandigarh Road, Ludhiana 141 123 to transact the following business.

AS AN ORDINARY BUSINESS

- To consider and adopt the Audited Financial Statements of the Company for the financial year ended 31st March, 2015 and the Reports of the Board of Directors and the Auditors thereon.
- 2. To declare dividend, if any, for the Financial Year 2014-15.
- 3. To appoint a Director in place of Sh. Rajneesh Oswal (DIN: 00002668), who retires by rotation and being eligible offers himself for re-appointment.
- 4. Ratification of the appointment of Statutory Auditors.

TO CONSIDER AND, IF THOUGHT FIT, TO PASS THE FOLLOWING RESOLUTION AS AN ORDINARY RESOLUTION:

"Resolved that the consent of the Company be and is hereby accorded to the ratification of the appointment of M/s. S. C. Vasudeva & Co., Chartered Accountants, who were appointed to hold office from the conclusion of 34th Annual General Meeting until the conclusion of the 37th Annual General Meeting, as an Statutory Auditors of the Company, on remuneration to be fixed by the Board of Directors of the Company, based on the recommendation of the Audit Committee."

AS SPECIAL BUSINESS

ITEM NO.5

APPOINTMENT OF DR. SHALINI GUPTA AS AN INDEPENDENT DIRECTOR

TO CONSIDER AND IF THOUGHT FIT, TO PASS THE FOLLOWING RESOLUTION AS AN ORDINARY RESOLUTION:

"Resolved that pursuant to the provisions of Section 149, 152, 160 and other applicable provisions of the Companies Act, 2013 and the rules made there under read with schedule IV to the said Act, the consent of the company be and is hereby accorded to appoint Dr. Shalini Gupta (DIN- 07128078) who was appointed as an Additional Director (Independent) on the Board of the Company w.e.f. 20th March, 2015 and whose term expires at this Annual General Meeting of the company and in respect of whom the Company has received a notice in writing from a Member under Section 160 of the Act proposing her candidature for the office of Director of the Company, as an Independent Director to hold office from 12th August, 2015 to 11th August, 2020, not liable to retire by rotation."

ITEM NO. 6

TO ACCEPT DEPOSITS FROM MEMBERS OF THE COMPANY TO CONSIDER AND IF THOUGHT FIT, TO PASS THE FOLLOWING RESOLUTION AS AN ORDINARY RESOLUTION:

"Resolved that pursuant to section 73(2) of the Companies Act, 2013 and rules made there under and other applicable provisions, if any, the consent of the Company be and is hereby accorded to accept deposits from members of the Company within the prescribed limits."

"Resolved further that the Board of Directors of the Company be and is hereby authorized to do all acts and take all such steps as may be necessary, proper or expedient to give effect to this resolution."

NOTES:

- 1. A MEMBER ENTITLED TO ATTEND AND VOTE AT THE ANNUAL GENERAL MEETING IS ENTITLED TO APPOINT A PROXY TO ATTEND AND VOTE INSTEAD OF HIMSELF/HERSELF AND THE PROXY NEED NOT BE A MEMBER OF THE COMPANY.
- 2. PROXIES IN ORDER TO BE EFFECTIVE, MUST BE LODGED AT THE REGISTERED OFFICE OF THE COMPANY, NOT LESS THAN 48 HOURS BEFORE THE COMMENCEMENT OF THE MEETING.
- 3. Members/proxies are requested to bring their copy of Annual Report to the Meeting and bring in duly filled attendance slips enclosed herewith to attend the meeting. Shareholders/ Proxy holders are requested to produce at the entrance, duly filled and signed attendance slips for admission to the Meeting Hall.

Corporate members are required to send a certified copy of the Board Resolution to the Company, pursuant to Section 113 of the Companies Act, 2013, authorizing their representative to attend and vote at the AGM.

- 4. The explanatory statement pursuant to Section 102 of the Companies Act, 2013 with respect to the Special Business set out in the Notice is annexed herewith.
- 5. The Register of Members and Share Transfer books of the Company shall remain closed from Thursday 6th August, 2015 to Wednesday 12th August, 2015 (both days inclusive), for the purpose of Annual General Meeting of the Company and payment of dividend, if any, for both physical and electronic segments.
- 6. Subject to the provisions of the Companies Act, 2013, dividend as recommended by the Board of Directors, if declared at the meeting, will be paid within a period of 30 days from the date of declaration, to those members whose name appear on the Register of Members as on 5th August, 2015.
- 7. Members desirous of obtaining any information concerning the accounts and operations of the Company are requested to address their question in writing to the Company, so as to reach the registered office of the Company at least 10 days before the date of the meeting so that information required may be made available at the time of the Meeting.
- 8. Copies of the Annual Report are being sent by electronic mode only to those members whose email addresses are registered with the company/depository participants(s) for communication purposes unless any members has requested for hard copy of the same. For members who have not registered their email addresses, physical copies of the Annual Report 2015 are being sent by the permitted mode.
- 9. Members are requested to:
- 1. Quote their folio number/Client ID & DP-ID in all correspondence with the company.
- 2. Notify immediately to the company any change in their address/ $\,$ mandate, if any.
- 3. Register their e-Mail id with the company or its Registrar or their depository participant to enable the company to send the notices and other reports through email.



- 10. Shares of the Company are available for De-Materialization under ISIN- INE231C01019. Members who have not opted for De-Materialization are requested to do so in their own interest.
- 11. Please note that the meeting is for members or their proxies only. Please avoid being accompanied by non-members and children.
- 12. An remote e-voting facility for the members shall also be provided in terms of Section 108 of the Companies Act, 2013 and rules made there under and clause 35B of the Listing Agreement. The facility for voting through ballot paper shall also be made available at the meeting and members attending the meeting who have not already cast their vote by remote e-voting shall be able to excercise the right at the meeting. The members who have cast their vote by remote e-voting prior to the meeting may also attend the meeting but shall not be entitled to cast their vote again.

The instructions for shareholders voting electronically are as under-

- (i) The remote e-voting period begins on Aug 08, 2015 (09.00 A.M.) and ends on Aug 11, 2015 (5.00 P.M.). During this period shareholders' of the Company, holding shares either in physical form or in dematerialized form, as on the cut-off date (record date) Wednesday, Aug 05, 2015, may cast their vote electronically. The e-voting module shall be disabled by CDSL for voting thereafter.
 - Any person, who acquires shares of the Company and becomes a shareholder of the Company after dispatch of the Notice of AGM and holds shares as of the cut-off date i.e. Wednesday, Aug 05, 2015, may obtain the login ID and password by sending a request at cs@shreyansgroup.com.
- (ii) The shareholders should log on to the e-voting website www.evotingindia.com during the voting period
- (iii) Click on "Shareholders" tab.
- (iv) Now Enter your User ID
 - a. For CDSL: 16 digits beneficiary ID,
 - b. For NSDL: 8 Character DP ID followed by 8 Digits Client ID,
 - c. Members holding shares in Physical Form should enter Folio Number registered with the Company.
- (v) Next enter the Image Verification as displayed and Click on Login.
- (vi) If you are holding shares in demat form and had logged on to www.evotingindia.com and voted on an earlier voting of any company, then your existing password is to be used.
- (vii) If you are holding shares in physical form or first time user in case holding shares in demat form, follow the steps given below:

	For Members holding shares in Demat Form and Physical Form
PAN	Enter your 10 digit alpha-numeric PAN issued by Income Tax Department (Applicable for both demat shareholders as well as physical shareholders)
	Members who have not updated their PAN with the Company/Depository Participant are requested to use the first two letters of their name and the 8 digits of the sequence number* in the PAN field.

	For Members holding shares in Demat Form and Physical Form
	In case the sequence number is less than 8 digits enter the applicable number of 0's before the number after the first two characters of the name in CAPITAL letters. Eg. If your name is Ramesh Kumar with sequence number 1 then enter RA00000001 in the PAN field.
	Please enter the DOB or Dividend Bank Details in order to login.
DOB	Enter the Date of Birth as recorded in your demat account or in the company records for the said demat account or Folio in dd/mm/yyyy format.
Dividend Bank Details	Enter the Dividend Bank details as recorded in your demat account or in the Company records for the said demat account or Folio.
Details	If the details are not recorded with the depository or company please enter the Member ID / Folio no. in the Dividend Bank details field.

*sequence number shall be as per separate sheet attached with the Annual Report.

- (viii) After entering these details appropriately, click on "SUBMIT" tab
- (ix) Members holding shares in physical form will then directly reach the Company selection screen. However, members holding shares in demat form will now reach 'Password Creation' menu wherein they are required to mandatorily enter their login password in the new password field. Kindly note that this password is to be also used by the demat holders for voting for resolutions of any other company on which they are eligible to vote, provided that company opts for e-voting through CDSL platform. It is strongly recommended not to share your password with any other person and take utmost care to keep your password confidential.

ELECTRONIC VOTING PARTICULARS

EVSN (E-voting Sequence Number)	USER ID (16 Digit Demat Account/ Folio No. of members holding shares in physical mode)	PASSWORD (as per point (vi) to (ix) of e-voting instructions)
150622001		

- (x) For Members holding shares in physical form, the details can be used only for e-voting on the resolutions contained in this Notice.
- (xi) Click on the EVSN for the <Shreyans Industries Limited> on which you choose to vote
- (xii) On the voting page, you will see "RESOLUTION DESCRIPTION" and against the same the option "YES/NO" for voting. Select the option YES or NO as desired. The option YES implies that you assent to the Resolution and option NO implies that you dissent to the Resolution.
- (xiii) Click on the "RESOLUTIONS FILE LINK" if you wish to view the entire Resolution details.



35th Annual Report

SHREYANS INDUSTRIES LIMITED

- (xiv) After selecting the resolution you have decided to vote on, click on "SUBMIT". A confirmation box will be displayed. If you wish to confirm your vote, click on "OK", else to change your vote, click on "CANCEL" and accordingly modify your vote.
- (xv) Once you "CONFIRM" your vote on the resolution, you will not be allowed to modify your vote.
- (xvi) You can also take out print of the voting done by you by clicking on "Click here to print" option on the Voting page.
- (xvii) If Demat account holder has forgotten the same password then Enter the User ID and the image verification code and click on Forgot Password & enter the details as prompted by the system.
- (xviii) Note for Institutional Shareholders

Institutional shareholders (i.e. other than Individuals, HUF, NRI etc.) are required to log on to www.evotingindia.com and register themselves as Corporates.

A scanned copy of the Registration Form bearing the stamp and sign of the entity should be emailed to helpdesk.evoting@cdslindia.com.

After receiving the login details they have to create a user who would be able to link the account(s) which they wish to vote on.

The list of accounts should be mailed to helpdesk.evoting@cdslindia.com and on approval of the accounts they would be able to cast their vote.

A scanned copy of the Board Resolution and Power of Attorney (POA) which they have issued in favour of the Custodian, if any, should be uploaded in PDF format in the system for the scrutinizer to verify the same.

In case you have any queries or issues regarding e-voting, you may refer the Frequently Asked Questions ("FAQs") and e-voting manual available at www.evotingindia.com under help section or write an email to helpdesk.evoting@cdslindia.com.

- 13. M/s P.S. Bathla & Associates, Company Secretaries in practice, Ludhiana have been appointed as the Scrutinizer to scrutinize the e-voting process in a fair and transparent manner (including the ballot forms). The Scrutinizer shall within a period of two working days from the conclusion of e-voting period, unblock the votes in presence of at least two witnesses not in employment of the Company and make a report of the votes cast in favour or against, if any, forthwith to the Chairman of the Company.
- 14. The Results shall be declared within two working days from the conclusion of the AGM. The results declared alongwith the Scrutinizer's report shall be placed on the Company's website www.shreyansgroup.com and on the website of CDSL and communicated to the Stock Exchanges.

By order of the Board For Shreyans Industries Limited Sd/-

> Videshwar Sharma Company Secretary ACS 17201

Reg. Office: Village: Bholapur, AC P.O. Sahabana, Chandigarh Road, Ludhiana 141 123

CIN: L17115PB1979PLC003994

Tel.: +91-161-2685271, 2685272, 6574125

Fax: +91-161-2685270

Dated: May 20, 2015

Email:atl@shreyansgroup.com Website: www.shreyansgroup.com ANNEXURE TO THE NOTICE

EXPLANATORY STATEMENT PURSUANT TO SECTION 102
OF THE COMPANIES ACT, 2013, FORMING PART OF THE
NOTICE OF ANNUAL GENERAL MEETING

ITEM NO.5

In terms of second proviso to Section 149(1) of the Companies Act, 2013 and Clause 49 of the Listing Agreement, listed/prescribed class of companies shall have at least one Woman Director.

Dr. Shalini Gupta (DIN- 07128078) has been appointed as an Additional Director (Independent) w.e.f. 20th March, 2015 on the Board of the Company, who shall hold office up to the date of 35th Annual General Meeting of the Company.

The Board, in its meeting held on 20th May, 2015, has considered and recommended the appointment of Dr. Shalini Gupta (DIN: 07128078) as an Independent Director (Woman Director) of the Company for the approval of the shareholders.

The company has received a notice under Section 160 of the Act proposing her candidature for the office of the Director of the Company, along with the requisite deposit.

In the opinion of the Board, Dr. Shalini Gupta fulfills the conditions for her appointment as an Independent Director as specified in the Act and the Listing Agreement. The Board also opined that she possess appropriate skills, experience and knowledge as required for occupying the position of an Independent Director.

The Board has also received declaration from Dr. Shalini Gupta that she meets the Criteria of Independence as prescribed under section 149(6) read with Schedule IV of the Companies Act, 2013 and Clause 49 of the Listing Agreement.

The Board recommends the appointment of Dr. Shalini Gupta (DIN: 07128078) as an Independent Director, to hold office from 12th August, 2015 to 11th August, 2020, not liable to retire by

NOTICE OF INTEREST

None of the Executive Directors/Key Managerial Personnel of the Company / their relatives, except Dr. Shalini Gupta (DIN: 07128078) herself, are in any way concerned or interested in the said resolution.

ITEM NO. 6

Keeping in view the high interest rates charged by banks for working capital borrowings, the Board of Directors proposed to accept deposits from members in terms of provisions of Companies Act, 2013. This would keep a check on finance cost of the Company as there is interest cost differential of about 2% between deposits and bank borrowings. So your directors recommend this resolution in the interest of the Company.

NOTICE OF INTEREST

None of the Directors/Key Managerial Personnel of the Company / their relatives are in any way concerned or interested in the said resolution



ANNEXURE TO ITEM NOS. 3 AND 5 OF THE NOTICE

Details of Directors seeking re-appointment/appointment at the forthcoming Annual General Meeting (in pursuance of Clause 49 of the Listing Agreement)

Name of the Director	Sh. Rajneesh Oswal	Dr. Shalini Gupta
DIN	00002668	07128078
Date of Birth	27.06.1966	17.04.1971
Date of Appointment on the Board	30.06.1989	20.03.2015
Expertise in specific functional areas	Business Management	Management- Education
Qualification	MBA	Ph.D, MBA
Directorship of other public limited companies	Adinath Textiles Limited	Adinath Textiles Limited Shreyans Financial & Capital Services Limited
Memberships of Committees of other public limited companies (mandatory committees only)	Stakeholder's Relationship Committee (Adinath Textiles Limited)	Audit Committee (Shreyans Financial & Capital Services Limited)
No. of Shares held in the Company	6250	NIL

By order of the Board For Shreyans Industries Limited Sd/-Videshwar Sharma Company Secretary ACS 17201

Dated : May 20, 2015

Reg. Office: Village: Bholapur, P.O. Sahabana,

Chandigarh Road, Ludhiana 141 123 CIN: L17115PB1979PLC003994

Tel.: +91-161-2685271, 2685272, 6574125

Fax: +91-161-2685270

Email:atl@shreyansgroup.com Website: www.shreyansgroup.com

DIRECTORS' REPORT

Dear Members.

Your Directors are pleased to present the 35th Annual Report on the business and operations of the Company along with audited statements of accounts for the year ended 31st March 2015.

Financial Results		(₹ In Iac)
PARTICULARS	2014-15	2013-14
Total Revenues	37349.01	40317.34
Profit before interest & depreciation	2790.31	3756.50
Less: Financial Expenses	698.59	631.81
Gross Profit	2091.72	3124.69
Less: depreciation	720.66	935.81
Net profit before tax	1371.06	2188.88
Provision for taxation	159.55	722.24
Deferred taxes	231.91	202.78
Taxes for earlier year	[-] 0.03	[-] 0.22
Net profit after tax	979.63	1264.08

CORPORATE REVIEW

The prices of Paper remained under pressure during the year under review. Among other reasons, signing of Free Trade Agreement [FTA] with ASEAN countries permitting import of paper at nil custom duty resulted in cheaper imports, especially in the market near the ports, affecting the overall sentiments in the industry. Also during the year short shutdowns were taken in both the divisions of the Company for up-gradation purposes, which resulted in lower production. This resulted in more than 7% fall in total revenues from ₹403.17 crores to ₹373.49 crores. It was due to fall in production. PBIDT of Company stood at ₹27.90 crores against ₹37.56 crores of last year. Net profit after tax at ₹9.80 crores were almost 20% lower as compared to ₹12.64 crores of last year. Prices of various inputs remain range bound during the year. Other expenses were also under control. Cheaper imports remain a cause of concern in the current year also. However, your Directors do hope that with continuous efforts put in by the employees of the Company and innovative steps being undertaken by the Management, Company should continue to show satisfactory results in the vears to come.

PERFORMANCE REVIEW

SHREYANS PAPERS

SHREE RISHABH PAPERS

As mentioned above, a shutdown was taken in this unit for upgradation of the Press and Dryer section. Production in this division was lower at 28555 MTs against 34088 MTs of last year due to above mentioned shutdown and also changes in product-mix to lower grammage due to market conditions, showing almost 16% decline. Revenues of the unit at ₹145.06 crores

FINANCIAL REVIEW

SHARE CAPITAL

The paid up Equity Share Capital as on March 31, 2015 was ₹13.82 crores. During the year under review, the Company has neither issued any shares nor granted stock options and nor sweat equity.

FINANCE

Fresh long term debt for $\mathfrak{T}5.14$ crores was raised during the year. However, existing term debts to the extent of $\mathfrak{T}4.29$ crores were repaid. The company continues to focus on judicious management of its working capital. Receivables, inventories and other working capital parameters were kept under strict check through continuous monitoring.

PARTICULARS OF LOANS, GUARANTEES OR INVESTMENTS

Details of Loans, Guarantees and Investments covered under the provisions of Section 186 of the Companies Act, 2013 are given in the notes to the Financial Statements.

RESERVES

The Company donot propose to carry any amount to any reserves.

DIVIDEND

Your Directors recommend a dividend of ₹1.20 per share [i.e. 12%] for the financial year ended 31st March 2015 (previous year 12%). The dividend, if approved by the shareholders, will be paid to all the equity shareholders whose names appear in the Register of Members as on 5th August, 2015. The proposed dividend will cost the Company ₹2.00 crores, inclusive of all taxes

DEPOSITS

(₹ in Crore)

PARTICULARS	From Public	From Directors
(a) accepted during the year;	2.12	0.25
(b) remained unpaid or unclaimed as at the end of the year;		
(c) whether there has been any default in repayment of deposits or payment of interest thereon during the year and if so, number of such cases and the total amount involved- (i) at the beginning of the year;		
(ii) maximum during the year; (iii) at the end of the year;		
(d) The details of deposits which are not in compliance with the requirements of Chapter V of the Companies Act, 2013.		

At the end of the year, fixed deposits from the public and Directors were outstanding to the tune of \$3.25 crore and \$0.52 crore respectively. There were no overdue deposits as on



31st March 2015. The company has accepted deposits from the members falling within the ambit of Section 73 of the Companies Act, 2013 and The Companies [Acceptance of Deposits] Rules, 2014. The company shall repay the deposits accepted before the commencement of the Companies Act 2013, as and when due, as per rule 19 and pursuant to provisions of sub section [2] of section 76 of the Act.

FUTURE PLANS/PROSPECTS

Your company believes in keeping up with latest technologies and is also committed to meet various environmental standards, which are being made most stringent on continuous basis. Pulp mill at Shreyans Papers division is under complete revamp. State-of-art Oxygen Delignification System is also being installed to improve quality of paper and also environmental performance. Heated calender is being installed on the paper machine to improve surface quality of paper. It was mentioned in last year's report that company plans to add equipment for producing surface sized paper, however, due to some operational problems; this could not be done during previous year. We expect that this equipment will also be commissioned during the current year. Total capex plan for these projects is approx. ₹31.00 crores. Necessary financial arrangements have already been tied up. Company proposes to raise additional term loan of ₹20.00 crores from its bankers. which has already been sanctioned. Orders for major equipments have been placed with reputed suppliers and it is expected that all these projects will be commissioned during the current year, resulting in further improvement in the operations of the Company.

NUMBER OF MEETINGS HELD

The details of Board and Committee Meetings are given in the Corporate Governance Report.

DIRECTORS

Shri Rajneesh Oswal, Chairman and Managing Director of the Company, liable to retire by rotation at the forthcoming Annual General Meeting under clause 86 (1) of Article of Association of the Company and being eligible, offer himself for reappointment.

Dr. [Mrs.] Shalini Gupta has been appointed as additional director with effect from 20th March 2015 and she shall hold office till the date of forthcoming Annual General Meeting wherein she is proposed to be appointed as regular director not liable for retirement by rotation.

All Independent Directors have given declarations that they meet the criteria of Independence as laid down under Section 149(6) of the Companies Act, 2013 and Clause 49 of the Listing Agreement.

BOARD EVALUATION

Pursuant to provisions of the Companies Act, 2013 and Clause 49 of the listing agreement, the Board has carried out an annual performance evaluation of its own performance and the performance of the individual Directors as well as the evaluation of the working of its committees. The manner in which the evaluation was carried out has been explained in the Corporate Governance.

KEY MANAGERIAL PERSONNEL

Sh. Rakesh Kumar Mahajan was appointed as Chief Financial Officer of the Company w.e.f. 21st May, 2014

The following employees were designated as Whole-time Key Managerial Personnel by the Board of Directors during the year under review:

- Sh. Anil Kumar, Executive Director & CEO
- · Sh. Rakesh Kumar Mahajan, Chief Financial Officer
- Mr. Videshwar Sharma, Company Secretary

REMUNERATION POLICY

The Board has, on the recommendation of the Nomination and Remuneration Committee, framed a policy for selection and appointment of Directors, Key Managerial Personnel, Senior Management and their Remuneration. The said policy have been uploaded on the website of the Company. The Key provisions of Nomination and Remuneration policy are appended as an **Annexure I** to the Board's report.

AUDIT COMMITTEE

The company has duly constituted Audit Committee, the scope of which is quite comprehensive and is in conformity with the provisions of the Companies Act, 2013 and revised Clause 49 of the listing Agreement. The composition of the Audit Committee is given in Corporate Governance Report.

All the recommendations of the Audit Committee were accepted by the Board.

DETAILS OF ESTABLISHMENT OF VIGIL MECHANISM/ WHISTLE BLOWER POLICY

The Company has adopted the Whistle Blower Policy/Vigil mechanism for directors and employees to report concerns about unethical behavior, actual or suspected fraud, or violation of the Company's Code of Conduct and Ethics. Such mechanism/policy is also uploaded on the website of the Company.

STATUTORY AUDITORS

At the Annual General Meeting held on 13th August, 2014 M/s S. C. Vasudeva & Company, New Delhi, were appointed as statutory auditors of the Company to hold office till the conclusion of the 37th Annual General Meeting. In terms of the first proviso to Section 139 of the Companies Act, 2013, the appointment of the auditors shall be placed for ratification at every Annual General Meeting. Accordingly, the appointment of M/s S.C. Vasudeva & Company, New Delhi, as statutory auditors of the Company, is placed for ratification by the shareholders. In this regard, the Company has received a certificate from the auditors to the effect that their appointment is in accordance with the provisions of Section 141 of the Companies Act, 2013.

The auditors' report on the accounts of the Company for the vear under review requires no comments.

COSTAUDIT

Cost audit for the financial year 2014-15 is not applicable to the Company as per Notification No.G.S.R.425[E] dated 30th June 2014 issued by the Ministry of Corporate Affairs, hence no cost auditor was appointed for cost audit purposes.



SECRETARIAL AUDIT

M/s P. S. Bathla & Associates, Practising Company Secretaries, Ludhiana, were appointed to conduct the secretarial audit of the Company for the financial year 2014-15, as required under Section 204 of the Companies Act, 2013 and Rules made there under. The secretarial audit report for FY 2014-15 is appended as an **Annexure II** to the Board's report.

The Secretarial auditors' report for the year under review requires no comments.

The Board has appointed M/s P. S. Bathla & Associates, Practising Company Secretaries, Ludhiana as secretarial auditor of the Company for the financial year 2015-16.

RELATED PARTY TRANSACTIONS

All Related Party transactions entered during the financial year were on arm's length basis and in the ordinary course of business. There were no materially significant related party transactions with the Company's Promoters, Directors, Management or their relatives, which could have had a potential conflict with the interests of the Company. Transactions with related parties entered by the Company in the normal course of business are periodically placed before the Audit Committee for its omnibus approval.

There were no material contract or arrangement or transactions with Related Party during the year. Thus, disclosure in form AOC-2 is not required.

The Board of Directors of the Company has, on the recommendation of the Audit Committee, adopted a policy to regulate transactions between the Company and its Related Parties, in compliance with the applicable provisions of the Companies Act, 2013, the rules there under and the Listing Agreement. This Policy was considered and approved by the Board has been uploaded on the website of the Company at http://www.shreyansgroup.com/upload/c1426228082Related Party Transaction Policy.pdf

PARTICULARS OF EMPLOYEES

The information required pursuant to Section 197 read with Rule 5 of the Companies (Appointment and Remuneration of Managerial Personnel) Rules, 2014 is appended as an **Annexure III** and forms an integral part of this report.

EXTRACT OF ANNUAL RETURN

In accordance with Section 134(3)(a) of the Companies Act, 2013, an extract of the annual return in the prescribed format is appended as an **Annexure IV** to the Board's report.

INDUSTRIAL RELATIONS

The company maintained healthy, cordial and harmonious industrial relations at all levels.

DEVELOPMENT AND IMPLEMENTATION OF A RISK MANAGEMENT POLICY

The Company has been addressing various risks through well defined risk management policy/procedures, which are in the opinion of the Board may threaten the existence of the Company.

INTERNAL FINANCIAL CONTROL SYSTEMS

The Company has laid down adequate internal financial controls with reference to financial statements. During the year such controls were tested and no material weakness in their operating effectiveness was observed.

ASSOCIATES AND SUBSIDIARIES

The Company has no Associates & Subsidiaries as on March 31, 2015. M/s. Adinath Textiles Limited was an Associate till 10th July, 2014

CORPORATE GOVERNANCE

As per Clause 49 of the Listing Agreement with the Stock Exchange, a separate Report on Corporate Governance practices followed by the Company together with a Certificate from the Practising Company Secretary, confirming compliance forms part of this report.

CONSERVATION OF ENERGY, TECHNOLOGY ABSORPTION AND FOREIGN EXCHANGE EARNINGS AND OUTGO

As required under Section 134(3)(m) of the Companies Act, 2013 read with Rule 8 of the Companies (Accounts) Rules, 2014 the particulars relating to conservation of energy, technology, absorption and foreign exchange earning and outgo is appended as an **Annexure V** to the Board's Report.

CORPORATE SOCIAL RESPONSIBILITY INITIATIVES

Your company, in collaboration with a local NGO in Ahmedgarh, has set up an Eye Hospital. Besides contributing in setting up of this hospital, financial assistance is extended on monthly basis. Eye care is provided to needy persons on subsidized rates/free of cost.

Your company is also involved with various educational institutions for providing scholarship to deserving students on recommendations of the managements of such institutions. Your company actively participates with number of NGOs for holding medical check-up camps, sports events and other social activities.

Your Company provides fire fighting services, as and when need arises, in nearby areas through its own fire tender and fire fighting staff.

Annual Report on Corporate Social Responsibility [CSR] activities is appended as an **Annexure VI**.

DETAILS OF SIGNIFICANT AND MATERIAL ORDERS PASSED BY THE REGULATORS OR COURTS OR TRIBUNALS IMPACTING THE GOING CONCERN STATUS AND COMPANY'S OPERATIONS IN FUTURE

There were no significant and material orders passed by the Regulators or Courts or Tribunals impacting the going concern status and Company's operations.

DIRECTORS' RESPONSIBILITY STATEMENT

In accordance with the provisions of Section 134(5) of the Companies Act, 2013, your Directors confirm that:

- (a) in the preparation of the annual accounts, the applicable accounting standards had been followed along with proper explanation relating to material departures;
- (b) the directors had selected such accounting policies and applied them consistently and made judgments and estimates that are reasonable and prudent so as to give a true and fair view of the state of affairs of the company at the end of the financial year and of the profit and loss of the company for that period:
- (c) the directors had taken proper and sufficient care for the maintenance of adequate accounting records in accordance with the provisions of this Act for safeguarding the assets of the company and for preventing and detecting fraud and other irregularities;
- (d) the directors had prepared the annual accounts on a going concern basis; and
- (e) the directors, in the case of a listed company, had laid down internal financial controls to be followed by the company and that such internal financial controls are adequate and were operating effectively.
- f) the directors had devised proper systems to ensure compliance with the provisions of all applicable laws and that such systems were adequate and operating effectively.



ACKNOWLEDGEMENT

Your Directors place on record their sincere appreciation for the contributions made by the employees through their dedication, hard work and commitment in achieving your Company's performance. In an increasingly competitive environment collective dedication of employees is delivering superior and sustainable shareholder value.

The Board has pleasure in recording its appreciation of the assistance, co-operation and support extended to the Company by the Govt. Authorities, Commercial Banks, Financial Institutions and Depositors.

The Board also places on record its sincere appreciation towards the Company's valued customers, vendors, shareholders and investors for their continued support to the Company

For and on Behalf of the Board

Rajneesh Oswal Chairman & Managing Director

Place: Ludhiana Date: May 20, 2015

Annexure I

NOMINATION AND REMUNERATION POLICY

The Key provisions of the Nomination and Remuneration policy are given below:

The guiding principle is that the remuneration and the other terms of employment shall be competitive in order to ensure that the Company can attract and retain competent Executives.

The Nomination and Remuneration policy for executives reflects the remuneration philosophy and principles of the Shreyans Group. When determining the remuneration policy and arrangements for Executive Directors/KMP's, the Nomination and Remuneration Committee shall consider pay and employment conditions with peers / elsewhere in the competitive market to ensure that pay structures are appropriately aligned and that levels of remuneration remain appropriate in this context.

The Committee while designing the remuneration package considers the level and composition of remuneration to be reasonable and sufficient to attract, retain and motivate the person to ensure the quality required to run the company successfully.

The Nomination and Remuneration Committee while considering a remuneration package must ensure a balanced approach reflecting short and long term performance objectives appropriate to the working of the company and its goals.

The Committee shall consider that a successful remuneration policy must ensure that any increase in the remuneration package is linked to the achievement of corporate performance targets and a strong alignment of interest with stakeholders.

The Nomination and Remuneration policy is guided by a common reward framework and set of principles and objectives as particularly envisaged under section 178 of the Companies Act 2013, inter alia principles pertaining to determining qualifications, positives attributes, integrity and independence

Remuneration packages are designed to attract high-caliber executives in a competitive market and remunerate executives

fairly and responsibly. The remuneration shall be competitive and based on the individual responsibilities and performance.

Remuneration is designed to motivate delivery of our key business strategies, create a strong performance-orientated environment and reward achievement of meaningful targets over the short- and long-term.

Executive remuneration shall be proposed by the Committee and subsequently approved by the Board of Directors. Executive remuneration is evaluated annually against performance and a benchmark of other companies, which in size and complexity are similar to Shreyans. Benchmark information is obtained from recognized compensation service consultancies/other relevant sources. In determining packages of remuneration, the Committee may consult with the Chairman/Managing Director as appropriate.

Information on the total remuneration of members of the Company's Board of Directors and KMPs shall be disclosed in the Company's Annual Report.

The Company may grant any advance salary/loan to employees of the Company at concessional/Nil interest rates as it deems fit subject to tax laws.

The Board may delegate the appointment and remuneration powers in case of Sr. Management Personnel (except KMPs and Directors) to the Chairman & Managing Director and/or Vice-Chairman & Managing Director and/or Executive Director and CEO by way of Board Resolution.

The appointment letters of all Sr. Management Personnel, KMPs and Directors shall draw reference to the fact that the appointment and remuneration is in accordance with the Nomination and Remuneration Policy of the Company.

Annexure II Form No. MR-3 SECRETARIAL ALIDIT REPORT

SECRETARIAL AUDIT REPORT FOR THE FINANCIAL YEAR ENDED 31ST MARCH. 2015

[Pursuant to section 204(1) of the Companies Act, 2013 and rule No.9 of the Companies (Appointment and Remuneration of Managerial Personnel) Rules, 2014]

Tο

The Members,

Shreyans Industries Limited

Vill. Bholapur, P. O. Sahabana

Chandigarh Road, Ludhiana-141123

I have conducted the secretarial audit of the compliance of applicable statutory provisions and the adherence to good corporate practices by Shreyans Industries Limited (hereinafter called the company). Secretarial Audit was conducted in a manner that provided me a reasonable basis for evaluating the corporate conducts/statutory compliances and expressing my opinion thereon.

Based on my verification of the books, papers, minute books, forms and returns filed and other records maintained by the company and also the information provided by the Company, its officers, agents and authorized representatives during the conduct of secretarial audit, I hereby report that in my opinion, the company has, during the audit period covering the **financial year** 1st April, 2014 to 31st March, 2015 complied with the statutory provisions listed hereunder and also that the



35th Annual Report

SHREYANS INDUSTRIES LIMITED

Company has proper Board-processes and compliance-mechanism in place to the extent, in the manner and subject to the reporting made hereinafter:

- I have examined the books, papers, minute books, forms and returns filed and other records maintained by Shreyans Industries Limited ("the Company") for the financial year ended on 31st March, 2015 according to the provisions of:
 - I. The Companies Act, 2013 (the Act) and the rules made there under;
 - II. The Securities Contracts (Regulation) Act, 1956 ('SCRA') and the rules made thereunder;
 - III. The Depositories Act, 1996 and the Regulations and Byelaws framed there under:
 - IV. Foreign Exchange Management Act, 1999 and the rules and regulations made there under to the extent of Foreign Direct Investment, Overseas Direct Investment and External Commercial Borrowings;
 - V. The following Regulations and Guidelines prescribed under the Securities and Exchange Board of India Act, 1992 ('SFBIAct'):-
 - (a) The Securities and Exchange Board of India (Substantial Acquisition of Shares and Takeovers) Regulations, 2011;
 - (b) The Securities and Exchange Board of India (Prohibition of Insider Trading) Regulations, 1992;
 - (c) The Securities and Exchange Board of India (Issue of Capital and Disclosure Requirements) Regulations, 2009;
 - (d) The Securities and Exchange Board of India (Employee Stock Option Scheme and Employee Stock Purchase Scheme) Guidelines, 1999;
 - (e) The Securities and Exchange Board of India (Issue and Listing of Debt Securities) Regulations, 2008; 1993 regarding the Companies Act and dealing with client;
 - (g) The Securities and Exchange Board of India (Delisting of Equity Shares) Regulations, 2009; and
 - (h) The Securities and Exchange Board of India (Buyback of Securities) Regulations, 1998;

VI Factories Act, 1948, Industrial Dispute Act, 1947, The Payment of Wages Act, 1936, The Minimum Wages Act, 1948, Employees State Insurance Act, 1948, The Employees Provident Fund & Miscellaneous Provisions Act, 1952, Payment of Bonus Act, 1965, The Payment of Gratuity Act, 1972, The Contract Labour (Regulation and Abolition) Act, 1970, The Maternity Benefit Act, 1961, The Child Labour (Prohibition & Regulation) Act, 1986, The Industrial Employment (Standing Orders) Act, 1946, The Employees Compensation Act, 1923, The Apprentices Act, 1961, Equal Remuneration Act, 1976, The Employment Exchange (Compulsory Notification of Vacancies) Act, 1956, The Environment (Protection) Act, 1986, The Hazardous Wastes (Management, Handling & Transboundary Movement) Rules, 2008, The Water (Prevention & Control of Pollution) Act, 1974, The Air (Prevention & Control of Pollution) Act, 1981.

I have also examined compliance with the applicable clauses of the following:

 Secretarial Standards issued by The Institute of Company Secretaries of India. (ii) The Listing Agreements entered into by the Company with Bombay Stock Exchange and National Stock Exchange Limited.

During the period under review the Company has complied with the provisions of the Act, Rules, Regulations, Guidelines, Standards, etc. mentioned above.

2. I further report that

The Board of Directors of the Company is duly constituted with proper balance of Executive Directors, Non- Executive Directors and Independent Directors. The changes in the composition of the Board of Directors that took place during the period under review were carried out in compliance with the provisions of the Act.

Adequate notice is given to all directors to schedule the Board Meetings, agenda and detailed notes on agenda were sent at least seven days in advance, and a system exists for seeking and obtaining further information and clarifications on the agenda items before the meeting and for meaningful participation at the meeting.

Majority Decision is carried through while the dissenting member's views are captured and recorded as part of minutes.

I further report that based on the information received and records maintained there are adequate systems and processes in the Company commensurate with the size and operations of the Company to monitor and ensure compliance with applicable laws, rules, regulations and guidelines.

For P S Bathla & Associates Company Secretary

Parminder Singh Bathla

 Place
 : Ludhiana
 FCS No. 4391

 Dated
 : May 20, 2015
 C.P No. 2585

To,

The Members, Shreyans Industries Limited Vill. Bholapur, P.O. Sahabana Chandigarh Road, Ludhiana-141123

My report of even date is to be read along with this letter.

- Maintenance of Secretarial record is the responsibility of the management of the Company. My responsibility is to express as opinion on these secretarial records based on myaudit
- 2. I have followed the audit practices and process as were appropriate to obtain reasonable assurance about the correctness of the contents of the Secretarial records. The verification was done on test basis to ensure that correct facts are reflected in secretarial records. I believe that the processes and practices, I followed, provide a reasonable basis for my opinion.
- 3. I have not verified the correctness and appropriateness of financial records and Books of Accounts of the Company.



35th Annual Report

SHREYANS INDUSTRIES LIMITED

- Where ever required, I have obtained the Management representation about the Compliance of laws, rules and regulations and happening of events etc.
- The Compliance of the provisions of Corporate and other applicable laws, Rules, Regulations, standards is the responsibility of management. My examination was limited to the verification of procedure on test basis.
- 6. The Secretarial Audit report is neither an assurance as to the future viability of the Company nor of the efficacy or

effectiveness with which the management has conducted the affairs of the Company.

For P S Bathla & Associates Company Secretary

Parminder Singh Bathla

 Place
 : Ludhiana
 FCS No. 4391

 Dated
 : May 20, 2015
 C.P No. 2585

Annexure III

The information required pursuant to Section 197 read with Rule 5 (1) and (2) of Chapter XIII, Companies (Appointment and Remuneration of Managerial Personnel) Rules, 2014, is furnished hereunder:

1 (i)

Name of the Director/KMP and Designation	Remuneration in Fiscal 2015 ₹ in lacs	% Increase in remuneration from previous year	Ratio of Remuneration to MRE*	Comparison of the remuneration of the KMP against the Performance of the Company	
				% of Net Profits	% of Turnover
Sh Rajneesh Oswal (Chairman and Managing Director)	119.08	17.48	83:1	8.69	0.32
Sh Vishal Oswal (Vice Chairman and Managing Director)	119.00	17.48	83:1	8.68	0.32
Sh Kunal Oswal (Whole Time Director)	17.20	2.38	12:1	1.25	0.05
Sh Anil Kumar (Executive Director & CEO)	102.53	8.39	71:1	7.48	0.27
Sh R K Mahajan (Chief Financial Officer)	10.50	6.17	7:1	0.77	0.03
Sh Videshwar Sharma (Company Secretary)	7.83	19.36	5:1	0.57	0.02

Note: For this purpose, sitting fees paid to the Directors have not been considered as remuneration.

- *MRE-Median Remuneration of Employee based on annualized salary
- (ii) The median remuneration of employees of the Company during the financial year was ₹ 1.44 lac p.a;
- (iii) In the financial year, there was an increase of 4.34 % in the median remuneration of employees;
- (iv) There were 1332 permanent employees on the rolls of the Company as on March 31, 2015;
- (v) Relationship between average increase in remuneration and Company performance:- The following factors are considered while giving increase in the remuneration:
- (a) Financial performance of the Company,
- $(b)\,Comparison\,with\,peer\,companies, and$
- (c) Industry benchmarking and consideration towards cost of living adjustment/inflation.
- (vi) Comparison of the remuneration of the Key Managerial Personnel(s) against the performance of the Company:- For the financial year 2014-15 Key Managerial Personnel were paid 27.44 % and 1.01 % of the net profit and turnover respectively of the Company. Note: The Central Government approval(s) has been taken as the Managerial remuneration exceeds the ceiling provided under the Companies Act, 1956/2013 (as applicable)
- (vii) (a) Variation in market capitalisation of the Company: The market capitalisation as on March 31, 2015 was ₹ 4852.58 lac (₹ 3304.18 lac as on March 31, 2014);
- $\textbf{(b) Price Earnings ratio of the Company was } 4.95\,as\,at\,March\,31,2015\,and\,was\,2.61\,as\,at\,March\,31,2014;\\$
- (c) Percent increase or decrease in the market quotations of the shares of the Company as compared to the rate at which the Company came out with the last public offer in the year:-There has not been any public offer by the Company in last year.
- $(viii) Average\ percentile\ increase\ made\ in\ the\ salaries\ of\ employees\ other\ than\ the\ managerial\ personnel\ in\ the\ last\ financial\ year\ i.e.$ $2014-15\ was\ 7.42\%\ whereas\ the\ percentile\ increase\ in\ the\ managerial\ remuneration\ for\ the\ same\ financial\ year\ was\ 13.81\%;$
- (ix) The key parameters for the variable component of remuneration availed by the Executive Director and CEO is based on his performance and Company's performance



- (x) The ratio of the remuneration of the highest paid director to that of the employees who are not directors but receive remuneration in excess of the highest paid director during the year:- Not applicable; and
- (xi) It is hereby affirmed that the remuneration paid is as per the Remuneration Policy for Directors, Key Managerial Personnel, Senior Management Personnel and other employees.
- 2 (i) Employed throughout the year and were in receipt of remuneration at the rate of not less than ₹ 60 lac per annum.

Name of Employee	Designation of the employee	Remune- ration received* ₹ in lac	Qualifi- cations	Experience (No. of Years)	Date of Commence- ment of employment	Age (years)	The last employment held by such employee before joining the Company	The percentage of equity shares held by the employee in the Company
Sh Rajneesh Oswal	Chairman Managing Director	119.08	MBA	25	30-06- 1989	49	Executive Director, Adinath Textiles Limited	0.05%
Sh Vishal Oswal	Vice Chairman Managing Director	119.00	B.Com	21	31-07- 1999	43		
Sh Anil Kumar	Executive Director & CEO	102.53	MBA BSc (Engg)	42	30-08- 1988	65	General Manager Vardhman Group, Ludhiana	0.01%

(ii) Employed for a part of the financial year and separated, were in receipt of remuneration at the rate of not less than ₹ 5 lac per month.. Nil

Annexure IV FORM NO. MGT 9 EXTRACT OF ANNUAL RETURN

As on financial year ended on 31.03.2015 Pursuant to Section 92 (3) of the Companies Act, 2013 and rule 12(1) of the Company (Management & Administration) Rules, 2014

I. REGISTRATION & OTHER DETAILS:

1	CIN	L17115PB1979PLC003994
2	Registration Date	11/06/1979
3	Name of the Company	SHREYANS INDUSTRIES LIMITED
4	Category/Sub-category of the Company	Company having share capital
5	Address of the Registered office & contact details	Village Bholapur, P.O. Sahabana, Chandigarh Road, Ludhiana 141 123. Tel.: 161-2685271, 2685272, 6574125 Email: atl@shreyansgroup.com Web: www.shreyansgroup.com
6	Whether listed company	Yes
7	Name, Address & contact details of the Registrar & Transfer Agent, if any.	Skyline Financial Services Private Limited, D-153 A, 1st Floor, Okhla Industrial Area, Phase- I, New Delhi-110 020. Tel.: 011 26812682, 83 & 011 41044923 Email: info@skylinerta.com Web: www.skylinerta.com

II. PRINCIPAL BUSINESS ACTIVITIES OF THE COMPANY

(All the business activities contributing 10 % or more of the total turnover of the company shall be stated)

S. No.	Name and Description of main products / services	NIC Code of the Product/service	% to total turnover of the company	
1	Writing and Printing Paper	17093	91.60	
2	Soda Ash	2010	8.40	

III.PARTICULARS OF HOLDING, SUBSIDIARY AND ASSOCIATE COMPANIES

S. No	Name & Address of the Company	CIN/GLN	Holding/ Subsidiary/ Associate	% of shares held	Applicable Section
	The Co	mpany has no ho	lding, subsidiary and as	sociate company.	

IV. SHARE HOLDING PATTERN (Equity Share Capital Breakup as percentage of Total Equity)

A) Category-wise Share Holding									
Category of Shareholders	No. of S	Shares he year [As c	ld at the b on 31-Mar	eginning ch-2014]			d at the e		% Change during
	Demat	Physical	Total	% of Total Shares	Demat	Physical	Total	% of Total Shares	the year
A. Promoters									
(1) Indian									
a) Individual / HUF	37551	13850	51401	0.37	37551	13850	51401	0.37	
b) Central Govt									
c) State Govt(s)									
d) Bodies Corp.	6078686	207400	6286086	45.47	6284036	2050	6286086	45.47	
e) Banks / FI									
f) Relatives of Individual Promoters	204200		204200	1.48	204200		204200	1.48	
Sub Total (A) (1):	6320437	221250	6541687	47.32	6525787	15900	6541687	47.32	
(2) Foreign									
a) NRIs- Individuals									
b) Other- Individuals									
c) Bodies Corporate									
d) Banks / FI									
e) Any Other									
Sub Total (A) (2)									
Total Shareholding of Promoter(A)= (A)(1)+(A)(1)	6320437	221250	6541687	47.32	6525787	15900	6541687	47.32	

Category of Shareholders			ld at the b on 31-Mar			Shares hel r [As on 3			% Change during
	Demat	Physical	Total	% of Total Shares	Demat	Physical	Total	% of Total Shares	the year
B. Public Shareholding									
1. Institutions									
a) Mutual Funds		3800	3800	0.03		4250	4250	0.03	
b) Banks / FI	1550		1550	0.01	1550		1550	0.01	
c) Central Govt									
d) State Govt(s)									
e) Venture Capital Funds									
f) Insurance Companies									
g) Flls									
h) Foreign Venture Capital Funds									
i) Others (specify)									
Sub-total (B)(1) :-	1550	3800	5350	0.04	1550	4250	5800	0.04	
2. Non- Institutions									
a) Bodies Corp.	501751	2070110	2571861	18.60	554940	2070060	2625000	18.99	0.39
b) Individuals									
i) Individual shareholders holding nominal share capital upto ₹ 1 lac	745147	926584	1671731	12.09	748224	907234	1655458	11.97	-0.12
ii) Individual shareholders holding nominal share capital in excess of ₹ 1 lac	2563872		2563872	18.55	2557104		2557104	18.49	-0.06
c) Others (specify)									
Non Resident Indians	162188	61400	223588	1.62	160194	60500	220694	1.60	-0.02
Clearing Members / Trusts	1350		1350	0.01	823		823	0.01	
HUF	245011	100	245111	1.77	217879	105	217984	1.58	-0.19
Sub-total (B)(2) :-	4219319	3058194	7277513	52.64	4239164	3037899	7277063	52.64	
Total Public Shareholding (B)=(B)(1) + (B)(2)	4220869	3061994	7282863	52.68	4240714	3042149	7282863	52.68	
C. Shares held by Custodian for GDRs & ADRs									
Grand Total(A+B+C)	10541306	3283244	13824550	100.00	10766501	3058049	13824550	100.00	

B) Shareholding of Promoters

SN	Shareholder's Name	No. of Shares held at the beginning of the year [As on 31-March-2014]			No. of Sh year [% Change in share-		
		No. of Shares	% of total Shares of the company	%of Shares Pledged / encumbered to total shares	No. of Shares	% of total Shares of the company	%of Shares Pledged / encumbered to total shares	holding during the year
1	Sh. D. K. Oswal	31301	0.23		31301	0.23		
2	Sh. Rajneesh Oswal	6250	0.05		6250	0.05		
3	D. K. Oswal HUF	13850	0.10		13850	0.10		
4	Mrs. Nirmal K. Oswal	58950	0.43		58950	0.43		
5	Mrs. Priti Oswal	60000	0.43		60000	0.43		



SN	Shareholder's Name			he beginning March-2014]		No. of Shares held at the end of the year [As on 31-March-2015]		
		No. of Shares	% of total Shares of the company	%of Shares Pledged / encumbered to total shares	No. of Shares	% of total Shares of the company	%of Shares Pledged / encumbered to total shares	holding during the year
6	Mr. Kunal Oswal	85250	0.62		85250	0.62		
7	Jagvallabh Parasnath Capital Investment (P) Ltd.	912751	6.60		912751	6.60		
8	Adeep Investment Company	738245	5.34		738245	5.34		
9	Ojasvi Investment & Mercantile Company	752700	5.44		752700	5.44		
10	Levina Investment & Mercantile Company	782150	5.66		782150	5.66		
11	Virat Investment & Mercantile Comnpany	595050	4.30		595050	4.30		
12	Achin Investment & Mercantile Company	717150	5.19		717150	5.19		
13	Noble Share Trading (P) Ltd.	486000	3.52		486000	3.52		
14	Limelite Consultants (P) Ltd.	489640	3.54		489640	3.54		
15	Sulzer Investments (P) Ltd.	489000	3.54		489000	3.54		
16	Shreyans Financial & Capital Services Ltd.	323400	2.34		323400	2.34		
	TOTAL	6541687	47.32		6541687	47.32		

C) Change in Promoters' Shareholding (please specify, if there is no change)

SN	Particulars		eld at the beginning on 31-March-2014]	No. of Shares held at the end of the year [As on 31-March-2015]			
		No. of Shares	% of total Shares of the company	No. of Shares	% of total Shares of the company		
	At the beginning of the year	No change during the year					
	Date wise Increase/Decrease in Promoters Shareholding during the year specifying the reasons for increase /decrease (e.g. allotment /transfer / bonus/ sweat equity etc.):	No change during the year					
	At the end of the year	No change during the year					

D) Shareholding Pattern of top ten Shareholders: (Other than Directors, Promoters and Holders of GDRs and ADRs):

SN	For Each of the Top 10 Shareholders		eld at the beginning on 31-March-2014]	No. of Shares he year [As on 3	% Change in share- holding		
		No. of Shares	% of total Shares of the company	No. of Shares	% of total Shares of the company	during the year	
1	Mood Dealers Pvt. Ltd.	2060000	14.90	2060000	14.90		
2	Lalit Gupta	376400	2.72	376400	2.72		
3	Pat Financial Consultants Pvt. Ltd.	219554	1.59	246753	1.78	0.19	
4	Nilima Upendra Mehta	211912	1.53	211912	1.53		
5	Amit ShantiLal Motla	168116	1.22	166954	1.21	-0.01	
6	Bharat JayantiLal Patel	156855	1.13	156855	1.13		



SN	For Each of the Top 10 Shareholders		eld at the beginning on 31-March-2014]	No. of Shares he year [As on 3	% Change in share- holding	
		No. of Shares	% of total Shares of the company	No. of Shares	% of total Shares of the company	during the year
7	Bhavna Amit Motla	142272	1.03	142272	1.03	
8	Jyoti S. Nanavati	117660	0.85	117660	0.85	
9	Ketan Babulal Shah	104739	0.76	104739	0.76	
10	Sangeetha S	20230	0.15	142360	1.03	0.88

E) Shareholding of Directors and Key Managerial Personnel:

SN	Shareholding of each Directors and each Key Managerial Personnel		at the beginning e year		Shareholding the year
		No. of Shares	% of total Shares of the company	No. of Shares	% of total Shares of the company
	Directors				
1	Sh. Rajneesh Oswal				
	At the beginnig of the year	6250	0.05	6250	0.05
	Date wise Increase/Decrease in Promoters Shareholding during the year specifying the reasons for increase /decrease (e.g. allotment/transfer / bonus/ sweat equity etc.):				
	At the end of the year	6250	0.05	6250	0.05
2	Sh. Vishal Oswal				
	At the beginnig of the year	NIL		NIL	
	Date wise Increase/Decrease in Promoters Shareholding during the year specifying the reasons for increase/decrease (e.g. allotment/ transfer / bonus/ sweat equity etc.):				
	At the end of the year	NIL		NIL	
3	Sh. Kunal Oswal				
	At the beginnig of the year	85250	0.62	85250	0.62
	Date wise Increase/Decrease in Promoters Shareholding during the year specifying the reasons for increase /decrease (e.g. allotment/transfer / bonus/ sweat equity etc.):				
	At the end of the year	85250	0.62	85250	0.62
4	Sh. Anil Kumar				
	At the beginnig of the year	1000	0.01	1000	0.01
	Date wise Increase / Decrease in Promoters Shareholding during the year specifying the reasons for increase /decrease (e.g. allotment/ transfer / bonus/ sweat equity etc.):				
	At the end of the year	1000	0.01	1000	0.01
5	Sh. A. K. Chakraborty				
	At the beginnig of the year	NIL		NIL	
	Date wise Increase/Decrease in Promoters Shareholding during the year specifying the reasons for increase /decrease (e.g. allotment/ transfer / bonus/ sweat equity etc.):				



35th Annual Report

- SHREYANS INDUSTRIES LIMITED -

SN	Shareholding of each Directors and each Key Managerial Personnel		at the beginning e year	l	Shareholding the year
	, ,	No. of Shares	% of total Shares of the company	No. of Shares	% of total Shares of the company
	At the end of the year	NIL		NIL	
6	Sh. M. L. Gupta				
	At the beginnig of the year	NIL		NIL	
	Date wise Increase/Decrease in Promoters Shareholding during the year specifying the reasons for increase /decrease (e.g. allotment/transfer / bonus/ sweat equity etc.):				
	At the end of the year	NIL		NIL	
7	Dr. N. J. Rao				
	At the beginnig of the year	NIL		NIL	
	Date wise Increase/Decrease in Promoters Shareholding during the year specifying the reasons for increase /decrease (e.g. allotment/ transfer / bonus/ sweat equity etc.):				
	At the end of the year	NIL		NIL	
8	Dr. Shalini Gupta				
	At the beginnig of the year	NIL		NIL	
	Date wise Increase/Decrease in Promoters Shareholding during the year specifying the reasons for increase /decrease (e.g. allotment/ transfer / bonus/ sweat equity etc.):				
	At the end of the year	NIL		NIL	
Ke	y Managerial Personnel				
1	Mr. Videshwar Sharma (Company Secretary)				
	At the beginnig of the year	NIL		NIL	
	Date wise Increase/Decrease in Promoters Shareholding during the year specifying the reasons for increase /decrease (e.g. allotment/ transfer / bonus/ sweat equity etc.):				
	At the end of the year	NIL		NIL	
2	Mr. R. K. Mahajan (CFO)				
	At the beginnig of the year	NIL		NIL	
	Date wise Increase/Decrease in Promoters Shareholding during the year specifying the reasons for increase /decrease (e.g. allotment/transfer / bonus/ sweat equity etc.):				
	At the end of the year	NIL		NIL	

V. INDEBTEDNESS -Indebtedness of the Company including interest outstanding/accrued but not due for payment. (₹ in lac)

	Secured Loans excluding deposits Term Loans	Secured Loans Working Capital	Unsecured Loans	Deposits	Total Indebtedness
Indebtedness at the beginning of the financial year					
i) Principal Amount	1033.77	2578.02	656.69	421.32	4689.80
ii) Interest due but not paid		1.08			1.08
iii) Interest accrued but not due				22.90	22.90



	Secured Loans excluding deposits Term Loans	Secured Loans Working Capital	Unsecured Loans	Deposits	Total Indebtedness
Total (i+ii+iii)	1033.77	2579.10	656.69	444.22	4713.78
Change in Indebtedness during the financial year*					
Addition*	514.22		316.42	236.78	1067.42
Reduction	-428.57	-39.82	-656.69	-279.63	-1404.71
Net Change	85.65	-39.82	-340.27	-42.85	-337.29
Indebtedness at the end of the financial year					
i) Principal Amount	1119.42	2537.47	316.42	377.02	4350.33
ii) Interest due but not paid		1.57			1.57
iii) Interest accrued but not due		0.24		24.35	24.59
Total (i+ii+iii)	1119.42	2539.28	316.42	401.37	4376.49

VI. REMUNERATION OF DIRECTORS AND KEY MANAGERIAL PERSONNEL-

A. Remuneration to Managing Director, Whole-time Directors and/or Manager:

(₹ in lac)

	• • •		_			,
SN.	Doubles of Doubles and in		Name	of MD/WTD / N	lanager	
SN.	Particulars of Remuneration	Sh Rajneesh Oswal	Sh Vishal Oswal	Sh Anil Kumar	Sh Kunal Oswal	Total Amount
1	Gross salary					
	(a) Salary as per provisions contained in section 17(1) of the Income-tax Act, 1961	117.60	117.60	100.90	16.80	352.90
	(b) Value of perquisites u/s 17(2) Income-tax Act, 1961	1.48	1.41	1.63	0.40	4.91
	(c) Profits in lieu of salary under section 17(3) Income- tax Act, 1961					
2	Stock Option					
3	Sweat Equity					
4	Commission - as % of profit - others, specify					
5	Others, please specify					
	Total (A)	119.08	119.01	102.53	17.20	357.81
	Ceiling as per the Act	₹ 145.10 lac being 10% of Net Profit of the Company calculated as per Section 198 of the Companies Act, 2013. The Central Government approval(s) has been taken as the Managerial remuneration exceeds the ceiling provided under the Companies Act. 1956/2013 (as applicable)				

B. Remuneration to other directors

(₹ in lac)

SN.	Particulars of Remuneration	Name of Directors						
SIN.	Particulars of Remuneration	Sh. A. K. Chakraborty	Sh. M. L. Gupta	Dr. N. J. Rao	Total Amount			
1	Independent Directors							
	Fee for attending board committee meetings	0.75	0.70	0.20	1.65			
	Commission	Nil	Nil	Nil	Nil			
	Others, please specify	NII	NII	NII	NII			
	Total (1)	0.75	0.70	0.20	1.65			
	Other Non-Executive Directors							
	Fee for attending board committee meetings							

35th Annual Report

— SHREYANS INDUSTRIES LIMITED :

(₹ in lac

CNI	Particulars of Remuneration	Name of Directors					
SN.	Particulars of Remuneration	Sh. A. K. Chakraborty	Sh. M. L. Gupta	Dr. N. J. Rao	Total Amount		
	Commission						
2	Others, please specify						
	Total (2)						
	Total (B)=(1+2)	0.75	0.70	0.20	1.65		
	Total Managerial Remuneration (A+B)				359.46		
	Overall Ceiling as per the Act	₹ 159.61 lacs being 11% of Net Profit of the Company calculated as per Section 198 of the Companies Act, 2013. The Central Government approval(s) has been taken as the Managerial remuneration exceeds the ceiling provided under the Companies Act, 1956/2013 (as applicable)					

C. REMUNERATION TO KEY MANAGERIAL PERSONNEL OTHER THAN MD/MANAGER/WTD

(₹ in lac)

				, ,			
C.	Double of Double of the control of t	Key Managerial Personnel					
SN.	Particulars of Remuneration	CFO : Sh Rakesh Mahajan	CS : Sh Videshwar Sharma	Total			
1	Gross salary						
	(a) Salary as per provisions contained in section 17(1) of the Income-tax Act, 1961	10.50	7.83	18.33			
	(b) Value of perquisites u/s 17(2) Incometax Act, 1961						
	(c) Profits in lieu of salary under section 17(3) Income-tax Act, 1961						
	Stock Option						
2	Sweat Equity						
3	Commission						
4	- as % of profit						
	others, specify						
5	Others, please specify						
	Total	10.50	7.83	18.33			

VII. PENALTIES / PUNISHMENT/ COMPOUNDING OF OFFENCES:

Туре	Section of the Companies Act	Brief Description	Details of Penalty / Punishment/ Compounding fees imposed	Authority [RD / NCLT/ COURT]	Appeal made, if any (give Details)
A. COMPANY					
Penalty					
Punishment					
Compounding					
B. DIRECTORS					
Penalty			NIL		
Punishment			\\\\\\\\\\\\\\\\\\\\\\\\\\\\\\\\\\\\\\		
Compounding					
C. OTHER OFFICERS IN DEFAULT					
Penalty					
Punishment					
Compounding					

Annexure V

INFORMATION UNDER SECTION 134 (3) (m) OF THE COMPANIES ACT, 2013 READ WITH COMPANIES (ACCOUNTS) RULES, 2014 AND FORMING PART OF THE REPORT OF THE BOARD OF DIRECTORS CONSERVATION OF ENERGY

Energy Conservation is an ongoing process in the Company. The Company continued its efforts to improve energy usage efficiencies and increase the share of renewable energy. Various key performance indicators like specific energy (energy consumed per unit of production), specific energy costs and renewable energy contributions were continuously tracked to monitor alignment with the Company's overall sustainability approach.

(i) Steps taken or impact on conservation of energy:

- a. Improvement in energy usage efficiency in lighting systems by installation of more efficient lighting solutions such as Light Emitting Diodes.
- b. Retrofitting and replacement of motors, pumps, fans, air compressors, vacuum and air conditioning systems with higher energy efficiency equipment.
- c. Installation of variable frequency drives to optimise energy consumption.
- d. Reduction in line losses from steam pipelines by optimising the network.
- e. Implementation of waste heat recovery in boilers to improve efficiency.
- f. Optimisation of compressed air systems to minimise losses and reduce energy consumption.

(ii) Steps taken for utilising alternate sources of energy:

- a. Generation of biogas from waste to meet process heating requirements.
- b. The Company is exploring potential of using alternate source of energy, which may be considered for implementation in future
- (iii) Capital investment on energy conservation equipment during the year: ₹21.70 lac

B) TECHNOLOGYABSORPTION

Your company is keeping a close eye on the new product development in paper and upgradation of technology in existing products. Upgradation and automation in various areas of plant and machinery is continuously carried out.

(i) Efforts made towards technology absorption:

- a. Commissioning of state-of-art Head Box at Paper Machine at Unit Shreyans Papers.
- b. Installation of Chlorine washer at Unit Shreyans Papers.
- c. Upgradation of the Press and dryer section at Unit Shree Rishabh Papers.

ii) Benefits derived:

- a. Improved Paper quality.
- b. Improved productivity and process control.
- iii) In case of imported technology (imported during the last three years reckoned from the beginning of the financial year):

Sr. No.	a. Details of Technology	b. Year of Import
1	Head Box	2014-15
2	Online quality control system	2013-14

- c. whether the technology has been fully absorbed: Yes
- $d. \ \ if not fully absorbed, areas where absorption has not taken place, and the reasons thereof-N.A$

iv) Expenditure incurred on Research and Development

[a] Capital 23.21
[b] Recurring 154.94
[c] Total 178.15

C. FOREIGN EXCHANGE EARNING AND OUTGO

Details of expenditure in foreign exchange are given in Notes 45 (a & b) and earnings in foreign exchange are given in Note 45 (c) of Notes to Financial Statements.

Annexure VI

Corporate Social Responsibility (CSR)

[Pursuant to clause (o) of sub-section (3) of section 134 of the Act and Rule 9 of the Companies (Corporate Social Responsibility) Rules, 2014]

1. Abrief outline of the Company's CSR policy, including overview of projects or programs proposed to be undertaken and a reference to the web-link to the CSR policy and projects or programs.

CSR Policy is stated herein below:

Weblink: http://shreyansgroup.com/upload/c1426228101Corporate_Social_Responsibility_Policy.pdf

2. The Composition of the CSR Committee.

a) Sh. Rajneesh Oswal, Chairman & Managing Director
 b) Sh. Vishal Oswal, Vice-Chairman & Managing Director
 c) Sh. Anil Kumar, Executive Director & CEO
 d) Sh. A. K. Chakraborty, Independent Director

3. Average net profit of the company for last three financial years (₹ in lac)

Particulars	31.03.2014	31.03.2013	31.03.2012	Average
Net Profit	2188.88	1141.13	375.68	1235.23

4. Prescribed CSR Expenditure (two per cent of the amount as in item 3 above)

The Company is required to spend ₹24.70 lac towards CSR.

- 5. Details of CSR spent during the financial year.
 - (a) Total amount spent for the financial year; ₹ 20.03 lac
 - (b) Amount unspent, if any; ₹4.67 lac
 - (c) Manner in which the amount spent during the the financial year.

S		Sector in which the Project is covered	Projects or programs (1) Local area or other (2) Specify the State and district where projects or programs was undertaken	Amount outlay (budget) project or programs wise	Amount spent on the projects or programs Sub-heads: (1) Direct expenditure on projects or programs (2) Overheads	Cumulative expenditure upto to the reporting period	Amount spent : Direct or through implementing agency*
					₹in	lac	
1	Promoting education, eradicating poverty, hunger and malnutrition, especially in rural areas, empowering women economically, supplementing primary education and participating in rural capacity building programmes and such other initiatives	Literacy	Ahmedgarh, Ropar, Ludhiana (Punjab)	10.00	9.48	9.48	*
2	Promoting preventive healthcare, sanitation, family welfare, community hospitals and rural development programmes especially in rural areas.	Health Care	Ahmedgarh, (Punjab)	12.50	7.41	7.41	*

S. No.	CSR project or activity identified	Sector in which the Project is covered	Projects or programs (1) Local area or other (2) Specify the State and district where projects or programs was undertaken	Amount outlay (budget) project or programs wise	Amount spent on the projects or programs Sub-heads: (1) Direct expenditure on projects or programs (2) Overheads	Cumulative expenditure upto to the reporting period	Amount spent : Direct or through implementing agency*
					₹in	lac	
3	Contribute towards improvement in standard of Environment, protection of flora and fauna, animal welfare, agro forestry, conservation of natural resources and maintaining quality of soil, air and water.	Live Stock	Ahmedgarh, Ludhiana (Punjab)	1.00	1.11	1.11	*
4	Contribute towards training to promote cultural & rural sports, nationally recognized sports, Paralympics and Olympics sports	Sports	Ahmedgarh, (Punjab)	0.50	0.43	0.43	*
5	Contribute towards development of infrastructure of village's schools, health care centers and hospitals Total	Community Welfare	Ahmedgarh, (Punjab)	1.50	1.60	1.60	*
	Total			25.00	20.03	20.03	

* Details of the Implementing Agencies :

- 1. Darshan Kumar Oswal Public Charitable Trust, Ludhiana
- 2. Friends Of Tribals Society
- 3. SOS Children Villages of India
- 4. Victoria Public School, Ahmedgarh
- 5. Sewa Bharti Regd Ahmegarh
- 6. Dayanand Adarsh Vidyala, Ahmedgarh
- 7. Hindi Sahitya Parishad,
- 8. Lions Club Greater Ahmedgarh
- 9. Sh Sh 1008 Swami Rameshwar Giri Charitable Hospital, Ahmedgarh
- 10 Palampur Rotary Eye Foundation
- 11 Social Welfare Organization Regd, Ahmedgarh,
- 12 Tera Panth Yuvak Parishad Ahmedgarh,
- 13 Mahavir Dal Shree Sanatan Dharam Parcharak Sabha, Ahmedgarh,
- 14 Shree Radhey Krishna Gau Dham Trust Regd, Ludhiana
- 15 Shree Gaushala Committee, Ahmedgarh
- 16 R.S.Friends Club Ahmedgarh
- 17 Malwa Sports Kabaddi Club, Ahmedgarh
- 18 Shaheed Bhagat Singh Sports Club, Ahmedgarh

6. In case the Company has failed to spend the two per cent of the average net profit of the last three financial years or any part thereof, the company shall provide the reasons for not spending the amount in its Board report.

The CSR Committee plans to procure and provide the medical equipments to Hospital "Sh Sh 1008 Swami Rameshwar Giri Charitable Hospital, Ahmedgarh" for conducting eye checkup's and operations. The estimated cost of said equipments is around ₹ 12 lac. The Hospital authorities are in process of finalizing the required equipments, the expenditure for which shall be incurred in the next year as and when the same is finalized by Hospital Authorities.

7. The CSR Committee do hereby undertakes that the implementation and monitoring of CSR Policy, is in compliance with CSR objectives and Policy of the Company.

(Sd/-)
RAJNEESH OSWAL
CHAIRMAN & MANAGING DIRECTOR
(CHAIRMAN-CSR COMMITTEE)

(Sd/-)
ANIL KUMAR
EXECUTIVE DIRECTOR & CEO



MANAGEMENT DISCUSSIONS AND ANALYSIS

Your Company is a public limited Company established in 1979 to manufacture Writing and Printing Paper with a capacity of 10,000 MTs per annum. The mill is located at Ahmedgarh, District Sangrur [Punjab]. In 1994, your Company purchased the paper division of M/s Zenith Limited situated at village Banah, District S.B.S. Nagar in Punjab. After certain modifications in both the paper divisions, the combined present capacity for manufacture of Writing and Printing Paper stands at 78.000 MTs per annum.

India ranks 15th among the paper producing countries in the world. Paper industry in India is highly fragmented. There are over 700 mills spread across the country, capacity ranging from 5 TPD to over 1200 TPD. Total installed capacity is estimated at 12 million tones with production of about 11.00 million tones. The products are broadly classified as [1] Newsprint, [2] Writing and Printing Paper, and [3] Industrial and specialty papers. Your Company produces Writing and Printing Paper.

Based on usage of raw material, Paper Mills are divided into three categories namely, wood-based, agro-based and waste paper based [recycled fiber]. Your Company uses agro waste raw materials, viz. wheat straw, sarkanda as the primary raw materials.

Writing and Printing Paper accounts for about 35%, Newsprint 20% and Industrial and specialty papers 45%. The per capita consumption of paper is about 12 Kg. against the world average of 50 Kg. and Asian average of 40 Kg.

With the continuous growth of economy and improvement in literacy rate and standard of living, the demand for paper and paper products is growing at an annual average rate of 5-6%. The demand growth in the next three years is likely to be the same in Writing and Printing Paper. However, there could be some pressure on consumption of this variety of paper due to increasing emphasis on e-governance and motivation towards "Digital India". Your company is keeping a close watch on the developments to take corrective actions, if found necessary. Raw materials availability and strict environment regulations are the major entry barriers for the industry.

INTERNAL CONTROL SYSTEMS AND THEIR ADEQUACY

The Company has well defined internal control system. The Company takes abundant care to design, review and monitor the working of internal control system. Internal Audit in the organization is an independent appraisal activity and it measures the efficiency, adequacy and effectiveness of other controls in the organization. All significant issues are brought to the attention of the Audit Committee of the Board.

HUMAN RESOURCE DEVELOPMENT AND INDUSTRIAL RELATIONS

The human resources development function of the Company is guided by a strong set of values and policies. Your company strives to provide the best work environment with ample opportunities to grow and explore. Your company maintains a work environment that is free from any harassment.

Company enjoys excellent relationship with its personnel and considers them as an essential part of the organization.

Development and well being of people working for the Company has been a corner stone of management policy. This is reflected through very low employees' turnover at all levels including workers, staff, officers and managers.

Company lays special emphasis on staff training and retraining through internal workshops and also nominating staff/officers to various training programmes. As on 31st March 2015, Company has 1332 employees consisting of 83 managers, 321 staff/officers and 928 workers.

CORPORATE SOCIAL RESPONSIBILITY INITIATIVES

Your company, in collaboration with a local NGO in Ahmedgarh, has set up an Eye Hospital. Besides contributing in setting up of this hospital, financial assistance is extended on monthly basis. Eye care is provided to needy persons on subsidized rates/free of cost.

Your company is also involved with various educational institutions for providing scholarship to deserving students on recommendations of the managements of such institutions.

Your company actively participates with number of NGOs for holding medical check-up camps, sports events and other social activities.

Your Company provides fire fighting services, as and when need arises, in nearby areas through its own fire tender and fire fighting staff.

OUTLOOK

As mentioned in the earlier part of the report, there are certain causes of concern as far as demand for writing and printing paper is concerned. These include significant quantity of cheaper imports of material from nearby countries, increasing emphasis on e-governance and e-learning, which directly affect the consumption of cultural varieties of paper. However, increasing emphasis on education, faster growth rate in economy and increasing standards of living, shall support increase per capita paper consumption. Company expects that it shall be able to meet its products comfortably in years to come. However, a close watch is constantly kept on various developments and diversification of product range whenever found necessary will be undertaken. Company shall also look forward business opportunities, if situation so warrants. technology adopted by the Company, motivated manpower and market leadership vision makes future outlook quite optimistic

CAUTIONARY STATEMENT

This discussion contains certain forward looking statements based on current expectations, which entail various risk and uncertainties that could cause the actual results to differ materially from those reflected in them. The actual could be materially different from the ones stated in this report. Market data and product information contained in this report is gathered from published and unpublished reports and their accuracy cannot be assured.



REPORT ON CORPORATE GOVERNANCE

1. Company's philosophy of Corporate Governance

At Shreyans, we believe that corporate governance is a powerful medium of serving the long term interests of all the stakeholders. The company seeks to achieve the goal by ensuring that timely and accurate disclosures are made in an easily understood manner on all matters relating to the financial situation, performance, ownership and governance of the company.

The company is in compliance with the requirements of the guidelines on corporate governance stipulated under clause 49 of the Listing Agreement. The company has adopted a Code of Conduct for members of the Board and senior management and the same has been posted on the website of the company. All Directors and other officials have affirmed in writing their adherence to the above code.

2. Board of Directors

(a) Composition

The company has an Executive Chairman and the number of independent directors is not less than half of the total strength of the Board. The company has complied with the requirements of Clause 49 of the listing agreement in respect of composition of Board of Directors. None of the independent directors have any material pecuniary relationship or transactions with the company.

(b) Attendance of each Director at the Board Meetings and the last Annual General Meeting (AGM):

Name of the Director	DIN	Category of Directorship	No. of Board Meetings attended	Attendance at the last AGM
Sh. Rajneesh Oswal Chairman & Managing Director	00002668	Promoter & Executive Director	4	Yes
Sh. Vishal Oswal Vice Chairman & Managing Director	00002678	Promoter & Executive Director	4	Yes
Sh. Kunal Oswal Whole time Director	00004184	Promoter & Executive Director	4	Yes
Sh. Anil Kumar Executive Director & CEO	00009928	Executive Director	4	Yes
Dr. N.J. Rao Independent Director	01282945	Non Executive Director	2	
Sh. A. K. Chakraborty Independent Director	00133604	Non Executive Director	4	Yes
Sh. M. L. Gupta Independent Director	00272672	Non Executive Director	4	Yes
Sh. R. C. Singal* Independent Director	00739667	Non Executive Director		
Dr. Shalini Gupta** Additional Director (Independent)	07128078	Non Executive Director		

^{*}Sh. R. C. Singal ceased to be Director of the Company w.e.f. 16th June, 2014.

(c) Number of Companies or Committees in which the Director of the Company is a Director/Member/Chairman: -

Name of the Director	No. of Directorships in all public companies*	Membership of the Board Committees in all Public Companies**	Chairmanship of the Board Committees in all Public Companies**
Sh. Rajneesh Oswal	2	2	
Sh. Vishal Oswal	1		
Sh. Kunal Oswal	1	1	
Sh. Anil Kumar	2	2	
Dr. N.J. Rao	1		
Sh. A. K. Chakraborty	7	2	1
Sh. M. L. Gupta	4	3	1
Sh. R. C. Singal#	6	3	4
Dr. Shalini Gupta ##	3	2	

^{**} Dr. Shalini Gupta has been appointed as an Additional Director (Independent) w.e.f. 20th March, 2015.

#Sh. R. C. Singal ceased to be Director of the Company w.e.f. 16th June, 2014.

Dr. Shalini Gupta has been appointed as an Additional Director (Independent) w.e.f. 20th March, 2015.

*including Shreyans Industries Ltd. and excluding private limited companies, foreign companies, unlimited liability companies and Companies under section 8 of the Companies Act, 2013.

**Board Committee for this purpose includes Audit Committee and Stakeholder's Relationship Committee of Public Limited companies (including committees of Shreyans Industries Ltd.)

(d) Four Board Meetings were held during the financial year 2014-15 on 21st May, 2014, 13th August, 2014, 12th November, 2014 and 11th February, 2015.

During the year all the relevant information required were placed before the Board and decisions taken at the Board Meeting are promptly communicated to the concerned Unit(s)/ Department(s). Actions taken on the decisions on the previous meeting are reported at the succeeding meeting of the Board. Board periodically reviews the compliance of various laws and regulations applicable to the company.

Board Evaluation

Pursuant to the provisions of the Companies Act, 2013 and Clause 49 of the Listing Agreement, a system has been put in place to carry out performance evaluation of the Board, its Committees and individual directors. An appraisal format has been devised covering various aspects of the Board's functioning such as adequacy of composition of the board and its Committees, board process, culture and accountability etc. Similarly, a separate format is also formulated for carrying out evaluation of the performance of individual Directors including the Chairman of the Board, which inter-alia include parameters such as level of engagement and contribution, understanding of industry and global trends, and independence of judgement etc.

Board Familiarization Programme

At the time of appointing a Director, a formal letter of appointment is given to him / her, which inter alia explains the role, functions, duties and responsibilities expected from him / her as a Director of the Company. The Director is also explained in detail the compliance required from him / her under the Companies Act, 2013, Clause 49 of the Listing Agreement and other relevant regulations.

The above initiatives help the Director to understand the Company, its business and the regulatory framework in which the Company operates and equips him / her to effectively fulfil his / her role as Director of the Company. The details of familiarization programmes have been posted on the website of the Company.

3. Audit Committee

i. Terms of Reference:

The company has duly constituted Audit Committee, the scope of which is quite comprehensive and is in conformity with the provisions of the Companies Act, 2013 and Clause 49 of the listing Agreement.

All the financial statements of the company are first reviewed by the Audit Committee before presentation to the Board of Directors. Audit committee discusses the reports of Statutory Auditors, Internal Auditors, Secretarial Auditors as well as Cost Auditors of the company. The appointment of Statutory, Secretarial and Cost Auditors are recommended by the Audit Committee. Audit Committee also reviews the company's financial and risk management policies, management discussion and analysis of financial condition, results of operations and statement of significant related party transactions at periodic basis.

ii. Composition, Name of Members, Chairperson and attendance:

Name of Member	Designation	Meetings Attended
Sh. R. C. Singal*	Chairman	
Sh. M. L. Gupta**	Chairman	4
Sh. A. K. Chakraborty	Member	4
Sh. Anil Kumar***	Member	2
Dr. Shalini Gupta****	Member	

^{*} Chairman till 16th June, 2014., ** Chairman w.e.f. 12th November, 2014, *** Member w.e.f. 12th November, 2014, **** Member w.e.f. 20th March, 2015



The Company Secretary acts as Secretary to the Committee.

iii. Four Meetings of the Audit Committee were held during the financial year 2014-15 on 21st May, 2014, 13th August, 2014, 12th November, 2014 and 11th February, 2015.

4. Nomination and Remuneration Committee

i Terms of Reference:

The terms of reference of this Committee are wide enough covering the matters specified under the revised Listing Agreement and the Companies Act, 2013.

ii. Composition, Name of Members, Chairperson and attendance:

Two meetings of the Nomination and Remuneration Committee were held during the Financial Year 2014-15 on 21st May, 2014 and 11th February, 2015.

Name of Member	Designation	Meetings Attended
Sh. M. L. Gupta	Chairman	2
Sh. R. C. Singal*	Member	
Sh. A. K. Chakraborty	Member	2

^{*} Member till 16th June, 2015.

The Company Secretary acts as Secretary to the Committee.

iii. Nomination and Remuneration Policy

The Nomination and Remuneration policy of the Company is designed to attract, motivate and retain manpower in competitive market. The Key provisions of such policy are given in Board's Report.

iv. Remuneration of Directors

A. Executive Directors

(₹ in lac)

Name and Designation	Remuneration				
	Basic Salary	Provident Fund	Other Benefits	Performance Incentive	Total
Sh. Rajneesh Oswal Chairman & Managing Director	105.00	12.60	1.48		119.08
Sh. Vishal Oswal Vice- Chairman & Managing Director	105.00	12.60	1.41		119.01
Sh. Kunal Oswal Whole time Director	15.00	1.80	0.40		17.20
Sh. Anil Kumar Executive Director and CEO	36.21	4.34	25.77	36.21	102.53

The appointment and remuneration of the Managing Directors and Executive Director & CEO are subject to the respective agreements executed with them. Notice period from either party has been fixed at six months. Company shall be liable to pay severance fee as per the individual contract.

Sh. Anil Kumar, Executive Director & CEO is entitled to the performance Incentive, as may be decided by the Board, along with fixed salary in terms of resolution passed at the Annual General Meeting held on 13th August, 2014.

B. Non-Executive Directors

(₹ in lac)

Name	Sitting Fees for Board Meeting	Sitting Fees for Committee Meeting	Total
Sh. A.K. Chakraborty	0.40	0.35	0.75
Sh. R. C. Singal*			
Sh. M. L. Gupta	0.40	0.30	0.70
Dr. N. J. Rao	0.20		0.20
Dr. Shalini Gupta**			

^{*} Sh. R. C. Singal ceased to be Director of the Company w.e.f. 16th June, 2014.

The Non Executive Directors are paid the sitting fee or reimbursement of out of pocket expenses incurred by them for attending the meeting of Board or any committee thereof. The sitting fee amount is within the limits prescribed under the Companies Act, 2013 and rules made there under. No other payment is made to any of the Non executive Director. No stock option has been given to any of the Directors, including Executive Directors.

5. Stakeholders Relationship Committee

The Board has formed an investors' Grievance Committee named as Stakeholder's Relationship Committee to specifically look into the redressal of investors' complaint like transfer of shares, non receipt of balance sheet or non receipt of credit of shares into the Demat account etc. The committee also approves issue of duplicate share certificate(s) and oversees and reviews all matters connected with the share transfer.

i. Composition

Name of Member	Designation	Meetings Held	Meetings Attended
Sh. R. C. Singal*	Chairman	6	
Sh. Rajneesh Oswal**	Member	6	6
Sh. Anil Kumar	Member	6	6
Sh. Kunal Oswal	Member	6	6

^{*}Chairman till 16th June, 2014.

iii. The details regarding the investor's complaints are as under:

Particulars	No. of Complaints	Particulars	No. of Complaints
Pending as on 01-04-2014	0	Resolved during the year	15
Received during the year	15	Pending as on 31-03-2015	0



^{**} Dr. Shalini Gupta has been appointed as an Additional Director (Independent) w.e.f. 20th March, 2015.

^{**} Interim Chairman w.e.f. 10th July 2014

ii. Mr. Videshwar Sharma, Company Secretary is the compliance officer and acts as secretary to the committee(s). The company has designated the email id cs@shreyansgroup.com for the purpose of registering complaints by investors electronically. The email id is displayed on the company's website.

6. Corporate Social Responsibility

In compliance with the provisions of Section 135 of the Companies Act, 2013, the Board has constituted "Corporate Social Responsibility Committee." One meeting of the Corporate Social Responsibility Committee was held during the financial year 2014-15 on 12th November, 2014.

The composition of the committee as at March 31, 2015 and details of members participation at the meeting of the committee are as under:

Name of Member	Designation	Meetings Held	Meetings Attended
Sh. Rajneesh Oswal Chairman & Managing Director	Chairman	1	1
Sh. Vishal Oswal Vice Chairman & Managing Director	Member	1	1
Sh. Anil Kumar Executive Director & CEO	Member	1	1
Sh. A. K. Chakraborty Independent Director	Member	1	1

The Company Secretary acts as Secretary to the Committee.

7. Independent Director's Meeting

During the year, the Independent Directors met on 11th February, 2015 to:

- Review the performance of Non-Independent Directors and the Board as a whole.
- Review the performance of the Chairman of the Company, taking into account the views of Executive Directors and Non-Executive Directors
- Evaluate the quality, quantity and timeliness of flow of information between the Company Management and the board that is necessary for the Board to effectively and reasonably their duties.

8. General Body Meetings

(i) Location and time where last three Annual General Meetings were held:

Financial Year	Date of A.G.M.	Time	Venue	No. of Special Resolution Passed
2013-14	13th August, 2014	11.00 A.M.	Regd. Office of the Company at Vill. Bholapur, P.O. Sahabana, Chandigarh Road, Ludhiana-141 123	2
2012-13	30th August, 2013	11.00 A.M.	Regd. Office of the Company at Vill. Bholapur, P.O. Sahabana, Chandigarh Road, Ludhiana-141 123	2
2011-12	30th August, 2012	11.00 A.M.	Regd. Office of the Company at Vill. Bholapur, P.O. Sahabana, Chandigarh Road, Ludhiana-141 123	3

$\label{eq:continuous} \textbf{(ii) Special Resolution passed in the previous three Annual General Meetings:}$

Financial Year	Date of A.G.M.	Special Resolution Passed
2013-14	13th Aug, 2014	Yes
2012-13	30th Aug, 2013	Yes
2011-12	30th Aug, 2012	Yes

(iii) Postal Ballot

During the year under review, the Company through Postal Ballot (including e-voting) under Section 110 of the Companies Act, 2013 read with Companies (Management and Administration) Rules, 2014, passed following resolutions:

- 1. Special Resolution under Section 180(1) (c) of the Companies Act, 2013 authorizing the Board of Directors to exercise borrowing powers of the Company.
- 2. **Special Resolution** under Section 180(1)(a) of the Companies Act, 2013 authorizing the Board of Directors to mortgage and/or create any charge on immovable and/or movable properties of the Company.

The resolution was passed with requisite majority, the details of which are as under:

		For	For		Against		
Special Resolutions	No. of members voted	No. of votes	% of Valid votes	No. of members voted	No. of votes	% of Valid votes	
u/s 180 (1) (c)	77	9374241	100%	NIL	NIL	NIL	
u/s 180 (1) (a)	77	9374241	100%	NIL	NIL	NIL	

The Company had appointed M/s. P. S. Bathla and Associates, Company Secretaries in practice, Ludhiana as Scrutinizer to conduct the Postal Ballot Process. Postal Ballot Forms received up to closure of 22nd August, 2014 had been considered and the result of Postal Ballot was declared on 23nd August, 2014 at the Registered Office of the Company. Furthermore, no resolution is proposed for the shareholder's approval through postal ballot.

9. Disclosures

- i. The details of related party transactions are placed before Audit Committee and these are disclosed in the Notes on Account to the Balance Sheet. For the year 2014-15, there was no transaction of material nature with related parties, which are not in the normal course of business
- ii. The company is in compliance with the requirements of the Stock exchanges, SEBI and other statutory authorities on all matters relating to the capital market during the last three years. The company has complied with all mandatory requirements of clause 49 of listing agreement on corporate governance. The company has followed accounting treatment as prescribed in Accounting Standards applicable to the Company. There were no penalties or strictures imposed on the company by Stock Exchanges or SEBI, any statutory authority on any matter related to the above.
- iii. The company has a Whistle Blower Policy in place for employees to report concerns about unethical behaviour. No personnel have been denied to approach the Management or the Audit Committee on any issue.
- iv. Sh. Rajneesh Oswal, Chairman & Managing Director, Sh. Vishal Oswal, Vice Chairman & Managing Director and Sh. Kunal Oswal, whole time Directors are real brothers. No other director is having any relationship with each other.
- v. As on date of this report the Company has 1800 equity shares, in physical form, issued in the year 1982, which are unclaimed by 35 shareholders. Company has sent notices to these holders at their address registered with the company. Unclaimed shares, if any, shall be kept in suspense account in compliance to the provision of amended clause 5A of the Listing Agreement.

10. Means of Communication

i	Quarterly Results	Published in the newspapers every quarter
ii	Newspapers wherein results normally published	The Economic Times and Desh Sewak
iii	Any website, where results are displayed	www.shreyansgroup.com
iv	Whether it also displays official news releases	No
V	The presentations made to Institutional Investors or to the Analysts	No

Online Filing: Periodical compliance filings like shareholding pattern, corporate governance report, announcements, corporate actions etc. have been filed electronically on NSE-NEAPS and BSE – Corporate Compliance & Listing Centre.

SCORES (Sebi Complaints Redressal System): The Investor Complaints are processed in a centralized web based complaints redressal system on www.scores.gov.in, a website maintained by SEBI (Securities and Exchange Board of India). The main feature of this system is central database of all complaints, online upload of action taken reports (ATR's) by the concerned companies and online view by investors of action taken on complaints and its current status. The Company had dispose of all the pending complaints filed through scores.

11. General Shareholder Information

i. AGM: Date, Time and Venue

Date & Time: 12th August, 2015 at 11.00 A.M.

 $Place: Regd.\ of fice\ of\ the\ Company\ at\ Village\ Bholapur,\ P.O.\ Sahabana,\ Chandigarh\ Road,\ Ludhiana\ -141\ 123$

ii. Financial Year

The company's Financial Year starts from 1st April every year and conclude on 31st March, next year.

iii. Date of Book Closure

The Register of Members and Share Transfer books of the Company shall remain closed from Thursday 6th August, 2015 to Wednesday 12th August, 2015 (both days inclusive), for the purpose of payment of dividend, if any and AGM, for both physical and electronic segments

iv. Dividend Payment date (tentative)

Credit or dispatch of dividend warrants tentatively between 17th August, 2015 to 6th September, 2015.

v. Listing on Stock Exchanges

The Equity shares of the Company are listed at the Bombay Stock Exchange Limited and the National Stock Exchange of India Limited.

Company has paid up to date listing fee to the Bombay Stock Exchange Limited and the National Stock Exchange of India limited.

vi. Stock Code

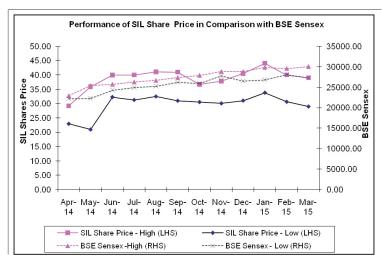
Bombay Stock Exchange Limited	516016	ISIN	INE231C01019
National Stock Exchange of India Limited	SHREYANIND	Corporate Identification Number	L17115PB1979PLC003994

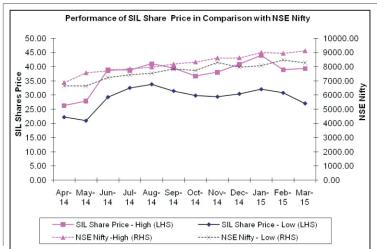
vi. Market Price Data: High, Low during each month in last Financial year

The monthly high and low stock quotations during the last Financial Year at BSE and NSE are given below along with comparison to Broad Based BSE Sensex and NSE Nifty.

Month & Year		Bombay Stock e Limited	Share Price at National Stock Exchange of India Ltd	
	High	Low	High	Low
Apr - 14	29.30	23.00	26.30	22.25
May - 14	35.90	21.00	27.90	21.00
Jun - 14	39.95	32.30	38.85	29.25
Jul - 14	40.00	31.30	38.70	32.50
Aug - 14	41.05	32.50	40.95	33.75
Sep - 14	40.95	31.00	39.50	31.40
Oct - 14	36.70	30.55	36.70	29.80
Nov - 14	37.85	30.10	38.00	29.40
Dec - 14	40.50	31.05	40.80	30.40
Jan - 15	44.00	33.80	43.95	32.00
Feb - 15	40.00	30.65	38.95	30.75
Mar - 15	39.00	29.00	39.30	27.05

vii. Performance in comparison to broad-based indices such as BSE Sensex, CRISIL index etc.





viii. Registrar and Share Transfer Agent

Name : Skyline Financial Services (P) Ltd.

Address : D-153/A 1st Floor, Okhla Industrial Area, Phase -1

New Delhi-110 020

Phone No. : 011-26812682-83-84 Fax No. : 011-26812682

 ${\tt Contact \, Person} \qquad : \quad {\tt Mr. \, Subhash \, Aggarwal, \, Director \, / \, Mr. \, Virender \, Rana, \, Vice-President}$

ix. Share Transfer System

The company's shares are in compulsory dematerialized list and are transferable through depository system. Shares in physical form are processed and approved by M/s Skyline Financial Services Pvt. Ltd., the Registrar and Transfer Agents and approved/taken note of by the Stakeholder's Relationship Committee. The physical share transfers are generally processed within a period of 15 days from the date of receipt of transfer documents by M/s Skyline Financial Services Pvt. Ltd.

Shareholders who hold shares In the physical form and wish to make Change/ nomination in respect of their shares In the company, as permitted under Companies Act, 2013 may submit the same to Registrars & Transfer Agents of the company in the prescribed Form.

x. Distribution of Shareholding and Shareholding pattern as on 31.03.2015

		F	PHYSICAL F	ORM	DI	-MAT FORM	
1	OF RES	NO OF SHARE HOLDERS	NO. OF SHARES HELD	%AGE OF SHARE CAPITAL HELD	NO OF SHARE HOLDERS	NO. OF SHARES HELD	%AGE OF SHARE CAPITAL HELD
From	То						
1	500	13209	932729	6.75	3658	345765	2.50
501	1000	49	32585	0.24	129	106726	0.77
1001	2000	8	11285	0.08	64	97245	0.70
2001	3000	2	4100	0.03	25	63524	0.46
3001	4000	0	0	0.00	10	35236	0.26
4001	5000	1	4450	0.03	15	72573	0.53
5001	10000	2	12900	0.09	20	145021	1.05
10001 8	& Above	1	2060000	14.90	78	9900411	71.61
то	TAL	13272	3058049	22.12	3999	10766501	77.88

xi. Dematerialisation of shares and Liquidity

As on 31.03.2015, 77.88% of total paid up capital of the company is held with depositories in de materialized form. The Equity shares of the company are regularly traded at the BSE and NSE.

$xii. \ Outstanding \ GDRs/ADRs/\ Warrants\ or\ any\ Convertible\ instruments\ conversion\ date\ and\ likely\ impact\ on\ equity\ instruments\ on\ equity\ on\ equity\ on\ equity\ instruments\ on\ equity\ on\ equity$

The Company has not issued any GDR's/ADR's. The company has not allotted any equity share during the financial year 2014-15.

xiii. Location of Plants:

- (a) Shreyans Papers, Ahmedgarh, Distt. Sangrur (PB)
- (b) Shree Rishabh Papers, Vill. Banah, Distt. S.B.S Nagar (PB)

xiv. Address for correspondence:

Registered Office:

Shreyans Industries Limited Vill. Bholapur, P.O.Sahabana,

Chandigarh Road, Ludhiana (India) -141123

Ph. (0161)2685271, 272 Fax. 91-161-2685270

Email: atl@shreyansgroup.com cs@shreyansgroup.com Website: www.shreyansgroup.com

DECLARATION BY THE MANAGING DIRECTOR UNDER CLAUSE 49 II (E) OF THE LISTING AGREEMENT

To.

The Members,

Shreyans Industries Ltd.

Ludhiana

I hereby confirm that all Board Members and Senior Management Personnel have affirmed compliance with the code of conduct for the Directors and Senior Management Personnel as approved by the Board, for the Financial Year ended 31st March, 2015 in terms of Clause 49 II (E) of the Listing Agreement entered with Stock Exchanges.

Place : Ludhiana Rajneesh Oswal
Date : May 20, 2015 Chairman & Managing Director

CMD & CFO CERTIFICATION

To The Members, Shreyans Industries Ltd, Ludhiana.

- a) We have reviewed financial statements and the cash flow statements for the year ended 31st March, 2015 and that to the best of our knowledge and belief:
 - these statements do not contain any materially untrue statement or omit any material fact or contains statements that might be misleading;
 - ii. these statements together present a true and fair view of the company's affairs and are in compliance with existing accounting standards, applicable laws and regulations.
- b) To the best of our knowledge and belief, no transactions entered into by the company during the year, which are fraudulent, illegal or violative of the company's code of conduct.
- c) We accept responsibility for establishing and maintaining internal controls for financial reporting and that we have evaluated the effectiveness of internal control systems of the company pertaining to financial reporting and we have disclosed to the Auditors and the Audit Committee, deficiencies in the design of operation of such internal controls, if any, of which we are aware and the steps we have taken or propose to take to rectify these deficiencies.
- d) We have indicated to the Auditors and the Audit Committee
 - i. significant changes in internal control over financial reporting during the year;
 - ii. significant changes in accounting policies during the year and the same have been disclosed in the notes to the financial statements: and
 - iii. instances of significant fraud of which we have become aware and the involvement therein, if any, of the management or an employee having a significant role in the company's internal control system over financial reporting.

Rajneesh Oswal Chairman & Managing Director

R. K. Mahajan Chief Financial Officer

Place : Ludhiana
Date : May 20, 2015

Practising Company Secretary Certificate on Compliance with the condition of Corporate Governance under clause 49 of the Listing Agreement

To The Members Shreyans Industries Ltd

We have examined the compliance of conditions of corporate governance by Shreyans Industries Limited (the company) for the year ended 31st March, 2015 as stipulated in clause 49 of the listing agreement of the said Company with stock exchanges.

The compliance of conditions of corporate governance is the responsibility of the management. Our examination was limited to review of procedures and implementation thereof, adopted by the company, for ensuring the compliance of the conditions of corporate governance. It is neither an audit not an expression of opinion on the financial statements of the company.

In our opinion and to the best of our information and according to the explanations given to us, and based on the presentation made to the Directors and Management, we certify that the Company has complied with the conditions of corporate governance as stipulated in the above mentioned listing agreement.

We further state that such compliance is neither an assurance as to the future viability of the company nor the efficient or effectiveness with which the management has conducted the affairs of the company.

For P. S. Bathla & Associates
Company Secretaries

(P. S. Bathla) M. No. 4391 C. P. No. 2585

Place: Ludhiana Dated: May 20, 2015

INDEPENDENT AUDITOR'S REPORT

To The Members, Shreyans Industries Limited

Report on the Financial Statements.

We have audited the accompanying financial statements of **Shreyans Industries Limited** ('the Company'), which comprise the Balance Sheet as at March 31, 2015, the Statement of Profit and Loss and the Cash Flow Statement for the year then ended, and a summary of the significant accounting policies and other explanatory information.

Management's Responsibility for the Financial Statements

The Company's Board of Directors is responsible for the matters stated in section 134(5) of the Companies Act, 2013 ("the Act") with respect to the preparation of these financial statements that give a true and fair view of the financial position, financial performance and cash flows of the Company in accordance with the accounting principles generally accepted in India, including the Accounting Standards specified under section 133 of the Act, read with Rule 7 of the Companies (Accounts) Rules, 2014. This responsibility also includes maintenance of adequate accounting records in accordance with the provisions of the Act for safeguarding the assets of the Company and for preventing and detecting frauds and other irregularities; selection and application of appropriate accounting policies; making judgments and estimates that are reasonable and prudent; and design, implementation and maintenance of adequate internal financial controls, that were operating effectively for ensuring the accuracy and completeness of the accounting records, relevant to the preparation and presentation of the financial statements that give a true and fair view and are free from material misstatement, whether due to fraud or error.

Auditor's Responsibility

Our responsibility is to express an opinion on these financial statements based on our audit.

We have taken into account the provisions of the Act, the accounting and auditing standards and matters which are required to be included in the audit report under the provisions of the Act and the Rules made thereunder.

We conducted our audit in accordance with the Standards on Auditing specified under section 143(10) of the Act. Those Standards require that we comply with ethical requirements and plan and perform the audit to obtain reasonable assurance about whether the financial statements are free from material misstatement.

An audit involves performing procedures to obtain audit evidence about the amounts and the disclosures in the financial statements. The procedures selected depend on the auditor's judgment, including the assessment of the risks of material misstatement of the financial statements, whether due to fraud or error. In making those risk assessments, the auditor considers internal financial control relevant to the Company's preparation of the financial statements that give a true and fair view in order to design audit procedures that are appropriate in circumstances, but not for the purpose of expressing an opinion on whether the Company has in place an adequate internal financial controls system over financial reporting

and the operating effectiveness of such controls. An audit also includes evaluating the appropriateness of the accounting policies used and the reasonableness of the accounting estimates made by the Company's Directors, as well as evaluating the overall presentation of the financial statements.

We believe that the audit evidence we have obtained is sufficient and appropriate to provide a basis for our audit opinion on the financial statements.

Opinion

In our opinion and to the best of our information and according to the explanations given to us, the aforesaid financial statements give the information required by the Act in the manner so required and give a true and fair view in conformity with the accounting principles generally accepted in India:

- In the case of the Balance Sheet, of the state of affairs of the Company as at March 31, 2015;
- In the case of the Statement of Profit and Loss, of the profit for the year ended on that date; and
- c. In the case of the Cash Flow Statement, of the cash flows for the year ended on that date.

Report on Other Legal and Regulatory Requirements

- As required by the Companies (Auditor's Report) Order, 2015 ("the Order") issued by the Central Government of India in terms of sub-section (11) of section 143 of the Act, we give in the Annexure, which forms part of this report, a statement on the matters specified in paragraphs 3 and 4 of the Order, to the extent applicable.
- 2. As required by section 143(3) of the Act, we report that:
 - a. We have sought and obtained all the information and explanations which to the best of our knowledge and belief were necessary for the purposes of our audit;
 - b. In our opinion, proper books of account as required by law have been kept by the Company so far as it appears from our examination of those books;
 - c. The Balance Sheet, the Statement of Profit and Loss and the Cash Flow Statement dealt with by this report are in agreement with the books of account;
 - d. In our opinion, the aforesaid Financial Statements comply with the Accounting Standards specified under section 133 of the Act, read with Rule 7 of the Companies (Accounts) Rules, 2014;
 - e. On the basis of written representations received from the directors as on 31st March 2015 taken on record by the Board of Directors, none of the directors is disqualified as on 31st March, 2015 from being appointed as a director in terms of sub-section (2) of section 164 of the Act; and
 - f. With respect to the other matters to be included in the Auditor's Report in accordance with Rule 11 of the Companies (Audit and Auditors) Rules, 2014, we have to state that in our opinion and to the best of our information and according to explanations given to us:
 - The Company has disclosed the impact of pending litigations on its financial position in its financial statements.



- (ii) The Company did not have any long term contracts including derivative contracts for which there were any material foreseeable losses.
- (iii) There are no amounts required to be transferred to the Investor Education and Protection Fund by the Company.

FOR S. C. VASUDEVA & CO. Chartered Accountants (Regn. No. 000235N)

Place: Ludhiana (SANJIV MOHAN)
Dated: May 20, 2015 Partner
M. No. 86066

Annexure to the Independent Auditors' Report

(Referred to in paragraph 1 under "Report on Other Legal and Regulatory Requirement's of section of even date)

- (i) (a) The Company has maintained proper records showing full particulars, including quantitative details and situation of fixed assets.
- (b) According to information and explanations given to us, the Company has adopted a policy of physical verification of fixed assets once in a block of every three years. Pursuant to the said policy the Company has physically verified the entire block of fixed assets during the year and no material discrepancies were noticed on such verification. In our opinion, this periodicity of physical verification is reasonable having regard to the size of the Company and the nature of its assets.
- (ii) (a) According to the information and explanations given to us, the inventories have been physically verified by the management at the end of the year. In our opinion the frequency of verification is reasonable.
- (b)Based on information and explanations given to us and the records produced to us, in our view, the procedures of physical verification of inventories followed by the management during the year are reasonable and adequate in relation to the size of the Company and the nature of its business.
- (c) The Company is maintaining proper records of inventories. As per the information given to us, the discrepancies noticed on physical verification of inventories as compared to book records were not material and has been properly dealt with in the books of account.
- (iii) According to the information and explanations given to us

- and based on such tests which we considered necessary, we report that the Company has not granted any loans, secured or unsecured to firms, companies, or other parties covered in the register maintained under section 189 of the Companies Act. Therefore the provisions of paragraph (iii) (a) and (b) of the above order are not applicable to the Company.
- (iv) In our opinion and according to the information and explanations given to us, there is an adequate internal control system, considered adequate, commensurate with the size of the Company and the nature of its business with regard to the purchase of inventory and fixed assets and for to sale of goods and services. During the course of our audit, we have not observed any continuing failure to correct major weaknesses in internal control systems.
- (v) According to the information and explanations given to us, the Company has complied with the directives issued by the Reserve Bank of India and the provisions of sections 73 to 76, other relevant provisions of the Companies Act and the rules framed there under. According to the information and explanations given to us, no order under the aforesaid sections has been passed by the Company Law Board or the Reserve Bank of India or any Court or any other Tribunal on the Company.
- (vi) We have broadly reviewed the cost records maintained by company pursuant to the sub-section (1) of section 148 of the Companies Act, specified by the Central Government and are of the opinion that prima facie, such account and records have been made and maintained. We have, however, not made a detailed examination of the records with a view to determine whether they are accurate or complete.
- (vii) (a) According to the information and explanations given to us and on the basis of the records of the Company examined by us, in our opinion, the Company has been regular in depositing undisputed statutory dues including provident fund, employees' state insurance, income tax, sales tax, wealth tax, service tax, duty of custom, duty of excise, value added tax, cess and other statutory dues with the appropriate authorities. According to the information and explanations given to us, no undisputed amounts in respect of statutory dues payable were outstanding as at the last day of the financial year concerned for a period of more than six months from the date they became payable.

 (b) According to the records of the Company, the disputed
- (b) According to the records of the Company, the disputed statutory dues that have not been deposited on account of matters pending before the appellate authorities in respect of income tax and excise duty are given below:

Sr. No.	Name of the Statute	Nature of Dues	Period to which the amount relates	Disputed Amount (₹ in lac)	Forum where dispute is pending.
1.	Central Excise Act, 1944	Excise Duty	Various years from 1999-2000 to 2009-2010	1006.36	Customs, Excise & Service Tax Appellate Tribunal, New Delhi
2.	Central Excise Act, 1944	Excise Duty	2013-2014	27.32	Addl. Commissioner, Ludhiana
3.	Central Excise Act, 1944	Excise Duty	Various years from 1996-1997 to 2000-2001	0.53	Joint Commissioner, Chandigarh
4.	Central Excise Act, 1944	Excise Duty	2004-2005	1.43	Assistant Commissioner, Ropar
5.	Income Tax Act, 1961	Income Tax	2011-2012	10.25	Commissioner of Income Tax (Appeal), Ludhiana



SHREYANS INDUSTRIES LIMITED

- (c) According to the information and explanations given to us, there was no amount required to be transferred to Investor Education and Protection Fund in accordance with the relevant provisions of the Companies Act, 1956 (1 of 1956) and rules made there under.
- (viii) In our opinion and according to the information and explanations given to us, the Company does not have accumulated losses and has not incurred cash losses during the financial year covered by our audit and in the immediately preceding financial year.
- (ix) In our opinion and according to the information and explanations given to us, the Company has not defaulted in repayment of dues to any financial institution or bank. The Company has not issued any debentures.
- (x) In accordance with the information and explanations given to us, the Company has not given any guarantee for loans taken

by others from bank or financial institutions.

- (xi) In our opinion and according to the information and explanations given to us, the term loans taken during the year by the Company have been applied for the purpose for which they were raised.
- (xii) According to the information and explanations given to us, no fraud on or by the Company has been noticed or reported during the course of our audit.

FOR S. C. VASUDEVA & CO. Chartered Accountants (Regn. No. 000235N)

Place: Ludhiana (SANJIV MOHAN)
Dated: May 20, 2015 Partner



BALANCE SHEET AS AT 31ST MARCH 2015

	PARTICULARS	Note No.	As at 31 March 2015 (₹ In Iac)	As at 31 March 2014 (₹ In lac)
1 (1)	EQUITY AND LIABILITIES			
(1)		0	1 200 47	1 200 47
	a) Share capital	3 4	1,382.47	1,382.47
	b) Reserves and surplus	4	7,807.96	7,142.81
			9,190.43	8,525.28
(2)	Non-current liabilities			
	a) Long-term borrowings	5	879.02	838.18
	b) Deferred tax liabilities (net)	6	2,305.38	2,134.23
	c) Other long-term liabilities	7	21.89	19.45
	d) Long-term provisions	8	844.83	705.30
			4,051.12	3,697.16
(3)				
	 a) Short-term borrowings 	9	3,013.91	3,449.41
	b) Trade payables	10	3,796.73	4,576.27
	 c) Other current liabilities 	11	2,250.41	2,318.62
	d) Short-term provisions	12	297.75	310.70
			9,358.80	10,655.00
	TOTAL		22,600.35	22,877.44
II	ASSETS Non-current assets			
(1)	a) Fixed assets	13		
	i) Tangible assets	13	12,182.35	11,231.16
	ii) Intangible assets		1.85	2.18
	iii) Capital work-in-progress		628.78	266.22
	m) Capital Work-m-progress			
	h) Niam augustiausatusasta	4.4	12,812.98	11,499.56
	b) Non-current investments	14	2.02	2.02
	c) Long-term loans and advancesd) Other non-current assets	15 16	669.06 0.72	553.05 0.68
	d) Other hon-current assets	10	13,484.78	12,055.31
(2)	Current assets		13,464.76	12,000.01
(~)	a) Current investments	17	1,824.02	1,744.10
	b) Inventories	18	3,109.32	3,426.26
	c) Trade receivables	19	2,842.52	4,161.19
	d) Cash and bank balances	20	538.87	490.84
	e) Short-term loans and advances	21	800.84	999.74
			9,115.57	10,822.13
	TOTAL		22,600.35	22,877.44

See accompanying notes forming part of the financial statements

As per our report of even date attached For S.C. VASUDEVA & CO.

For and on behalf of the Board of Directors of Shreyans Industries Limited

(SANJIV MOHAN) (R.K. MAHAJAN) (VIDESHWAR SHARMA) (ANIL KUMAR) (VISHAL OSWAL) (RAJNEESH OSWAL)
Partner C F O Company Secretary Executive Vice Chairman & Chairman & M.No. 86066 Director & CEO Managing Director

PLACE: Ludhiana DATE: MAY 20, 2015

(Regn. No. 000235N)



STATEMENT OF PROFIT AND LOSS FOR THE YEAR ENDED 31ST MARCH 2015

PARTICULARS		TICULARS Note No.		For the year ende 31 March 2014 (₹ In Iac)	
		00	20.020.02	41.007.50	
ı	Revenue from operations (Gross) Less : Excise duty	22	38.939.03 2,189.09	41,927.52 1,766.89	
	Revenue from operations (Net)		36,749.94	40,160.63	
П	Other Income	23	599.07	156.71	
Ш	Total revenue (I + II)		37,349.01	40,317.34	
IV	Expenses :				
(a)	Cost of material consumed	24	19,436.71	19,737.26	
(b)	Purchase of stock-in-trade	25		86.89	
(c)	Changes in inventories of finished goods, work in progress and stock-in-trade	26	(339.23)	(161.56)	
(d)	Employee benefits expenses	27	3,847.43	3,540.11	
(e)	Finance costs	28	698.59	631.81	
(f)	Depreciation and amortisation expense		720.66	935.81	
(g)	Other expenses	29	11,613.79	13,358.14	
	Total expenses		35,977.95	38,128.46	
	Profit before tax (III - IV) Tax expense		1,371.06	2,188.88	
(/	a) - Current tax		266.75	722.24	
	b) - MAT Credit entitlement		(107.20)		
	c) - Deferred tax		231.91	202.78	
	d) - Tax of earlier year		(0.03)	(0.22)	
			391.43	924.80	
(VII)	Profit for the year (V - VI) Earning per equity share of ₹ 10/- each		979.63	1,264.08	
	- Basic		7.09	9.14	
	- Diluted		7.09	9.14	

See accompanying notes forming part of the financial statements

As per our report of even date attached For S.C. VASUDEVA & CO., Chartered Accountants (Regn. No. 000235N)

For and on behalf of the Board of Directors of Shreyans Industries Limited

(SANJIV MOHAN) (R.K. MAHAJAN) (VIDESHWAR SHARMA)
Partner C F O Company Secretary M.No. 86066 (C F O Company Secretary Director & CEO Managing Director Managing Director

PLACE: Ludhiana DATE: MAY 20, 2015



CASH FLOW STATEMENT FOR THE YEAR ENDED 31ST MARCH 2015

(₹ In Iac)

	PARTICULARS		ear ended	For the	year ende
'	- All I de Laire	31 Mar	ch 2015	31 Ma	rch 2014
,,	SH FLOW FROM OPERATING ACTIVITIES				
	profit before tax as per statement of profit and loss ustment for :		1371.06		2188.88
	preciation and amortisation	700 //		025.01	
	erest Income	720.66 (118.50)		935.81 (86.78)	
	idend income	(0.04)		(0.04)	
	s/(gain) on sale of investments (net)	32.91		(35.81)	
	erest Expenses	614.48		553.75	
Los	s / (gain) on Sale/Discard of fixed assets (Net)	(277.63)		(3.30)	
Exc	ess allowances of doubtful trade receivables written back	(0.30)		(1.43)	
	ess allowances of Investment written back	(121.69)		`	
	visions no longer required written back	(18.68)		(10.28)	
	wances for doubtful trade recivables and advances			25.32	
	debts written off (net)	(23.78)		(1.24)	
Allo	wance for diminution in value of investment	0.43	207.27	8.03	100400
0	austin a Buofit Bofono Woulding Conital Changes		807.86		1384.03
	erating Profit Before Working Capital Changes ustment for		2178.92		3572.91
	crease)/ Decrease in trade & other receivables	1511.40		(1773.08)	
	rease)/ Decrease in Inventories	316.94		(1096.46)	
Ìncr	rease/(Decrease) in trade & other payables	(715.89)	1112.45	1453.06	(1416.48
Cas	sh generated from operations	(/ ,	3291.37		2156.43
	ect taxes paid (Net of refund)		(283.28)		(582.24
Net	Cash from operating activities		3008.09		1574.19
B CAS	SH FLOW FROM INVESTING ACTIVITIES				
Pur	chase of fixed assets	(2254.61)		(1140.12)	
(Inc	rease)/ Decrease in capital advance	(6.28)		(155.46)	
(Pu	rchase)/Proceeds (of)/from investment	8.43		(388.68)	
Pro	ceeds from sale of fixed assets	322.59		` 27.97	
Divi	dend received	0.04		0.04	
Inte	rest received	108.27		78.22	
Net	cash used in investing activties		(1821.56)		(1578.03)
CAS	SH FLOW FROM FINANCING ACTIVITIES				
	yments)/Proceeds (of)/from long term borrowings (net)	96.03		(714.67)	
	yments)/Proceeds (of)/from short term borrowings (net)	(435.50)		1491.52	
	rest Paid	(612.30)		(565.52)	
	dend Paid (including taxes)	(186.73)		(156.27)	
	cash from financing activities	(:::::)	(1138.50)	(.30,27)	55.06
	increase in cash & cash equivalents		48.03		51.22
	sh and cash equivalents at beginning of year		490.84		439.62
	k Balances not considered as cash and cash equivalents at beginnin	a of the year			
		y or the year	0.45		0.45
	sh and cash equivalents at the end of year	l	538.87		490.84
	k Balances not considered as cash and cash equivalents at end of t	•	0.45		0.45
See	e accompanying notes forming part of the financial state	ements			

As per our report of even date attached For S.C. VASUDEVA & CO., Chartered Accountants (Regn. No. 000235N)

For and on behalf of the Board of Directors of **Shreyans Industries Limited**

(SANJIV MOHAN) (R.K. MAHAJAN) (VIDESHWAR SHARMA) (ANIL KUMAR) (VISHAL OSWAL) (RAJNEESH OSWAL) Partner **Company Secretary** Executive Vice Chairman & M.No. 86066 Director & CEO **Managing Director Managing Director**

PLACE: Ludhiana DATE : MAY 20, 2015



Chairman &

NOTES TO FINANCIAL STATEMENTS FOR THE YEAR ENDED MARCH 31, 2015

1 Corporate Information

Shreyans Industries Limited (the Company) is a public company incorporated under the provisions of the Companies Act, 1956 on 11th June, 1979. The name of the company at its incorporation was Shreyans Paper Mills Ltd. and subsequently changed to Shreyans Industries Limited on 20th October 1992. The company is engaged in manufacturing of Writing and Printing Paper.

Significant Accounting Policies and Notes on Accounts

2 Significant Accounting Policies

(a) Basis of Preparation of Financial Statements

The financial statements are prepared on accrual basis under the historical cost convention in accordance with the accounting standards referred to in section 133 of the Companies Act, 2013 read with Rule 7 of the Companies (Accounts) Rule 2014.

(b) Use of Estimates

The preparation of financial statements, in conformity with the generally accepted accounting principles, require estimates and assumptions to be made that affect the reported amount of assets and liabilities as of the date of the financial statements and the reported amount of revenues and expenses during the reporting period. Difference between the actual results and estimates are recognized in the period in which the results known materialise.

(c) Revenue Recognition

(i) Sales

Revenue from sale of goods is recognised;

- (a) When all the significant risks and rewards of ownership transferred to the buyer and the company retains no effective control of the goods transferred to a degree usually associated with ownership; and
- (b) No significant uncertainty exists regarding the amount of the consideration that will be derived from the sale of goods.

(ii) Export Incentives:

Revenue in respect of export incentives is recognised on post export basis.

(iii) Interest:

Revenue from interest is recognized on a time proportion basis taking into account the amount outstanding and the rate applicable.

(iv) Dividend

Dividend Income from investment is recognized when the right to receive payment is established.

(v) Insurance and Other Claims

Revenue in respect of claims is recognized when no significant uncertainty exists with regard to the amount to be realized and the ultimate collection thereof.

(d) Employees Benefits

(i) Short Term Employees Benefits

Short Term Employees Benefits are recognized as an expense on an undiscounted basis in the statement of profit and loss of the year in which the related service is rendered.

(ii) Post Employment Benefits

i) Defined Contribution Plans

a) Provident Fund:

The Employer's Contribution to provident fund is made in accordance with the provisions of the Employee's Provident Fund and Miscellaneous Provisions Act, 1952 and is recognized as an expense in the statement of profit and loss.

ii) Defined Benefit Plans

a) Gratuity:

The Group Gratuity Cash Accumulation Scheme, managed by Life Insurance Corporation of India is a defined benefit plan. The liability for gratuity is provided on the basis of actuarial valuation carried out by an independent actuary as at the Balance Sheet date. The present value of the company's obligation is determined on the basis of actuarial valuation at the year end, using the projected unit credit method and the fair value of plan assets is reduced from the gross obligations under the gratuity scheme to recognize the obligation on a net basis.

b) Leave Encashment:

Compensated absences which are not expected to occur within twelve months after the end of the period in which the employee renders the related services are recognised as a liability at the present value of the defined benefit obligation at the Balance Sheet date, determined on actuarial valuation basis using projected unit credit method. The discount rates used for determining the present value of the obligation under defined benefit plan, are based on the market yields on Government Securities as at the Balance Sheet date

iii) The actuarial gain/loss is recognized in the statement of profit and loss in the period in which they occur.

(e) Fixed Assets

- (i) Fixed assets are stated at historical cost less accumulated depreciation.
- (ii) Cost of fixed assets comprises its purchase price and any attributable expenditure (direct and indirect) for bringing the assets to its working condition for its intended use.
- (iii) Expenditure incurred on renovation/modernisation of the existing fixed assets is added to the book value of these assets where such renovation/modernisation increases the future benefit from them beyond their previously assessed standard of performance.

(f) Intangible Assets

Intangible assets are stated at cost less accumulated amount of amortisation.

(g) Depreciation

- i) Depreciation on tangible fixed assets is provided on straight line method on the basis of useful lives of such assets specified in Schedule II to the Companies Act, 2013.
- ii) Assets costing Rs 5,000/- or less acquired during the year are depreciated at 100%.
- iii) The Intangible fixed assets acquired prior to 1st April 2014 are amortised over the revised useful life of the assets based on the indicative useful life of the assets mandated by Schedule II to the Companies Act, 2013.

(h) Amortisation

Intangible asset are amortised on straight line method. These assets are amortised over their estimated useful life.

(i) CENVAT

Cenvat credit on excise duty/service tax paid on inputs, capital assets and input services is taken in accordance with the Cenvat Credit Rules, 2004.

(j) Inventories

Inventories are valued at cost or net realisable value, whichever is lower. The cost in respect of items of inventory is computed as under:

- In case of raw materials at FIFO basis plus direct expenses.
- In case of stores and spares at weighted average cost plus direct expenses.
- In case of work-in-progress at raw material cost plus conversion cost depending upon the stage of completion.
- In case of finished goods at raw material cost plus conversion cost, packing cost, excise duty and other overheads incurred to bring the goods to their present condition and location.

(k) Investments

Long term Investments are carried at cost less provision, if any, for decline in the value of such investments, which is other than temporary. Current investments are carried at lower of cost and fair value.

(I) Foreign Currency Transactions

- (a) Transactions in foreign currency are recorded on initial recognition in the reporting currency, by applying to the foreign currency amount the exchange rate between the reporting currency and the foreign currency at the date of transaction except in case of export invoices which are recorded at a rate notified by the Customs department for invoice purpose which approximates the actual rate as at the date of transaction. Exchange difference arising on realization of export sale is recognized as income or expense in the period in which they arise.
- b) At each balance sheet date foreign currency monetary items are reported at closing rates. Exchange differences arising on settlement of monetary items or on reporting the same at closing rate as at balance sheet date are recognized as income or expense.
- c) The premium or discount arising at the inception of a forward contract which is not intended for trading or speculation purpose is amortised as expense or income over the life of the contract. Exchange difference on such forward contracts is recognized in

SHREYANS INDUSTRIES LIMITED

the statement of profit or loss in the reporting period in which the exchange rates change. Any profit or loss arising on cancellation or renewal of a forward contract is recognised as income or as expense for the period.

(m) Borrowing Costs

Borrowing costs that are directly attributable to acquisition or construction of a qualifying asset are capitalised as a part of cost of such asset. Qualifying asset is one that takes substantial period of time to get ready for its intended use. All other borrowing costs are recognised as expenditure in the period in which these are incurred.

(n) Government grants and subsidies

Government grants available to the company are recognized when there is a reasonable assurance of compliance with the conditions attached to such grants and where benefits in respect thereof have been earned and it is reasonably certain that the ultimate collection will be made.

Government subsidy in the nature of promoter's contribution is credited to capital reserve.

Government subsidy related to specific fixed assets is deducted from the gross value of the assets concerned.

(o) Impairment of Assets

At each balance sheet date an assessment is made whether any indication exists that an asset has been impaired. If any such indication exists, an impairment loss i.e. the amount by which the carrying amount of an asset exceeds its recoverable amount is provided in the books of account.

(p) Accounting for Taxes on Income

Provision for taxation for the year comprises of current tax and deferred tax. Current tax is amount of Income-tax determined to be payable in accordance with the provisions of Income tax Act 1961. Deferred tax is the tax effect of timing difference between taxable income and accounting income that originate in one period and are capable of reversal in one or more subsequent periods.

(q) Provision and Contingent Liabilities

- (i) Provision is recognised (for liabilities that can be measured by using substantial degree of estimate) when:
 - (a) the company has a present obligation as a result of a past event;
 - $(b) \ \ a \ probable \ outflow \ of \ resources \ embodying \ economic \ benefits \ is \ expected \ to \ settle \ the \ obligation \ ; \ and$
 - (c) the amount of the obligation can be reliably estimated.
- (ii) Contingent liability is disclosed in case there is:
 - (a) i. Possible obligation that arises from past events and existence of which will be confirmed only by the occurrence or non-occurrence of one or more uncertain future events not wholly within the control of the enterprise; or
 - ii. A reliable estimate of the amount of the obligation cannot be made.
 - (b) Apresent obligation arising from past events but is not recognised:
 - i. When it is not probable that an outflow of resources embodying economic benefits will be required to settle the obligation; or
 - ii. A reliable estimate of the amount of the obligation cannot be made.

(r) Earning per Share

Basic earning per share is calculated by dividing the net profit or loss for the period attributable to equity shareholders by the weighted average number of equity shares outstanding during the period.

For the purpose of calculating diluted earning per share, the net profit or loss for the period attributable to equity shareholders and the weighted average number of shares outstanding during the period is adjusted for the effects of all dilutive potential equity shares.

(s) Lease

The assets acquired on lease wherein a significant portion of risks and rewards of ownership of an asset is retained by the lessor are classified as operating leases. Lease rentals paid for such leases are recognised as an expense on systematic basis over the terms of lease.

(t) Cash flow statement

The cash flow statement has been made in accordance with the Accounting Standard (AS) – 3 on "Cash flow statements" issued by the Companies (Accounting Standard) Rules. 2006.

DARTICIU ARC	As at 31 Marc	h 2015	As at 31 March 2014		
PARTICULARS	Number of shares	(₹ In Iac)	Number of shares	(₹ In Iac)	
3 Share Capital					
(a) Authorised					
Equity Shares of ₹ 10/- each (par value) Redeemable Cummulative	19000000	1900.00	19000000	1900.00	
Preference Shares of ₹ 100 each	100000	100.00	100000	100.00	
(par value)	19100000	2000.00	19100000	2000.00	
b) Issued and subscribed					
Equity Shares of ₹ 10/- each	13825000	1382.50	13825000	1382.50	
TOTAL	13825000	1382.50	13825000	1382.50	
C) Paid-Up					
Equity Shares of ₹ 10/- each	13825000	1382.46	13825000	1382.46	
Add : Forfeited Shares		0.01		0.01	
(Amount Orginally Paid Up)					
TOTAL	13825000	1382.47	13825000	1382.47	
a) Reconciliation of the number of shares and the	e amount outstanding a	at the beginning a	and at the end of the rep	orting perio	
Equity shares					
At the beginning of the reporting period	13825000	1382.50	13825000	1382.50	
Add: Issued during the period					
Outstanding at the end of the reporting period	13825000	1382.50	13825000	1382.50	

b) Terms/ rights attached to equity shares

The company presently has one class of equity shares having par value of Rs 10/- each. Each holder of equity shares is entitled to one vote per share. The dividend proposed by the Board of Directors is subject to the approval of the shareholders in the ensuing Annual General Meeting and entitlement to dividend to an equity shareholder shall arise after such approval.

In the event of liquidation of the company, the holders of equity shares will be entitled to receive any part of the remaining assets of the company, after distribution of all preferential amounts. The distribution will be in proportion to the number of equity shares held by the shareholder.

The rate of dividend on preference shares will be decided by the Board of directors as and when issued. Preferential shares as and when issued shall have the cumulative right to receive dividend as and when declared and shall have preferential right of repayment of amount of capital.

The company has declared dividend @ 12% (previous year 12%) during the year ended March 31,2015

- c) Detail of Shares held by holding company/ ultimate holding company their subsidiaries and associates There is no holding /ultimate holding company of the company and therefore no subsidiary/associate of holding / ultimate holding company.
- d) Aggregate number and class of share alloted as fully paid-up pursuant to contract(s) without payment being received in cash, bonus shares and shares bought back for the period of five year immediately preceding the balance sheet date:

	As at 31 March 2015 Number of shares	As at 31 March 2014 Number of shares	
Equity shares allotted as fully paid up pursuant to contract (s) without payment being received in cash			
Equity shares allotted as fully paid up by way of bonus shares			
Equity shares bought back by the Company			



e'	Detail of	shares	held by	each	shareholder	holding	more than	າ 5%	shares
•	, Dotail Oi	3114163	nona by	caon	on an enteract	moraning	more than	. 0/0	Jiidico

Class of share / Name of share holder	As at 31 Ma Number of shares held	rch 2015 % holding	As at 31 Ma Number of shares held	arch 2014 % holding
	quity shares		Equity shares	
i) Jagvallabh Parasnath Capital Investment (P) Ltd. ii) Adeep Investment Company iii) Ojesvi Investment & Mercantile Company iv) Lavina Investment & Mercantile Company v) Mood Dealers Pvt. Ltd vi) Achin Investment & Mercantile Company	912751 738245 752700 782150 2060000 717150	6.60 5.34 5.44 5.66 14.90 5.19	912751 738245 752700 782150 2060000 717150	6.60 5.34 5.44 5.66 14.90 5.19
1 Reserves and surplus				
PARTICULARS		31 March 2015 (₹ In Iac)		larch 2014 n lac)
a) Capital reserve				
Balance as per last financial statements i) Capital Subsidies ii) Capital Profit on re-issue of forfeited shares	64.4		64.49 2.09	66.58
b) Capital redemption reserve Balance as per last financial statements		0.01		0.01
c) Securities premium account Balance as per last financial statements		1923.75		1923.75
d) Other reserves				
i) General reserve Balance as per last financial statements	2011.5	0	2011.50	
Less: Depreciation charged to reserve as per Schedule II (Net of Deferred tax) (Refer Note No 38)	114.8	1_		
Closing Balance		1896.69		2011.50
e) Surplus i.e. balance in statement of profit and los	ss			
Balance as per last financial statements	3140.9	7	2072.04	
Add: Profit for the year transferred from statement of profit and loss	nt 979.6	3	1264.08	
Less : Appropriations	4120.6	0	3336.12	
Dividend proposed to be distributed to equity sharehold (₹ 1.20 per share, previous year ₹ 1.20 per share)	ders 165.8	9	165.89	
Tax on Dividend	33.7	8	29.26	_
Net surplus in the statement of profit and loss	199.6	7 3920.93	195.15	3140.97
Total Reserves and surplus		7807.96	-	7142.81
5 Long Term borrowings				
a) Term loans (Secured) From banks	1119.4		1033.77	
Less : Current maturities of long term debt (refer note	11) 344.1	6 775.26	337.83	695.94

PARTICULARS	As at 31 March 2015 (₹ In Iac)		As at 31 March 2014 (₹ In Iac)	
b) Deposits (Unsecured) - From related parties (refer note 42) - From public Less :Current maturities of long term debt (refer note 11)	62.89 154.11 113.24	103.76	60.72 145.90 64.38	142.24
		879.02		838.18

a) Details of security for term loans

- i) Term loans from banks (other than vehicles) are secured by a joint equitable mortgage created or to be created on immovable properties both present and future, situated at Ahmedgarh and Banah in the state of Punjab and hypothecation of whole of movable plant and machinery, machinery spares, tools and accessories and other movable, both present and future (save and except book debts) subject to the charge created or to be created by the company in favour of its bankers for its working capital loans. Term loans from banks are also personally guaranteed by promoter directors of the company.
- ii) Term loans from banks for vehicles are secured by way of hypothecation of vehicles purchased out of such loans.

b) Terms of repayment of term loans from others

- i) Repayment schedule of unsecured loans/deposits from related parties is within period of 3 years and carry interest upto 11 % p.a (Previous year upto 11% p.a)
- ii) Repayment schedule of unsecured loans/deposits from public is within period of 3 years and carry interest upto 11 % p.a (Previous year upto 11% p.a)

c) Terms of repayment of term loans from banks*

₹	in lac	Installment	Outstanding		Peroidicity of re	epayment
Balance as at 31st March 2015	Balance as at 31st March 2014	Current year (No.)	Previous year (No.)	Installment ₹ Lac	Current year	Previous year
566.55	910.00	8	13	70.00	Quarterly	Quarterly
405.49	-	20	-	20.00	Quarterly wef July 15	-
70.92	-	25	-	3.17	Monthly	-
38.91	51.54	31	43	1.43	Monthly	Monthly
3.41	4.94	23	35	0.17	Monthly	Monthly
3.13	5.75	13	25	0.26	Monthly	Monthly
1.44	4.71	5	17	0.30	Monthly	Monthly
1.29	3.33	7	19	0.19	Monthly	Monthly
0.37	1.43	4	16	0.10	Monthly	Monthly
1.72	5.54	5	17	0.35	Monthly	Monthly
5.51	-	24	-	0.26	Monthly	-
5.01	-	25	-	0.22	Monthly	-
4.22	6.71	18	30	0.25	Monthly	Monthly
3.05	4.55	21	33	0.16	Monthly	Monthly
2.61	5.76	9	21	0.30	Monthly	Monthly
2.42	5.07	10	22	0.25	Monthly	Monthly
1.23	2.55	10	22	0.13	Monthly	Monthly
1.21	2.54	10	22	0.13	Monthly	Monthly
0.93	2.65	6	18	0.16	Monthly	Monthly
-	5.34	-	11	0.52	Monthly	Monthly
-	9.37	-	12	0.83	Monthly	Monthly
-	0.26	-	2	0.13	-	Monthly
-	1.73	-	5	0.36	-	Monthly
1119.42	1033.77					

^{*} Figures of term loan stated above in para (a) includes current maturities of long term debt shown separately in Note No. 11



PARTICULARS	As at 31 March 2015 (₹ In Iac)	As at 31 March 2014 (₹ In Iac)
6 Deferred tax liabilities (net)		
Deferred tax liabilities		
Fixed Assets: Impact of difference between tax depreciation and depreciation charged for the financial reporting period		2298.53
Gross deferred tax liability	2503.58	2298.53
Deferred tax assets		
Impact of expenditure charged to the statement of profit and loss in the current year but allowed for tax purposes on payment basis	198.20	164.30
Gross deferred tax asset	198.20	164.30
Deferred tax liability (net)	2305.38	2134.23
7 Other long term liabilities		
Others : Advances against sale of asset	21.89	19.45
Advances against sale of asset		
	21.89	19.45
8 Long term provisions		
Provision for employee benefits :		
- Gratuity (net)	655.57	566.29
- Leave encashment (Refer note 41 (c))	189.26	139.01
	844.83	705.30
9 Short term borrowings		
Loans repayable on demand		
- From banks		
Secured	2537.47	2578.02
Unsecured		600.19
- From others		
Unsecured (from related parties (refer note 42))	316.42	56.50
Deposits (Unsecured)		
- From related parties (refer note 42)	92.18	83.50
- From public	67.84	131.20
	3013.91	3449.41

a) Details of security of loans repayable on demand (secured)

- i) Secured loans repayable on demand from banks for working capital (₹ 2142.10 lacs, previous year ₹ 1149.78 lacs) are secured by hypothecation of stocks of raw materials, finished goods, bills receivables, book debts and all other movable assets of the company and further secured by way of second charge on the immovable assets situated at village Banah and at Ahmedgarh and also personally guaranteed by the two promotor directors of the company.
- ii) Secured loans repayable on demand from banks against overdraft limit (₹ 395.37 lacs, previous year ₹ 1428.24 lacs) are secured by lien on current investments.



DARTICIU ARC	As at 31 March 2015	As at 31 March 2014
PARTICULARS	(₹ In Iac)	(₹ In Iac)

b) Terms of repayment of short term borrowings

- i) Working capital borrowings from banks are repayable on demand and carry interest upto 2.80% over base rate (Previous year 3% over base rate).
- ii) Unsecured loans from related parties repayable within one year carry interest upto 11% p.a (Previous year upto 11% p.a).
- iii) Unsecured loans from public repayable within one year carry interest upto 11% p.a (Previous year upto 11% p.a).

10 Trade payables

Acceptances Other than acceptances	721.24 3075.49	574.66 4001.61
	3796.73	4576.27
11 Other current liabilities		
a) Current maturities of Long term debt* b) Interest accrued but not due on borrowings c) Interest accrued and due on borrowings d) Unclaimed dividend e) Other payables -Statutory remittances** -Due to Employees -Expense payable	457.40 24.59 1.57 12.84 139.60 448.32 314.05	402.21 22.90 1.08 5.48 135.90 431.70
-Expense payable -Payable on purchases of fixed assets -Advances from customers	136.71 715.33 2250.41	388.65 112.45 818.25 2318.62

^{*}Current maturities of Long term debt includes ₹ 100.06 lacs (Previous year: ₹ 43.84 lacs) as deposits from public, and ₹13.18 lacs (Previous year: ₹ 20.54 lacs) as deposits from related parties, also refer (note no. 5(a) and (b))}

12 Short term provisions

Provision for employee benefits :		
Leave encashment	81.42	83.40
Other Provisions		
i) Provision for proposed dividend on equity shares	165.89	165.89
ii) Provision for tax on Proposed dividend	33.78	28.19
iii) Provision for Income tax (net of advance tax of ₹ 1382.33 lacs)	16.66	33.22
(previous year ₹ 1193.33 lacs)		
,	297.75	310.70



 $^{^{\}star\star} Statutory \, remittance \, includes \, contribution \, to \, provident \, fund \, and \, ESIC, \, tax \, at \, source, \, excise \, duty, \, vat, \, service \, tax \, etc.$

13 Fixed Assets	(₹ In Iac)

		GROS	SS BLOCK		
	Balance As at 01 April 2014	Additions	Dispos al of assets	Other Adjustment	Balance As at 31 March 2015
A Tangible assets					
a) Free hold land*	398.71	0.00	16.96	0.00	381.75
b) Lease hold land	0.70	0.00	0.00	0.00	0.70
c) Buildings	2306.21	40.44	10.21	0.00	2336.44
d) Plant and equipments	18615.76	1611.59	40.92	0.00	20186.43
e) Office equipment	148.79	8.59	9.31	0.00	148.07
f) Furniture and fixtures	108.57	5.27	11.19	0.00	102.65
g) Vehicles	663.67	226.17	14.28	0.00	875.56
Total (A)	22242.41	1892.06	102.87	0.00	24031.60
3 Intangible Assets					
Computer Software	27.87	0.00	0.00	0.00	27.87
Total (B)	27.87	0.00	0.00	0.00	27.87
Grand Total (A + B)	22270.28	1892.06	102.87	0.00	24059.47
Previous year	21174.69	1158.16	62.57	0.00	22270.28

		ACCUMULAT	TED DEPRECI	ATION/AM	ORTISATIO	N	NET B	LOCK
		Balance as at 01 April 2014	Deprecaition / amortisation expenses for the year		Tfd. to Retained Earning/Def Tax Liab. \$	Balance as at 31 March 2015	As at 31 March 2015	As at 31 March 2014
A.	Tangible assets							
	a) Free hold land	0.00	0.00	0.00	0.00	0.00	381.75	398.71
	b) Lease hold land	0.18	0.01**	0.00	0.00	0.19	0.51	0.52
	c) Buildings	837.55	111.42	5.15	112.59	1056.41	1280.03	1468.66
	d) Plant and equipments	9802.90	480.37	24.95	42.71	10301.03	9885.40	8812.86
	e) Office equipment	103.44	14.48	8.48	14.38	123.82	24.25	45.35
	f) Furniture and fixtures	66.68	7.64	10.68	1.10	64.74	37.91	41.89
	g) Vehicles	200.50	106.41 #	8.65	4.80	303.06	572.50	463.17
	Total (A)	11011.25	720.33	57.91	175.58	11849.25	12182.35	11231.16
В.	Intangible Assets							
	Computer Software	25.69	0.33	0.00	0.00	26.02	1.85	2.18
	Total (B)	25.69	0.33	0.00	0.00	26.02	1.85	2.18
	Grand Total(A+B)	11036.94	720.66	57.91	175.58	11875.27	12184.20	11233.34
	Previous year	10139.02	935.81	37.90	0.00	11036.94	11233.34	

Notes

- * Includes ₹ 35.09 lacs being the cost of land exchanged with the forest department land for providing an open drain for carrying effluent.
 **Represents proportionate premium ₹ 823/- (Previous year ₹ 823/-) for acquisition of lease hold land being amortised over the period of
- 3 # Net of Depreciation for earlier year ₹ 2.42 lac written back
- Intangible assets are not internally generated.
- 5 \$ Refer Note No. 38



- SHREYANS INDUSTRIES LIMITED -

## As at 31 March 2015 (₹ In Iac) ## Non current investments a) Trade (At cost unless otherwise stated) Investments in equity instruments of associates i) Quoted 1280000 (Previous year 1980000) equity shares of M/s Adinath Textiles Limited of ₹ 10 each fully paid up Less: Provision for diminution in value of Investment 203.50 314.80 b) Others (At cost unless otherwise stated) Investment in equity instruments i) Quoted 900 (Previous year 180 of ₹ 10/- each) equity shares of M/s Cicic Bank Ltd of ₹ 2/- each fully paid-up So (previous year 50) equity shares of Himachal Fibres 10 (Lici Bank Ltd of ₹ 2/- each fully paid-up So (previous year 50) equity shares of Himachal Fibres 10 (Previous year 50) equity shares of Shiva Papers Ltd 10 (₹ 10/- each fully paid-up Less: Provision for diminution in value of Investment 10 (₹ 10/- each fully paid-up Less: Provision for diminution in value of Investment 10 (₹ 10/- each fully paid-up Less: Provision for diminution in value of Investment 10 (₹ 10/- each fully paid-up Less: Provision for diminution in value of Investment 10 (₹ 10/- each fully paid-up Less: Provision for diminution in value of Investment 10 (₹ 10/- each fully paid-up Less: Provision for diminution in value of Investment 10 (Previous year 50) equity shares of Atlangabad 10 (Previous year 50) equity shares of Pashupati Spng. 10 (Previous year 50) equity shares of Pashupati Spng. 10 (Previous year 6) equity shares of Pashupati Spng. 10 (Previous year 7) equity shares of Pashupati Spng. 10 (Previous year 1) equity shares of Pashupati Spng. 10 (Previous year 1) equity shares of Pashupati Spng. 10 (Previous year 1) equity shares of Pashupati Spng. 10 (Previous year 1) equity share of The Karnal 10 (Previous year 1) equity share of The Karnal 10 (Previous year 1) equity share of The Karnal 10 (Previous year 1) equity sha	SHKETANS		BIKI	ed Liivi	1150
a) Trade (At cost unless otherwise stated) Investments in equity instruments of associates i) Quoted 1280000 (Previous year 1980000) equity shares of M/s Adinah Taxtilies Limited of ₹ 10 each fully paid up Less: Provision for diminution in value of Investment 203.50	PARTICULARS				
Newstments in equity instruments of associates 1) Quoted 1280000 (Previous year 1980000) equity shares of M/s 203.50 314.80	4 Non current investments				
Quoted 1280000 (Previous year 1980000) equity shares of M/s Adinath Textilies Limited of ₹ 10 each fully paid up Less: Provision for diminution in value of Investment 203.50 314.80 D) Others (At cost unless otherwise stated) Investment in equity instruments Quoted D00 (Previous year 180 of ₹ 10/- each (pulty shares of CICIC Bank Ltd of ₹ 2/- each fully paid-up S00 (Previous year 50) equity shares of Himachal Fibres 0.02 0.02 Less: Provision for diminution in value of Investment 0.01 0.01 of ₹ 10/- each fully paid-up 0.01 Less: Provision for diminution in value of Investment 0.01 0.01 of ₹ 10/- each fully paid-up 0.01 0.01 Less: Provision for diminution in value of Investment 0.01 0.01 50 (Previous year 50) equity shares of Shiva Papers Ltd 0.01 0.01 50 (Previous year 50) equity shares of Privadarshani Spa & Weaving Mills of ₹ 10/- each fully paid-up 0.01 0.01 Less: Provision for diminution in value of Investment 0.01 0.01 50 (Previous year 50) equity shares of Pashupati Spng. 0.03 0.03 50 (Previous year 50) equity shares of Pashupati Spng. 0.03 0.03 50 (Previous year 50) equity shares of Pashupati Spng. 0.03 0.03 50 (Previous year 50) equity shares of Pashupati Spng. 0.03 0.03 50 (Previous year 50) equity shares of Pashupati Spng. 0.03 0.03 50 (Previous year 50) equity shares of The Karnal 0.00 0.00 50 (Previous year 1) equity shares of The Karnal 0.00 0.00 50 (Previous year 1) equity shares of The Karnal 0.00 0.00 50 (Previous year 1) equity shares of The Karnal 0.00 0.00 50 (Previous year 1) equity shares of The Karnal 0.00 0.00 50 (Previous year 1) equity shares of Sphala year 0.00 0.00	a) Trade (At cost unless otherwise stated)				
1/280000 (Previous year 1980000) equity shares of M/s Adnah Textiles Limited of ₹ 10 each fully paid up Less: Provision for diminution in value of Investment 203.50 314.80 314.80 b) Others (At cost unless otherwise stated)	Investments in equity instruments of associates				
Adinath Textiles Limited of ₹ 10 each fully paid up Less: Provision for diminution in value of Investment 203.50 314.80 b) Others (At cost unless otherwise stated) Investment in equity instruments 0.00 fervious year 180 of ₹ 10/- each (Iuly paid-up S0 (previous year 50) equity shares of Himachal Fibres 0.02 0.02 Lid of ₹ 10/- each fully paid-up Less: Provision for diminution in value of Investment 0.01 0.01 50 (Previous year 50) equity shares of Shiva Papers Ltd 0.01 0.01 50 (Previous year 50) equity shares of Priyadarshani Spg & Weaving Mills of ₹ 10/- each fully paid-up 0.01 Less: Provision for diminution in value of Investment 0.01 0.01 50 (Previous year 50) equity shares of Priyadarshani Spg & Weaving Mills of ₹ 10/- each fully paid-up 0.01 0.01 Less: Provision for diminution in value of Investment 0.01 0.01 50 (Previous year 50) equity shares of Priyadarshani Spg & Weaving Mills of ₹ 10/- each fully paid-up 0.02 0.02 Less: Provision for diminution in value of Investment 0.02 0.02 50 (Previous year 50) equity shares of Pashupati Spng. 0.03 0.03 50 (Previous year 50) equity shares of Pashupati Spng. 0.03 0.03 50 (Previous year 50) equity shares of Pashupati Spng. 0.03 0.03 50 (Previous year 50) equity shares of Pashupati Spng. 0.03 0.03 50 (Previous year 50) equity shares of Pashupati Spng. 0.03 0.03 51 (Previous year 1) equity shares of The Karnal 0.00 0.00 0.00 52 (Previous year 1) equity shares of Raheja Chamber 0.01 0.01 51 (Previous year 1) equity shares of Raheja Chamber 0.01 0.01 51 (Previous year 1) equity shares of Raheja Chamber 0.01 0.01 52 (Previous year 30 (Previous year 3					
Less: Provision for diminution in value of Investment b) Others (At cost unless otherwise stated) Investment in equity instruments i) Quoted 900 (Previous year 180 of ₹ 10/- each) equity shares of 10(CIG Bank Ltd of ₹ 2/- each fully paid-up 50 (previous year 50) equity shares of Himachal Fibres 10(each fully paid-up) Less: Provision for diminution in value of Investment 50 (Previous year 50) equity shares of Priyadarshani 50g (Previous year 50) equity shares of Aurangabad 0.01 0.01		203.50		314.80	
b) Others (At cost unless otherwise stated) Investment in equity instruments i) Quoted 900 (Previous year 180 of ₹ 10/- each) equity shares of (ICICI Bank Ltd of ₹ 2/- each fully paid-up 50 (previous year 50) equity shares of Himachal Fibres 50 (previous year 50) equity shares of Himachal Fibres 50 (Previous year 50) equity shares of Shiva Papers Ltd 61 ₹ 10/- each fully paid-up 10		203 50		21490	
Investment in equity instruments 1) Quoted 300 (Previous year 180 of ₹ 10/- each) equity shares of 0.13 0.13 0.13 0.13 0.13 0.13 0.13 0.13 0.13 0.13 0.13 0.13 0.13 0.13 0.13 0.13 0.13 0.13 0.13 0.13 0.13 0.13 0.13 0.13 0.13 0.13 0.13 0.13 0.13 0.13 0.13 0.13 0.13 0.13 0.13 0.13 0.13 0.13 0.13 0.13 0.13 0.13 0.13 0.13 0.13 0.13 0.13 0.13 0.13 0.13 0.13 0.13 0.13 0.13 0.13 0.13 0.13 0.13 0.13 0.13 0.13 0.13 0.13 0.13 0.13 0.13 0.13 0.13 0.13 0.13 0.13 0.13 0.13 0.13 0.13 0.13 0.13 0.13 0.13 0.13 0.13 0.13 0.13 0.13 0.13 0.13 0.13 0.13 0.13 0.13 0.13 0.13 0.13 0.13 0.13 0.13 0.13 0.13 0.13 0.13 0.13 0.13 0.13 0.13 0.13 0.13 0.13 0.13 0.13 0.13 0.13 0.13 0.13 0.13 0.13 0.13 0.13 0.13 0.13 0.13 0.13 0.13 0.13 0.13 0.13 0.13 0.13 0.13 0.13 0.13 0.13 0.13 0.13 0.13 0.13 0.13 0.13 0.13 0.13 0.13 0.13 0.13 0.13 0.13 0.13 0.13 0.13 0.13 0.13 0.13 0.13 0.13 0.13 0.13 0.13 0.13 0.13 0.13 0.13 0.13 0.13 0.13 0.13 0.13 0.13 0.13 0.13 0.13 0.13 0.13 0.13 0.13 0.13 0.13 0.13 0.13 0.13 0.13 0.13 0.13 0.13 0.13 0.13 0.13 0.13 0.13 0.13 0.13 0.13 0.13 0.13 0.13 0.13 0.13 0.13 0.13 0.13 0.13 0.13 0.13 0.13 0.13 0.13 0.13 0.13 0.13 0.13 0.13 0.13 0.13 0.13 0.13 0.13 0.13 0.13 0.13 0.13 0.13 0.13 0.13 0.13 0.13 0.13 0.13 0.13 0.13 0.13 0.13 0.13 0.13 0.13 0.13 0.13 0.13 0.13 0.13 0.13 0.13 0.13 0.13 0.13 0.13 0.13 0.13 0.13 0.13 0.13 0.13 0.13 0.13 0.13 0.13 0.13 0.13 0.13 0.13 0.13 0.13 0.13 0.13 0.13 0.13 0.13 0.13 0.13 0.13 0.13 0.13 0.13 0.13 0.13 0.13 0.13 0.13 0.13 0.13 0.13	Ecss. 1 Tovision for diffill dition in value of investment	203.30		314.00	
Quoted 900 (Previous year 180 of ₹ 10/- each) equity shares of 0.13 0.13	b) Others (At cost unless otherwise stated)				
900 (Previous year 180 of ₹ 10/- each) equity shares of ICICI Bank Ltd of ₹ 2/- each fully paid-up SO (previous year 5.0) equity shares of Himachal Fibres	Investment in equity instruments				
CICI Bank Ltd of ₹ 2/- each fully paid-up S0 (previous year 50) equity shares of Himachal Fibres S0 S0 S0 S0 S0 S0 S0 S	i) Quoted		0.10		0.10
50 (previous year 50) equity shares of Himachal Fibres 0.02 0.02			0.13		0.13
Less: Provision for diminution in value of Investment O.02		0.00		0.00	
Less: Provision for diminution in value of Investment 50 (Previous year 50) equity shares of Shiva Papers Ltd 50 (Previous year 50) equity shares of Priyadarshani Spg & Weaving Mills of ₹ 10/- each fully paid-up Less: Provision for diminution in value of Investment 50 (Previous year 50) equity shares of Priyadarshani Spg & Weaving Mills of ₹ 10/- each fully paid-up Less: Provision for diminution in value of Investment 50 (Previous year 50) equity shares of Aurangabad Paper Mill Ltd of ₹ 10/- each fully paid-up Less: Provision for diminution in value of Investment 50 (Previous year 50) equity shares of Pashupati Spng. & Weaving Ltd of ₹ 10/- each fully paid-up Less: Provision for diminution in value of Investment 10 (Previous year 50) equity share of The Karnal Co-operative Sugar Ltd. of ₹ 100/- each fully paid-up Less: Provision for diminution in value of Investment 10 (Previous year 1) equity share of The Karnal Co-operative Sugar Ltd. of ₹ 100/- each fully paid-up Less: Provision for diminution in value of Investment 50 (Previous year 50) equity shares of The Karnal 50 (Previous year 50) equity shares of Pashupati Spng. 50 (Previous year 50) equity shares of Pashupati Spng. 50 (Previous year 50) equity shares of Pashupati Spng. 50 (Previous year 50) equity shares of Pashupati Spng. 50 (Previous year 50) equity shares of Pashupati Spng. 50 (Previous year 50) equity shares of Pashupati Spng. 50 (Previous year 50) equity shares of Pashupati Spng. 50 (Previous year 50) equity shares of Pashupati Spng. 50 (Previous year 50) equity shares of Pashupati Spng. 50 (Previous year 50) equity shares of Pashupati Spng. 50 (Previous year 50) equity shares of Pashupati Spng. 50 (Previous year 50) equity shares of Pashupati Spng. 50 (Previous year 50) equity shares of Pashupati Spng. 50 (Previous year 50) equity shares of Pashupati Spng. 50 (Previous year 50) equity shares of Pashupati Spng. 50 (Previous year 50) equity shares of Pashupati Spng. 50 (Previous year 50) equity shares of Pash		0.02		0.02	
SO (Previous year 50) equity shares of Shiva Papers Ltd 0.01 0.01 0.01 0.01 0.01 0.01 0.01 0.01 0.01 0.01 0.01 0.01 0.01 0.01 0.01 0.01 0.01 0.01 0.01 0.01 0.01 0.01 0.01 0.01 0.01 0.01 0.01 0.01 0.01 0.01 0.01 0.01 0.01 0.01 0.01 0.01 0.01 0.01 0.01 0.01 0.01 0.01 0.01 0.01 0.01 0.01 0.01 0.01 0.01 0.01 0.01 0.01 0.01 0.01 0.01 0.01 0.01 0.01 0.01 0.01 0.01 0.01 0.01 0.01 0.01 0.01 0.01 0.01 0.01 0.01 0.01 0.01 0.01 0.01 0.02 0.02 0.02 0.02 0.02 0.02 0.02 0.02 0.02 0.02 0.02 0.02 0.02 0.02 0.02 0.02 0.02 0.03 0.03 0.03 0.03 0.03 0.03 0.03 0.03 0.03 0.03 0.03 0.03 0.03 0.03 0.03 0.03 0.03 0.03 0.03 0.03 0.03 0.03 0.03 0.03 0.03 0.03 0.03 0.03 0.03 0.03 0.03 0.03 0.03 0.03 0.03 0.03 0.03 0.03 0.03 0.03 0.03 0.03 0.03 0.03 0.03 0.03 0.03 0.03 0.03 0.03 0.03 0.03 0.03 0.03 0.03 0.03 0.03 0.03 0.03 0.03 0.03 0.03 0.03 0.03 0.03 0.03 0.03 0.03 0.03 0.03 0.03 0.03 0.03 0.03 0.03 0.03 0.03 0.03 0.03 0.03 0.03 0.03 0.03 0.03 0.03 0.03 0.03 0.03 0.03 0.03 0.03 0.03 0.03 0.03 0.03 0.03 0.03 0.03 0.03 0.03 0.03 0.03 0.03 0.03 0.03 0.03 0.03 0.03 0.03 0.03 0.03 0.03 0.03 0.03 0.03 0.03 0.03 0.03 0.03 0.03 0.03 0.03 0.03 0.03 0.03 0.03 0.03 0.03 0.03 0.03 0.03 0.03 0.03 0.03 0.03 0.03 0.03 0.03 0.03 0.03 0.03 0.03 0.03 0.03 0.03 0.03 0.03 0.03 0.03 0.03 0.03 0.03 0.03 0.03 0.03 0.03 0.03 0.03 0.03 0.03 0.03 0.03 0.03 0.03 0.03 0.03 0.03 0.03 0.03 0.03 0.03 0.03 0.03 0.03 0.03 0.03 0.03 0.03 0.03 0.03 0.03 0.03 0.03 0.03 0.03 0.03 0.03 0.03 0.03 0.03 0.03 0.03 0.03	, , , , , , , , , , , , , , , , , , ,	0.02		0.02	
of ₹ 10/- each fully paid-up Less: Provision for diminution in value of Investment 50 (Previous year 50) equity shares of Priyadarshani Spg & Weaving Mills of ₹ 10/- each fully paid-up Less: Provision for diminution in value of Investment 50 (Previous year 50) equity shares of Aurangabad 0.02 2.002 Paper Mill Ltd of ₹ 10/- each fully paid-up Less: Provision for diminution in value of Investment 50 (Previous year 50) equity shares of Pashupati Spng. 8. Weaving Ltd of ₹ 10/- each fully paid-up Less: Provision for diminution in value of Investment 0.02 0.03 0.03 0.03 0.03 0.03 0.03 0.03					
Less: Provision for diminution in value of Investment 50 (Previous year 50) equity shares of Priyadarshani 5pg & Weaving Mills of ₹ 10/- each fully paid-up 10.01		0.01		0.01	
50 (Previous year 50) equity shares of Priyadarshani Spg & Weaving Mills of ₹ 10/- each fully paid-up Less: Provision for diminution in value of Investment 50 (Previous year 50) equity shares of Aurangabad 20.02 Paper Mill Ltd of ₹ 10/- each fully paid-up Less: Provision for diminution in value of Investment 50 (Previous year 50) equity shares of Pashupati Spng. 50 (Previous year 50) equity shares of Pashupati Spng. 50 (Previous year 50) equity shares of Pashupati Spng. 50 (Previous year 50) equity shares of Pashupati Spng. 50 (Previous year 50) equity shares of Pashupati Spng. 50 (Previous year 1) equity share of The Karnal 50 (Previous year 1) equity share of The Karnal 50 (Previous year 1) equity shares of Pashupati-up Less: Provision for diminution in value of Investment 50 (Previous year 1) equity shares of Raheja Chamber 50 (Previous year 5) equity shares of Raheja Chamber 50 (Previous year 5) equity shares of Raheja Chamber 50 (Previous year 23500) equity shares of 50 (Prev		0.01		0.01	
Spg & Weaving Mills of ₹ 10/- each fully paid-up		0.01		0.01	
50 (Previous year 50) equity shares of Aurangabad Paper Mill Ltd of ₹ 10/- each fully paid-up Less: Provision for diminution in value of Investment 0.02 0.02	Spg & Weaving Mills of ₹ 10/- each fully paid-up	0.01		0.01	
Paper Mill Ltd of ₹ 10/- each fully paid-up Less: Provision for diminution in value of Investment 50 (Previous year 50) equity shares of Pashupati Spng. 0.03 8. Weaving Ltd of ₹ 10/- each fully paid-up Less: Provision for diminution in value of Investment 0.03 0.00 0.00 0.00 0.00 0.00 0.00 0.0		0.01			
Less: Provision for diminution in value of Investment 50 (Previous year 50) equity shares of Pashupati Spng. Weaving Ltd of ₹ 10/- each fully paid-up Less: Provision for diminution in value of Investment 0.03 0.03 01 (Previous year 1) equity share of The Karnal 0.00 0.00 Co-operative Sugar Ltd. of ₹ 100/- each fully paid-up Less: Provision for diminution in value of Investment 0.00 0.00 Co-operative Sugar Ltd. of ₹ 100/- each fully paid-up Less: Provision for diminution in value of Investment 0.00 0.00 Co-operative Sugar Ltd. of ₹ 50/- each fully paid-up Less: Provision for diminution in value of Investment 0.00 0.00 ii) Unquoted 5 (Previous year 5) equity shares of Raheja Chamber Premises Society Ltd. of ₹ 50/- each 23500 (Previous year 23500) equity shares of Fountain Tie Up (P) Ltd. of ₹ 10/- each fully paid-up 2.02 1. Aggregate amount of Quoted Investments 2.04 43.82 3. Aggregate amount of Unquoted Investments 2.04 43.82 3. Aggregate amount of Unquoted Investments 2.05 1.89 4. Aggregate provision made for diminution in value of Investments 2.07 3.49 4. Aggregate provision made for diminution in value of Investments 2.08 307.33 301.05 5 Long term loans and advances (Unsecured considered good) Capital advances Balance with Government authorities 92.51 92.51 92.51 92.51 92.51 92.51 92.51 92.51 92.51 92.51 92.51 92.51 92.51 92.51 92.51 92.51 92.51 92.51 92.51 92.51 92.51 92.51 92.51 92.51 92.51 92.51 92.51 92.51 92.51 92.51 92.51 92.51 92.51 92.51 92.51 92.51 92.51 92.51 92.51 92.51 92.51 92.51 92.51 92.51 92.51 92.51 92.51 92.51 92.51 92.51 92.51 92.51 92.51 92.51 92.51 92.51 92.51 92.51 92.51 92.51 92.51 92.51 92.51 92.51 92.51 92.51 92.51 92.51 92.51 92.51 92.51 92.51 92.51 92.51 92.51 92.51 92.51 92.51 92.51 92.51 92.51 92.51 92.51 92.51 92.51 92.51 92.51 92.51 92.51 92.51 92.51 92.51 92.51 92.51 92.51 92.51 92.51 92.51 92.51 92.51 92.51 92.51 92.51 92.51 92.51 92.51 92.51 92.51 92.51 92.51 92.51 92.51 92.51 92.51 92.51 92.51 92.51 92.51 92.51 92.51 92.51 92.51 92.51 92.51 92.51 92	, , , , , , , , , , , , , , , , , , , ,	0.02		0.02	
50 (Previous year 50) equity shares of Pashupati Spng.				0.00	
& Weaving Ltd of ₹ 10/- each fully paid-up Less: Provision for diminution in value of Investment 0.03 0.03 01 (Previous year 1) equity share of The Karnal 0.00 0.00 0.00 Co-operative Sugar Ltd. of ₹ 100/- each fully paid-up 0.00 .					
Less: Provision for diminution in value of Investment 01 (Previous year 1) equity share of The Karnal 0.00 Co-operative Sugar Ltd. of ₹ 100/- each fully paid-up Less: Provision for diminution in value of Investment 0.00 ii) Unquoted 5 (Previous year 5) equity shares of Raheja Chamber Premises Society Ltd. of ₹ 50/- each 23500 (Previous year 23500) equity shares of Fountain Tie Up (P) Ltd. of ₹ 10/- each fully paid-up 1. Aggregate amount of Quoted Investments 2. Market Value of Quoted Investments 2. Aggregate amount of Unquoted Investments 2. Aggregate amount of Unquoted Investments 2. Aggregate provision made for diminution in value of Investments 2. Aggregate provision made for diminution in value of Investments 2. Long term loans and advances (Unsecured considered good) Capital advances Balance with Government authorities 2. Balance with Government authorities 3. Aggregate amount of Ungoted Investments 3. Aggreg		0.03		0.03	
0.10 (Previous year 1) equity share of The Karnal Co-operative Sugar Ltd. of ₹ 100/- each fully paid-up Less: Provision for diminution in value of Investment 0.00 0.00 0.00 0.00 0.00 0.00 0.00 0.00 0.00 0.00 0.00 0.00 0.00 0.00 0.00 0.00 0.00 0.00 0.00 0.00 0.00 0.00 0.00 0.00 0.00 0.00 0.00 0.00 0.00 0.00 0.00 0.00 0.00 0.00 0.00 0.00 0.00 0.00 0.00 0.00 0.00 0.00 0.00 0.00 0.00 0.00 0.00 0.00 0.00 0.00 0.00 0.00 0.00 0.00 0.00 0.00 0.00 0.00 0.00 0.00 0 0.00 0.00 0.00 0.00 0.00 0.00 0.00 0.00 0.00 0.00 0.00 0.00 0.00 0.00 0.00 0.00 0.00 0.00 0.00 0.00 0.00 0.00 0.00 0.00 0.00 0.00 0.00 0.00 0.00 0.00 0.00 0.00 0.00 0.00 0.00 0 0.00 0.00 0.00 0.00 0.00 0.00 0.00 0.00 0.00 0.00 0.00 0.00 0.00 0.00 0.00 0.00 0.00 0.00 0.00 0.00 0.00 0.00 0.00 0.00 0.00 0.00 0.00 0.00 0.00 0.00 0.00 0.00 0.00 0.00 0.00 0 0.00 0.00 0.00 0.00 0.00 0.00 0.00 0.00 0.00 0.00 0.00 0.00 0.00 0.00 0.00 0.00 0.00 0.00 0.00 0.00 0.00 0 0.00 0.00 0.00 0.00 0.00 0.00 0.00 0.00 0.00 0.00 0.00 0.00 0.00 0.00 0.00 0.00 0.00 0.00 0.00 0.00 0.00 0.00 0.00 0.00 0.00 0.00 0.00 0.00 0.00 0.00 0.00 0.00 0.00 0.00 0.00 0.00 0.00 0.00 0.00 0.00 0.00 0.00 0.00 0.00 0.00 0.00 0.00 0.00 0.00 0 0.00 0.00 0.00 0.00 0.00 0.00 0.00		0.03		0.03	
Co-operative Sugar Ltd. of ₹ 100/- each fully paid-up Less: Provision for diminution in value of Investment 0.00					
ii) Unquoted 5 (Previous year 5) equity shares of Raheja Chamber Premises Society Ltd. of ₹ 50/- each 23500 (Previous year 23500) equity shares of Fountain Tie Up (P) Ltd. of ₹ 10/- each fully paid-up 1. Aggregate amount of Quoted Investments 2. Market Value of Quoted Investments 2. Market Value of Quoted Investments 3. Aggregate amount of Unquoted Investments 4. Aggregate provision made for diminution in value of Investments 5. Long term loans and advances (Unsecured considered good) Capital advances (Unsecured considered good) Balance with Government authorities 92.51 Security deposits PSPCL Others 139.08 135.94 Others 139.08 135.94 Prepaid expenses 16.25 15.34 MAT credit entitlement 107.20 669.06 553.05	Co-operative Sugar Ltd. of ₹ 100/- each fully paid-up				
5 (Previous year 5) equity shares of Raheja Chamber 0.01 0.01 Premises Society Ltd. of ₹ 50/- each 1.88 1.88 23500 (Previous year 23500) equity shares of Fountain Tie Up (P) Ltd. of ₹ 10/- each fully paid-up 1.88 1.88 1. Aggregate amount of Quoted Investments 203.73 315.03 2. Market Value of Quoted Investments 22.04 43.82 3. Aggregate amount of Unquoted Investments 1.89 1.89 4. Aggregate provision made for diminution in value of Investments 203.60 314.90 5 Long term loans and advances (Unsecured considered good) 307.33 301.05 Capital advances 307.33 301.05 Balance with Government authorities 92.51 92.51 Security deposits 92.51 92.51 PSPCL 139.08 135.94 Others 3.92 4.92 Loans and advances to employees 2.77 3.29 Prepaid expenses 16.25 15.34 MAT credit entitlement 107.20 669.06 553.05	Less: Provision for diminution in value of Investment	0.00		0.00	
5 (Previous year 5) equity shares of Raheja Chamber 0.01 0.01 Premises Society Ltd. of ₹ 50/- each 1.88 1.88 23500 (Previous year 23500) equity shares of Fountain Tie Up (P) Ltd. of ₹ 10/- each fully paid-up 1.88 1.88 1. Aggregate amount of Quoted Investments 203.73 315.03 2. Market Value of Quoted Investments 22.04 43.82 3. Aggregate amount of Unquoted Investments 1.89 1.89 4. Aggregate provision made for diminution in value of Investments 203.60 314.90 5 Long term loans and advances (Unsecured considered good) 307.33 301.05 Capital advances 307.33 301.05 Balance with Government authorities 92.51 92.51 Security deposits 92.51 92.51 PSPCL 139.08 135.94 Others 3.92 4.92 Loans and advances to employees 2.77 3.29 Prepaid expenses 16.25 15.34 MAT credit entitlement 107.20 669.06 553.05	ii) Unquoted				
Premises Society Ltd. of ₹ 50/- each 23500 (Previous year 23500) equity shares of 1.88 1.88 Fountain Tie Up (P) Ltd. of ₹ 10/- each fully paid-up 2.02 2.02 1. Aggregate amount of Quoted Investments 203.73 315.03 2. Market Value of Quoted Investments 22.04 43.82 3. Aggregate amount of Unquoted Investments 1.89 1.89 4. Aggregate amount of Unquoted Investments 203.60 314.90 5 Long term loans and advances 203.60 314.90 5 Long term loans and advances 307.33 301.05 Capital advances 307.33 301.05 Balance with Government authorities 92.51 92.51 Security deposits 139.08 135.94 Others 3.92 4.92 Loans and advances to employees 2.77 3.29 Prepaid expenses 16.25 15.34 MAT credit entitlement 107.20 669.06 553.05	5 (Previous year 5) equity shares of Raheja Chamber		0.01		0.01
Fountain Tie Up (P) Ltd. of ₹ 10/- each fully paid-up 2.02 1. Aggregate amount of Quoted Investments 2. Market Value of Quoted Investments 2. Market Value of Quoted Investments 2. Market Value of Quoted Investments 3. Aggregate amount of Unquoted Investments 4. Aggregate provision made for diminution in value of Investments 5. Long term loans and advances (Unsecured considered good) Capital advances (Unsecured with Government authorities 8 Jalance with Government authorities 8 PSPCL Others 139.08 135.94 Others 139.08 135.94 Others 100.25 100.25 115.34 MAT credit entitlement 107.20 100.26 100.26 100.27 100.20 100.20 100.20 100.20 100.20 100.20 100.20 100.20 100.20 100.20 100.20 100.20 100.20 100.20 100.20 100.20 100.20 100.20 100.20 100.20 100.20 100.20 100.20 100.20 100.20 100.20 100.20 100.20 100.20 100.20 100.20 100.20 100.20 100.20 100.20 100.20 100.20 100.20 100.20 100.20 100.20 100.20 100.20 100.20 100.20 100.20 100.20 100.20 100.20 100.20 100.20 100.20 100.20 100.20 100.20 100.20 100.20 100.20 100.20 100.20 100.20 100.20 100.20 100.20 100.20 100.20 100.20 100.20 100.20 100.20 100.20 100.20 100.20 100.20 100.20 100.20 100.20 100.20 100.20 100.20 100.20 100.20 100.20 100.20 100.20 100.20 100.20 100.20 100.20 100.20 100.20 100.20 100.20 100.20 100.20 100.20 100.20 100.20 100.20 100.20 100.20 100.20 100.20 100.20 100.20 100.20 100.20 100.20 100.20 100.20 100.20 100.20 100.20 100.20 100.20 100.20 100.20 100.20 100.20 100.20 100.20 100.20 100.20 100.20 100.20 100.20 100.20 100.20 100.20 100.20 100.20 100.20 100.20 100.20 100.20 100.20 100.20 100.20 100.20 100.20 100.20 100.20 100.20 100.20 100.20 100.20 100.20 100.20 100.20 100.20 100.20 100.20 100.20 100.20 100.20 100.20 100.20 100.20 100.20 100.20 100.20 100.20 100.20 100.20 100.20 100.20 100.20 100.20 100.20 100.20 100.20 100.20 100.20 100.20 100.20 100.20 100.20 100.20 100.20 100.20 100.20 100.20 100.20 100.20 100.20 100.20 100.20 100.20 100.20 100.20 100.20 100.20 100.20 100.20 100.20 100.20 100.20 100.20 100.20 100.20 100.20 100.20 100.20 100.20 100.2					
1. Aggregate amount of Quoted Investments 203.73 315.03 2. Market Value of Quoted Investments 22.04 43.82 3. Aggregate amount of Unquoted Investments 1.89 1.89 4. Aggregate provision made for diminution in value of Investments 203.60 314.90 5 Long term loans and advances (Unsecured considered good) Capital advances 307.33 301.05 Balance with Government authorities 92.51 92.51 Security deposits PSPCL 139.08 135.94 Others 3.92 4.92 Loans and advances to employees 2.77 3.29 Prepaid expenses 16.25 15.34 MAT credit entitlement 107.20 669.06 553.05	, , , ,		1.88		1.88
1. Aggregate amount of Quoted Investments 2. Market Value of Quoted Investments 2. Market Value of Quoted Investments 3. Aggregate amount of Unquoted Investments 4. Aggregate provision made for diminution in value of Investments 5. Long term loans and advances (Unsecured considered good) Capital advances (Unsecured with Government authorities 8. Balance with Government authorities 92.51 Security deposits PSPCL Others 139.08 135.94 Others 139.08 135.94 Others 16.25 15.34 MAT credit entitlement 107.20 669.06 553.05	Fountain Tie Up (P) Ltd. of ₹ 10/- each fully paid-up		2 02		2.02
2. Market Value of Quoted Investments 22.04 43.82 3. Aggregate amount of Unquoted Investments 1.89 1.89 4. Aggregate provision made for diminution in value of Investments 203.60 314.90 5 Long term loans and advances (Unsecured considered good) Capital advances 307.33 301.05 Balance with Government authorities 92.51 92.51 Security deposits 139.08 135.94 Others 3.92 4.92 Loans and advances to employees 2.77 3.29 Prepaid expenses 16.25 15.34 MAT credit entitlement 107.20 669.06 553.05					
3. Aggregate amount of Unquoted Investments 1.89 1.89 4. Aggregate provision made for diminution in value of Investments 203.60 314.90 5 Long term loans and advances (Unsecured considered good) Capital advances 307.33 301.05 Balance with Government authorities 92.51 92.51 Security deposits PSPCL 139.08 135.94 Others 3.92 4.92 Loans and advances to employees 2.77 3.29 Prepaid expenses 16.25 15.34 MAT credit entitlement 107.20 669.06 553.05					
4. Aggregate provision made for diminution in value of Investments 203.60 314.90 5 Long term loans and advances (Unsecured considered good) Capital advances 307.33 301.05 Balance with Government authorities 92.51 92.51 Security deposits PSPCL 139.08 135.94 Others 3.92 4.92 Loans and advances to employees 2.77 3.29 Prepaid expenses 16.25 15.34 MAT credit entitlement 107.20 669.06 553.05					
Standard		s			
(Unsecured considered good) 307.33 301.05 Capital advances 307.33 301.05 Balance with Government authorities 92.51 92.51 Security deposits 3.92 135.94 Others 3.92 4.92 Loans and advances to employees 2.77 3.29 Prepaid expenses 16.25 15.34 MAT credit entitlement 107.20 669.06 553.05			200.00		014170
Capital advances 307.33 301.05 Balance with Government authorities 92.51 92.51 Security deposits 139.08 135.94 Others 3.92 4.92 Loans and advances to employees 2.77 3.29 Prepaid expenses 16.25 15.34 MAT credit entitlement 107.20 669.06 553.05	=				
Balance with Government authorities 92.51 92.51 Security deposits 139.08 135.94 Others 3.92 4.92 Loans and advances to employees 2.77 3.29 Prepaid expenses 16.25 15.34 MAT credit entitlement 107.20 669.06 553.05	• ,		307 33		301.05
Security deposits					
PSPCL Others 139.08 135.94 Others 3.92 4.92 Loans and advances to employees 2.77 3.29 Prepaid expenses 16.25 15.34 MAT credit entitlement 107.20 669.06 553.05					
Loans and advances to employees 2.77 3.29 Prepaid expenses 16.25 15.34 MAT credit entitlement 107.20 669.06 553.05	PSPCL				
Prepaid expenses MAT credit entitlement 16.25 15.34 107.20 669.06 553.05					
MAT credit entitlement 107.20 669.06 553.05					
669.06 553.05					15.34
	WAT GOUR CHURCHICH				
or De			669.06		553.05
	<i>m</i>				-

Shreyans Group

- SHREYANS INDUSTRIES LIMITED -

		1 March 2015 In Iac)	As at 31 March 20 (₹ In Iac)	
6 Other non-current assets (unsecured considered good	d)			
Bank balances (non current) (refer note 20) Interest accrued on fixed deposits	•	0.45 0.27		0.45 0.23
		0.72		0.68
7 Current Investments (At lower of cost and fair value)				
Investment in Debt Funds/ Mutual Funds/ Fixed Maturity Plans (Quoted)				
Nil units(previous year 100000) of ₹ 10/- each fully			10.00	
paid-up of SBI PSU Fund-Growth Scheme of SBI Mutual Fund Less: Provision for diminution in value of Investment		0.00	2.20	7.80
100000 units (previous year Nil) of ₹ 10/- each fully	10.00			
paid-up of SBI Banking Financial Services Fund-Growth Less: Provision for diminution in value of Investment	0.43	9.57		
142339.64 units(previous year 142339.64) of ₹ 10/- each fully paid-up of SBI Dynamic Bond Fund (Growth) *		20.00		20.00
1023032.713 units(previous year Nil) of ₹ 10/- each fully paid-up of DSP Black Rock Income Oppurtunities Fund *		212.00		
Nil units(previous year 596027.48) of ₹ 10/- each fully paid-up of Kotak Bond Scheme Plan A - Growth Fund *				200.00
Nil units(previous year 808889.807) of ₹ 10/- each fully paid-up of Kotak Income Oppurtunity Fund -Growth*				106.67
1035609.604 units(previous year 2653072.43) of ₹ 10/- each fully paid-up of ICICI Prudential Income- Regular Plan- Growth* Less: Provision for diminution in value of Investment	400.00	400.00	1,000.00 <u>8.19</u>	991.81
263404.687 units(previous year Nil) of ₹ 10/- each fully paid-up of DSP Black Rock Bond Fund -Regular Plan- Growth*		116.00		
Nil units(previous year 4058.421) of ₹ 1000/- each fully paid-up of Franklin Templeton India Short Term Income Retail Plan - Growth *				100.00
4196623.22 units(previous year 1068106.042) of ₹ 10/-each fully paid-up of Kotak Medium Term Fund *		436.87		106.81
2349438.159 units(previous year 813663.35) of ₹ 10/- each fully paid-up of ICICI Prudential Regular saving fund Growth *		311.57		105.00
520137.398 units(previous year 520137.398) of ₹ 10/- each fully paid-up of Birla Sun Life Short Term Opportunity Fund Growth *	ř	106.01		106.01
1204401.748 units(previous year Nil) of ₹ 10/- each fully paid-up of Reliance Regular Savings Fund*		212.00 ———————————————————————————————————		1744.10
Notes:				1/44.10
 Aggregate amount of current investments Market value of current investments Aggregate provision for diminution in value of current Investmer *Under Lien with Deustche Bank against OD Limit sanctioned b 		1824.45 1998.03 0.43		1754.49 1761.76 10.39



PARTICULARS		As at 31 March 2015 (₹ In Iac)		March 2014 n Iac)			
18 Inventories (At lower of cost or net realisable value)							
Raw materials {includes in transit ₹ 22.51 lacs (Previous Year ₹ 102.26 lacs)}		1071.81		1160.26			
Work-in-progress		390.05		293.23			
Finished Goods		354.98		112.58			
Stores and Spares { includes in transit ₹ 49.09 lacs (Previous Year ₹ 144.40 lacs)}		1292.48		1860.19			
		3109.32		3426.26			
9 Trade receivables Trade receivables outstanding for a period exceeding six months from the date they are due for payment	(
- Secured, Considered Good - Unsecured, Considered Good	186.62		250.22				
Doubtful Less: Allowances for doubtful trade receivables	32.99 32.99	186.62	32.99 32.99	250.22			
Other trade receivables							
- Secured, Considered Good - Unsecured, Considered Good	33.54 2622.36	2655.90	17.39 3893.58	3910.97			
		2842.52		4161.19			
0 Cash and bank balances							
Cash and cash equivalents							
a) Balances with banks							
- In current accounts	71.65		53.42				
 In Fixed Deposits Deposit with maturity of less than three months 	27.00 		9.01 38.50				
b) Held as margin money							
- Deposit with maturity of less than three months	69.14		41.48				
c) Cheques, drafts on hand d) Cash on hand	25.39 56.28		79,26	221.67			
d) Cash on hand	30.20		79.20	221.07			
Other Bank Balances							
A) Held as margin money Deposits with maturity more than three months but less than twelve months		289.41		269.17			
- Deposits with more than twelve months maturity		0.45		0.45			
		539.32		491.29			
Less: Amounts disclosed as other non current		0.45		0.45			
assets (refer note 16)		538.87		490,84			
21 Short term loans and advances				.,,,,,			
(Unsecured, considered good, unless otherwise stated)							
Intercorporate deposits		146.00		146.00			
Balance with Government authorities		244.94		317.88			
Advances to suppliers		99.67		305.32			
Loans and advances to employees		35.30		33.41			
Prepaid expenses		67.42		67.49			
Security deposits		0.67		0.07			
Interest receivables		1/10		10.0-			
 interest accrued on deposit held as margin money / secu others 	ırıty	16.13		18.27			
- niners		60.76		48.43			

- SHREYANS INDUSTRIES LIMITED

PARTICULARS As a		As at 31 March 2015 (₹ In Iac)	As at 31 March 2014 (₹ In Iac)	
Other recoverables :				
- considered good	129.9	95	62.87	
- doubtful	0.0		1.15	
	130.8	30	64.02	
Less: Allowances for			1.15 62.87	
		800.84	999.74	
		For the year ended	For the year ended	
PARTICULARS		31 March 2015 (₹ In Iac)	31 March 2014 (₹ In Iac)	
Revenue from oper	rations			
Sale of products		38717.63	41719.43	
Other operating revenu	es:			
- Export incentives		10.07	27.78	
- Miscellaneous sales		211.33	180.31	
Revenue from operation	ns (gross)	38939.03	41927.52	
Less : Excise duty		2189.09	1766.89	
Revenue from operation	ns (net)	36749.94	40160.63	
Details of products s a) Manufactured go Paper		35464.02	38472,70	
Soda Ash		3253.61	3157.61	
	Total - sale of manufactured good	s 38717.63	41630.31	
b) Traded goods				
Paper			89.12	
	Total - sale of traded goods		89.12	
	Total - sale of products	38717.63	41719.43	
Other income				
Interest received :	FDC = 2 22 loop provious year = 2 65 loop	31.85	28,47	
	ΓDS ₹ 3.23 lacs, previous year ₹ 2.65 lacs) ΓDS ₹ 3.92 lacs, previous year ₹ 3.75 lacs)		28.47 58.31	
Net gain on sale of fixed		277.63	3.30	
Net Gain on foreign cur		23.44		
_	trade receivables and advances written ba		1.43	
Sundry Balances writter		37.92	18.67	
Provisions no longer red		18.68	10.28	
Other non-operating in	ncome			
Rent received Dividend income		0.32	0.32	
from Non current invest	ments	0.04	0.04	
Net gain on sale of curr			35.81	
	e of investment Written Back	121.69	33.61	
Miscellaneous	 	0.55	0.08	
		599.07	156.71	
		÷,,,,,,,	100.71	

PARTICULARS	For the year ended 31 March 2015 (₹ In Iac)		31 March 2015		For the year ende 31 March 2014 (₹ In Iac)	
4 Cost of material consumed						
Waste paper		184.81		97.85		
Wood Pulp		2473.48		2402.71		
Straws/Grasses		7500.70		7163.63		
Caustic Lye		5860.18		6478.65		
Chlorine Other dyes and chemicals		312.36 3105.18		296.14 3298.28		
Other dyes and chemicals						
		19436.71		19737.26		
5 Purchase of stock-in-trade						
Paper				86.89		
				86.89		
6 Changes in inventories of finished goo work-in-progress and stock in trade	ds,					
Inventories at the beginning of the year	002.02		165.61			
Work-in-progress Finished goods	293.23 112.57	405.80	78.63	244.24		
Inventories at the end of the year						
Work-in-progress	390.05		293.23			
Finished goods	354.98	745.03	112.57	405.80		
		(339.23)		(161.56)		
Details of inventory :	Qty (MT)	Amount	Qty (MT)	Amount		
Work-in-progress		2/7.50		07/ 0/		
Paper Soda Ash		367.50 22.55		276.24 16.99		
300a A311		390.05		293.23		
		390.05		293.23		
Finished goods	001	222.75	22.6	100.00		
Paper Soda Ash	821 207	333.75 21.23	236 36	108.90 3.67		
Joua Asii	207	354.98	30			
		354.98		112.57		
7 Employees benefit expenses						
Salaries and wages		3407.26		3128.58		
Contribution to provident and other funds		345.71		324.09		
Staff welfare expense		94.46		87.44		
		3847.43		3540.11		

- SHREYANS INDUSTRIES LIMITED -

PARTICULARS	For the year ended 31 March 2015 (₹ In Iac)	For the year ended 31 March 2014 (₹ In Iac)
28 Finance costs		
Interest expense		
On Borrowings	580.41	532.30
On Others	34.07	21.45
Other borrowing costs	84.11	78.06
	698.59	631.81
29 Other expenses		
Consumption of stores and spares	441.34	388.04
Power and fuel	7971.86	9071.48
Consumption of packing material	755.10	759.77
Repairs and maintenance to machinery	1076.26	1221.04
Rent	15.92	13.86
Repairs and maintenance to buildings	85.66	111.54
Insurance	44.97	46.58
CSR Activities	20.03	
Rates and taxes	58.74	53.32
Directors' Fee	1.67	2.52
Payment to Auditors		
Audit fee	2.50	2.50
Tax audit fee	0.75	0.75
Reimbursement of expenses	0.86	1.16
In other capacity	0.82	0.66
Bad Debts written off	14.14	17.43
Allowances for doubtful trade receivables and advances		25.32
Prior period items (Net)	32.65	7.74
Adjustment to carrying amount of Current Investments	0.43	8.03
Net Loss on Sale of Investments	32.91	
Net Loss on Foreign currency transactions		133.77
Miscellaneous expenses	1057.18	1492.63
	11613.79	13358.14

30 Contingent liabilities and provisions (to the extent not provided for)

I Contingent Liabilities (₹ In Iac)

	As at March 31, 2015	As at March 31, 2014	
Claims against Company not acknowledged as debt.	1032.49	1052.25	
Bank Guarantees and Letters of credit outstanding	1282.23	2166.20	

The Company has executed bonds for an aggregate amount of ₹ 137.20 lac (Previous year ₹ Nil) in favour of the President of India under Section 59 (2) and 67 of the Customs Act, 1962 and The Central Excise and Salt Act, 1944 for fulfillment of the obligation under the said Acts.

II Commitments

Estimated amount of contracts remaining to be executed on capital account and not provided for (net of advances) ₹1216.13 lacs (Previous year ₹806.72 lacs)

- 31 a) The company has contested the additional demands in respect of excise duty amounting to ₹ 1128.15 lacs (Previous years ₹ 1107.96 lacs). As against this, a sum of ₹ 92.51 lacs (Previous year ₹ 92.51 lacs) is deposited under protest and has been included under Note 15 'Long Term Loans and Advances'. The company has filed an appeal/petition with the appellate authorities and is advised that the demands are not in accordance with the law. Pending decision thereof, no provision has been made in books of account.
 - b) The company has contested the additional demand in respect of Income Tax amounting to ₹ 10.25 lacs (Previous year ₹ 6.53 lacs). Pending appeal with appellate authorities, no provision has been made in the books of account as the company is hopeful to get the desired relief in appeal. As against this, a sum of ₹ Nil (Previous year ₹ 2.00 lacs) is deposited under protest
- 32 The company is a single segment company engaged in manufacture of Writing and Printing Paper. Accordingly the disclosure requirement as contained in the Accounting Standard AS (17) on "Segment Reporting" prescribed by the Companies (Accounting Standards) Rules 2006 are not applicable.
- 33 The amount of ₹2189.09 lacs (Previous year ₹1766.89 lacs) being the excise duty deducted from the sales is relatable to the sales made during the year. Difference of increase / (decrease) of excise duty on inventory amounting to ₹18.74 lacs (Previous year ₹ (1.52) lacs) recognised in statement of profit and loss and shown under Miscellaneous expenses in Note No. 29 other expenses is relatable to difference between closing inventory and opening inventory.

34 Earning Per Share:	As at March 31, 2015	As at March 31, 2014	
Net profit attributable to equity share holders $(\mathbf{\xi}$ In lacs)	979.63	1264.08	
No. of weighted average equity shares outstanding during the period.	13824550	13824550	
The aggregate of the weighted average No. of equity shares and weighted average No. of dilutive potential equity shares.			
Normal value of equity shares	₹ 10/-	₹ 10/-	
Earning per share - Basic	₹ 7.09	₹ 9.14	
- Diluted	₹ 7.09	₹ 9.14	

35 In accordance with the Accounting Standard 28 on "Impairment of Assets" the company has assessed on the balance sheet date whether there are any indications (as listed in paragraph 8 to 10 of the Standard) with regard to the impairment of any of the assets. Based on such assessment, it has been ascertained that no potential loss is present and therefore formal estimate of recoverable amount has not been made. Accordingly no impairment loss has been provided in the books of account.



36

SHREYANS INDUSTRIES LIMITED

Prior Period items are as follows:-		(₹ In Iac)		
	Year ended	Year ended		
Prior period income	March 31, 2015	March 31, 2014		
Others	3.98			
Total	3.98			
Prior period expenses				
Cost of Material Consumed		4.07		
Other expenses	29.87	2.76		
Financial costs	6.11	0.07		
Employee Benefit expenses	0.65	0.85		
Total	36.63	7.74		
Prior period items (Net)	32.65	7.74		

37 The details of amounts outstanding to Micro, Small and Medium Enterprises under the Micro, Small and Medium Enterprises Development Act, 2006 (MSMED Act), based on the available information with the Company are as under:

		As at March 31, 2015	(₹ In Iac) As at March 31, 2014
(i)	Principal amount remaining unpaid to any supplier as at the end of accounting year		
(ii)	Interest due thereon remaining unpaid to any supplier as at the end of the accounting year		
(iii)	The amount of interest paid along with the amounts of the payment made to the supplier beyond the appointed day		
(iv)	The amount of interest due and payable for the year		
(v)	The amount of Interest accrued and remaining unpaid at the end of the accounting year		
(vi)	The amount of further interest due and payable even in the succeeding year, until such date when the interest dues as above are actually paid		

- 38 Depreciation for the year has been provided on Straight Line Method on the basis of useful lives specified in the Schedule-II of the Companies Act, 2013 as against the amount of depreciation calculated on the basis of rates of depreciation in respect of various assets contained in Schedule XIV to the Companies Act, 1956. In view of this change, carrying amounts of various tangible fixed assets as at 1st April, 2014 after retaining the residual value an amount of ₹ 114.81 lac has been recognized in the opening balance of retained earning net of deferred tax of ₹ 60.77 lac where the useful life of an asset is Nil. In other cases, the carrying amounts as at 1st April, 2014 have been depreciated over the revised remaining useful life of the asset as per Schedule II. The depreciation for the year is lower to the extent of ₹ 153.11 lac on account of this change and accordingly the profit for the year is higher by ₹153.11 lac
- 39 a) The Company uses forward contracts to hedge its risk associated with fluctuation in foreign currency relating to foreign currency assets and liabilities. The use of the aforesaid financial instruments is governed by the Company's overall strategy. The Company does not use forward contracts for speculative purposes. The details of the outstanding forward contracts as at March 31, 2015 are as under:

	As at Ma	arch 31, 2015	As at March 31, 2014		
PARTICULARS	No. of Contracts	Amount of Foreign Currency	No. of Contracts	Amount of Foreign Currency	
Forward Contract against imports/Bank Borrowing (USD)	1	104494	2	75000	



b) Detail of foreign currency exposure that has not been hedged by a derivative instrument or otherwise is given below.

	As at March 31, 2015		As at March 31, 20		As at Mar	ch 31, 2014
	USD	Euro	USD	Euro		
Against Creditors	479488		596777	22173		
Against Bank Borrowings	345251					

40 The company has leased facilities under non cancellable operating lease arrangements with a lease term of three years which are subject to renewal at mutual consent thereafter. The lease rent expenses recognised during the year amounts ₹ 15.86 lac (previous year ₹ 13.82 lac.)

The future minimum lease payment in respect of non cancellable operating lease as at 31st March, 2015 for each of the following periods,

		(₹ In Iac)
	As at March 31, 2015	As at March 31, 2014
Not Later than one year	14.91	14.91
Later than one year but not later than five years	71.59	66.97
Later than five years	54.57	74.10

41 Employee Benefits

The summarized position of post-employment benefits and long term employee benefits recognized in the statement of profit and loss and Balance Sheet in accordance with AS[15] is as under:-

(a) Changes in the present value of the obligations

(₹ In Iac)

		As at Mai	rch 31, 2015	As at Marc	ch 31, 2014
		GRATUITY (Funded)	LEAVE ENCASHMENT (Un-funded)	GRATUITY (Funded)	LEAVE ENCASHMENT (Un-funded)
	Present Value of obligation as at beginning of the year	1151.43	139.01	1024.56	111.19
	Interest Cost	86.78	8.65	89.56	7.54
	Current Service Cost	81.67	95.31	63.61	71.92
	Benefits Paid	(77.70)	(56.18)	(91.52)	(57.60)
	Actuarial loss/(gain) on obligations	159.60	2.47	65.22	(5.96)
	Present Value of obligation as at close of the year	1401.78	189.26	1151.43	139.01
(b)	Change in Fair value of Plan Assets				
	Fair Value of Plan Assets as at beginning of	585.14		338.00	
	the year				
	Expected return on Plan Assets	56.01		38.79	
	Employer's Contributions	188.34		298.56	
	Benefits Paid	(82.50)		(87.87)	
	Actuarial (Loss)/gain on obligations	(0.78)		(2.34)	
	Fair Value of Plan Assets as at close of the year	746.21		585.14	

Reconciliation of change in Fair Value of Plan Assets in respect of leave encashment has not been given as leave encashment is unfunded.



(₹ In Iac)

		GRATUITY (Funded)	LEAVE ENCASHMENT (Un-funded)	GRATUITY (Funded)	LEAVE ENCASHMENT (Un-funded)
(c)	Amount recognized in Balance Sheet	As at Mar	ch 31, 2015	As at Mar	ch 31, 2014
	Estimated Present value of obligations as at the end of the year	1401.78	189.26	1151.43	139.01
	Fair value of Plan Assets as at the end of the year	746.21		585.14	
	Unfunded Net Liability recognized in Balance Sheet	655.57	189.26	566.29	139.01
(d)	Expenses Recognized in Statement of Profit and	loss			
` ,	Current Service Cost	81.67	95.31	63.61	71.92
	Interest Cost	86.78	8.65	89.56	7.54
	Expected return on Plan Assets	(56.01)		(38.79)	
	Net Actuarial (Gain)/Loss recognized in the year	160.38	2.47	67.56	5.96
	Total expenses recognized in statement of profit and loss	272.82	106.43	181.94	85.42

(e) Principal actuarial assumption at the balance sheet date (expressed as weighted average)

Discount Rate	7.80%	7.80%	9.15%	9.15%
Expected rate of return on Plan Assets	8.75%	N.A.	8.75%	N.A.
Expected Rate of Salary increase	7.00%	7.00%	6.00%	6.00%
Method used	Projected unit credit	Projected unit credit	Projected unit credit	Projected unit credit

- (f) The estimates of future salary increases, considered in actuarial valuation, take account of inflation, seniority, promotion and other relevant factors, such as supply and demand in employment market.
- (g) The financial assumptions considered for the calculations are as under:-

Discount Rate: The discount rate has been chosen by reference to market yield on government bonds as on date of valuation.

Expected Rate of Return: In case of gratuity, the actual return has been taken.

Salary Increase: On the basis of past data provided by the company.

(h) Short term employee's benefits:

			(₹ In Iac)
		Year ended March 31, 2015	Year ended March 31, 2014
(i)	Short term leave encashment liability	81.42	83.40
(ii)	Contribution to Provident Fund	235.18	220.50

(i) The plan assets are maintained with Life Insurance Corporation of India (LIC). The detail of investments maintained by LIC have not been furnished to the Company. The same have therefore not been disclosed.



42 The related party disclosure as per Accounting Standard – 18 prescribed by the Companies(Accounting Standards) Rules 2006.

a) KEY MANAGEMENT PERSONNEL AND RELATIVES OF KEY MANAGEMENT PERSONNEL

Key Management Personnel : Sh Rajneesh Oswal, Sh. Vishal Oswal, Sh Anil Kumar, Sh Kunal Oswal

Sh R.K Mahajan (C.F.O)

Sh Videshwar Sharma (Company Secretary)

Relatives of Key Management

Personnel : Mrs. N.K. Oswal, Mrs. Priti Oswal, Mrs. Shikha Oswal

Mrs. Neera, Ms Namita, Ms Swati

b) ASSOCIATE Adinath Textiles Limited (Upto 10.07.2014)

c) ENTERPRISES OVER WHICH KEY MANAGEMENT PERSONNEL AND RELATIVE OF SUCH PERSONNEL ARE ABLETO EXERCISE SIGNIFICANT INFLUENCE OR CONTROL

Achin Investment & Mercantile Company

Shreyans Financial and Capital Services Limited

Punctual Dealers (P) Ltd.

Ojasvi Investment & Mercantile Company

Lime Lite Consultants Private Limited

Levina Investment & Mercantile Company

Jagvallabh Parasnath Capital Investments Pvt LtdNoble Share Trading Pvt LtdVirat Investment & Mercantile CompanySulzer Investment Pvt Ltd

Oasis Share Trading Pvt Ltd Shri Darshan Kumar Oswal Public Charitable Trust Adeep Investment Company

d) The following transactions were carried out with the related parties in the ordinary course of business.

(₹ In lac)

Nature of transactions During the year	Asso	ociate	Key Management Personnel (KMP)		Management		Relatives of Key Management Personnel (KMP)		Enterprises over which KMP and Relative of such KMP are able to excercise significant influence or control	
	Current Year	Previous Year	Current Year	Previous Year	Current Year	Previous Year	Current Year	Previous Year		
Remuneration			376.14	330.50	20.45	20.39				
Interest Paid			2.66	2.41	9.59	8.68				
Debts Due										
Fixed deposits taken (including Opening Balance)			52.39	53.00	102.68	94.22				
Fixed deposit repaid				3.00						
Closing balance of fixed deposit			52.39	50.00	102.68	94.22				
Loans taken			316.42				56.50	56.50		
(Including Opening Balance) Loans repaid							56.50			
Closing balance of Loans			316.42					56.50		

⁽i) The Company has contributed ₹ 4.50 lac towards CSR activities to Shri Darshan Kumar Oswal Public Charitable Trust in which Directors and Relatives of Directors are Managing Trustees.

⁽ii) The related party relationship is as identified by the Company and relied upon by the auditors.

SHREYANS INDUSTRIES LIMITED

Current year

Draviaua vaar

43 Corporate Social Responsibility

In accordance with the provisions of Section 135 of the Companies Act 2013, the Company has contributed a sum of ₹ 20.03 Lacs towards approved CSR activities. The said amount stands debited under the head "CSR Activities" under the head "Other Expenses"

- 44 The figures in brackets represent deductions.
- The information required by the paragraph 5 of general instructions for preparation of the Statement of Profit and Loss as per Schedule III of the Companies Act, 2013:

		Current year		Previous year
(A) C. I. F. VALUE OF IMPORTS		(₹ In Iac)		(₹ In lac)
Raw Material		2392.27		2480.02
Components Stores & Spare Parts		64.84		48.64
Capital Goods		508.93		218.14
(B) EXPENDITURE IN FOREIGN CURRE	ENCY			
Travelling		57.78		82.03
Interest		3.06		6.98
Others		8.25		44.45
(C) F. O. B. VALUE OF EXPORT		305.49		596.41
(D) VALUE OF RAW MATERIAL COMPO	NENTS AND SPARE	PARTS CONSUM	ED	
	Amount	%age	Amount	%age
	₹ In lac		₹ In lac	_
Raw Material:				
Imported	2644.16	13.60	2584.84	13.10
Indigenous	16792.55	86.40	17151.42	86.90
	19436.71	100.00	19737.26	100.00
Spare Parts & Components :				
Imported	67.30	5.61	50.03	
Indigenous	1132.64	94.39	1173.59	95.91
	1199.94	100.00	1223.62	100.00

46 Previous year's figures have been regrouped/restated wherever necessary to confirm to its classification of the current year.

As per our report of even date attached For S.C. VASUDEVA & CO., Chartered Accountants (Regn. No. 000235N)

For and on behalf of the Board of Directors of Shreyan's Industries Limited

(SANJIV MOHAN) (R.K. MAHAJAN) (VIDESHWAR SHARMA)
Partner C F O Company Secretary M.No. 86066 (C F O Company Secretary Director & CEO Managing Director Managing Director

PLACE: Ludhiana DATE: MAY 20, 2015



SHREYANS INDUSTRIES LIMITED

Regd. Office: Village Bholapur, P.O. Sahabana, Chandigarh Road, Ludhiana 141 123

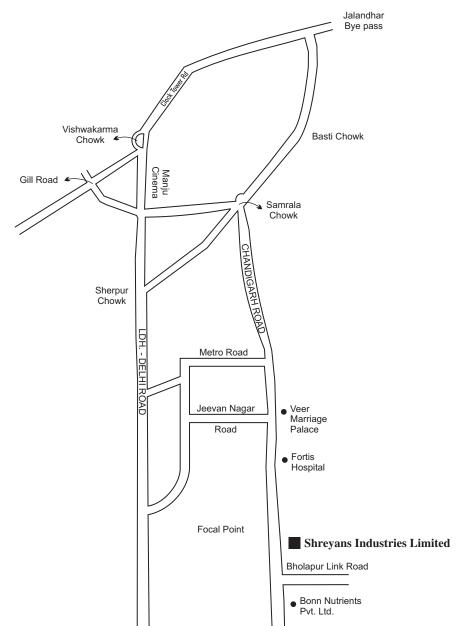
Tel. No. 0161-2685271-72, Fax - 0161-2685270, CIN- L17115PB1979PLC003994

Website: www.shreyansgroup.com, Email: atl@shreyansgroup.com

Fo	orm No. MGT-11				
[Pursuant to section 105(6) of the Companies Act, 2013 and	Proxy form rule 19/3) of the Companies (Management and Ad	Iministration) Rules 20141			
Name of the member(s):	rule 15(0) of the companies (Management and Ac	miniotration) (vales, 2014)			
Registered address:					
E-mail Id:					
Folio No/ Client Id: DP ID:					
. ,	Shares of Shreyans Industries Limited, hereby appoint:				
1. Name :					
2. Address :					
3. E-mail Id :					
4. Signature :	, or failing him				
1. Name :					
2. Address :	ISS :				
3. E-mail ld :					
4. Signature :					
as my/our proxy to attend and vote (on a poll) for me/us and					
held on Wednesday, the 12 th day of August, 2015 At 11.00 a. Chandigarh Road, Ludhiana 141 123 and at any adjournmen	nt thereof in respect of such resolutions as are indic	cated below:			
Resolution No:					
1	4				
2	5				
3	6				
Signed this day of 2015					
Signature of shareholder	Signature of Proxy holder(s)	Affix Revenue Stamp here			
Note: This form of proxy in order to be effective shou Company, not less than 48 hours before the commencen	nent of the Meeting.	0			
NB					
SHREYANS INDUSTRIES LIMITED ATTENDANCE SLIP					
I here by record my presence at the 35th ANNUAL GENERA	AL MEETING of the Company being held on Wed	dnesday, the 12th August,			
2015 at 11.00 a.m. at the Registered Office of the Company					
Full Name of the Shareholder					
(IN BLOCK LETTERS)		Signature			
Folio No	Client ID.				
Full Name of Proxy(IN BLOCK LETTERS)	D. P. ID.				
	ed must be deposited at the Register rs before the time for holding the meet				

Route map to the venue of the AGM

Venue : **Shreyans Industries Ltd.**Village Bholapur, P.O. Sahabana, Chandigarh Road, Ludhiana



Printed by: UNIQUE PRESS, AHMEDGARH, 01675/240232/240703

If undelivered, please return to:

SHREYANS INDUSTRIES LIMITED

Village Bholapur, P.O. Sahabana, Chandigarh Road, Ludhiana - 141 123.

CIN: L17115PB1979PLC003994

Tel.: +91-161-2685271,2685272,6574125 Fax: +91-161-2685270 Email: atl@shreyansgroup.com Website: www.shreyansgroup.com